#### **Supplemental Listing Document**

If you are in any doubt as to any aspect of this document, you should consult your stockbroker or other registered dealer in securities, bank manager, solicitor, accountant or other professional adviser.

Application has been made to the Singapore Exchange Securities Trading Limited (the "SGX-ST") for permission to deal in and for quotation of the Certificates (as defined below). The SGX-ST takes no responsibility for the contents of this document, makes no representation as to its accuracy or completeness and expressly disclaims any liability whatsoever for any loss howsoever arising from or in reliance upon the whole or any part of the contents of this document. Admission to the Official List of the SGX-ST is not to be taken as an indication of the merits of SG Issuer, Société Générale, the Certificates, or the Company (as defined below).

8,400,000 European Style Cash Settled Long Certificates relating to
the ordinary shares of Tencent Holdings Limited
with a Daily Leverage of 5x

issued by SG Issuer

(Incorporated in Luxembourg with limited liability)
unconditionally and irrevocably guaranteed by
Société Générale

Issue Price: S\$1.20 per Certificate

This document is published for the purpose of obtaining a listing of all the above certificates (the "Certificates") to be issued by SG Issuer (the "Issuer") unconditionally and irrevocably guaranteed by Société Générale (the "Guarantor"), and is supplemental to and should be read in conjunction with a base listing document dated 16 June 2023 including such further base listing documents as may be issued from time to time (the "Base Listing Document") for the purpose of giving information with regard to the Issuer, the Guarantor and the Certificates. Information relating to the Company (as defined below) is contained in this document.

This document does not constitute or form part of any offer, or invitation, to subscribe for or to sell, or solicitation of any offer to subscribe for or to purchase, Certificates or other securities of the Issuer, nor is it calculated to invite, nor does it permit the making of, offers by the public to subscribe for or purchase for cash or other consideration the Certificates or other securities of the Issuer.

Restrictions have been imposed on offers and sales of the Certificates and on distributions of documents relating thereto in Singapore, Hong Kong, the European Economic Area, the United Kingdom and the United States (see "Placing and Sale" contained herein).

The Certificates are complex products. You should exercise caution in relation to them. Investors are warned that the price of the Certificates may fall in value as rapidly as it may rise and holders may sustain a total loss of their investment. The price of the Certificates also depends on the

supply and demand for the Certificates in the market and the price at which the Certificates is trading at any time may differ from the underlying valuation of the Certificates because of market inefficiencies. It is not possible to predict the secondary market for the Certificates. Although the Issuer, the Guarantor and/or any of their affiliates may from time to time purchase the Certificates or sell additional Certificates on the market, the Issuer, the Guarantor and/or any of their affiliates are not obliged to do so. Investors should also note that there are leveraged risks because the Certificates integrate a leverage mechanism and the Certificates will amplify the movements in the increase, and in the decrease, of the value of the Underlying Stock (as defined below) and if the investment results in a loss, any such loss will be increased by the leverage factor of the Certificates. As such, investors could lose more than they would if they had invested directly in the Underlying Stock.

The Certificates are classified as capital markets products other than prescribed capital markets products<sup>1</sup> and Specified Investment Products (SIPs)<sup>2</sup>, and may only be sold to retail investors with enhanced safeguards, including an assessment of such investors' investment knowledge or experience.

The Certificates constitute general unsecured obligations of the Issuer (in the case of any substitution of the Issuer in accordance with the Conditions of the Certificates, the Substituted Obligor as defined in the Conditions of the Certificates) and of no other person, and the guarantee dated 16 June 2023 (the "Guarantee") and entered into by the Guarantor constitutes direct unconditional unsecured senior preferred obligations of the Guarantor and of no other person, and if you purchase the Certificates, you are relying upon the creditworthiness of the Issuer and the Guarantor and have no rights under the Certificates against any other person.

Application has been made to the SGX-ST for permission to deal in and for quotation of the Certificates and the SGX-ST has agreed in principle to grant permission to deal in and for quotation of the Certificates. It is expected that dealings in the Certificates will commence on or about 18 July 2023.

As of the date hereof, the Guarantor's long term credit rating by S&P Global Ratings is A, and by Moody's Investors Service, Inc. is A1.

The Issuer is regulated by the Luxembourg Commission de Surveillance du Secteur Financier on a consolidated basis and the Guarantor is regulated by, *inter alia*, the Autorité des Marchés Financiers, the Autorité de Contrôle Prudentiel et de Résolution and the European Central Bank.

17 July 2023

<sup>&</sup>lt;sup>1</sup> As defined in the Securities and Futures (Capital Markets Products) Regulations 2018.

<sup>&</sup>lt;sup>2</sup> As defined in the MAS Notice SFA 04-N12: Notice on the Sale of Investment Products and MAS Notice FAA-N16: Notice on Recommendations on Investment Products.

Subject as set out below, the Issuer and the Guarantor accept full responsibility for the accuracy of the information contained in this document and the Base Listing Document in relation to themselves and the Certificates. To the best of the knowledge and belief of the Issuer and the Guarantor (each of which has taken all reasonable care to ensure that such is the case), the information contained in this document and the Base Listing Document for which they accept responsibility (subject as set out below in respect of the information contained herein with regard to the Company) is in accordance with the facts and does not omit anything likely to affect the import of such information. The information with regard to the Company as set out herein is extracted from publicly available information. The Issuer and the Guarantor accept responsibility only for the accurate reproduction of such information. No further or other responsibility or liability in respect of such information is accepted by the Issuer and the Guarantor.

No person has been authorised to give any information or to make any representation other than those contained in this document in connection with the offering of the Certificates, and, if given or made, such information or representations must not be relied upon as having been authorised by the Issuer or the Guarantor. Neither the delivery of this document nor any sale made hereunder shall under any circumstances create any implication that there has been no change in the affairs of the Issuer, the Guarantor or their respective subsidiaries and associates since the date hereof.

This document does not constitute an offer or invitation by or on behalf of the Issuer or the Guarantor to purchase or subscribe for any of the Certificates. The distribution of this document and the offering of the Certificates may, in certain jurisdictions, be restricted by law. The Issuer and the Guarantor require persons into whose possession this document comes to inform themselves of and observe all such restrictions. In particular, the Certificates and the Guarantee have not been and will not be registered under the United States Securities Act of 1933, as amended or any state securities law, and trading in the Certificates has not been approved by the United States Commodity Futures Trading Commission (the "CFTC") under the United States Commodity Exchange Act of 1936, as amended and the Issuer has not been and will not be registered as an investment company under the United States Investment Company Act of 1940, as amended, and the rules and regulations thereunder. None of the Securities and Exchange Commission, any state securities commission or regulatory authority or any other United States, French or other regulatory authority has approved or disapproved of the Certificates or the Guarantee or passed upon the accuracy or adequacy of this document. Accordingly, Certificates, or interests therein, may not at any time be offered, sold, resold, traded, pledged, exercised, redeemed, transferred or delivered, directly or indirectly, in the United States or to, or for the account or benefit of, U.S. persons, nor may any U.S. person at any time trade, own, hold or maintain a position in the Certificates or any interests therein. In addition, in the absence of relief from the CFTC, offers, sales, re-sales, trades, pledges, exercises, redemptions, transfers or deliveries of Certificates, or interests therein, directly or indirectly, in the United States or to, or for the account or benefit of, U.S. persons, may constitute a violation of United States law governing commodities trading and commodity pools. Consequently, any offer, sale, resale, trade, pledge, exercise, redemption, transfer or delivery made, directly or indirectly, within the United States or to, or for the account or benefit of, a U.S. person will not be recognised. A further description of certain restrictions on offering and sale of the Certificates and distribution of this document is given in the section headed "Placing and Sale" contained herein.

The SGX-ST has made no assessment of, nor taken any responsibility for, the financial soundness of the Issuer or the Guarantor or the merits of investing in the Certificates, nor have they verified the accuracy or the truthfulness of statements made or opinions expressed in this document.

The Issuer, the Guarantor and/or any of their affiliates may repurchase Certificates at any time on or after the date of issue and any Certificates so repurchased may be offered from time to time in one or more transactions in the over-the-counter market or otherwise at prevailing market prices or in

negotiated transactions, at the discretion of the Issuer, the Guarantor and/or any of their affiliates. Investors should not therefore make any assumption as to the number of Certificates in issue at any time.

References in this document to the "Conditions" shall mean references to the Terms and Conditions of the European Style Cash Settled Long/Short Certificates on Single Equities contained in the Base Listing Document. Terms not defined herein shall have the meanings ascribed thereto in the Conditions.

# **Table of Contents**

	Page
Risk Factors	6
Terms and Conditions of the Certificates	16
Terms and Conditions of the European Style Cash Settled Long/Short Certificates on Single Equities	27
Summary of the Issue	42
Information relating to the European Style Cash Settled Long Certificates on Single Equities	44
Information relating to the Company	60
Information relating to the Designated Market Maker	61
Supplemental General Information	63
Placing and Sale	65
Appendix	

#### **RISK FACTORS**

The following are risk factors relating to the Certificates:

- (a) investment in Certificates involves substantial risks including market risk, liquidity risk, and the risk that the Issuer and/or the Guarantor will be unable to satisfy its/their obligations under the Certificates. Investors should ensure that they understand the nature of all these risks before making a decision to invest in the Certificates. You should consider carefully whether Certificates are suitable for you in light of your experience, objectives, financial position and other relevant circumstances. Certificates are not suitable for inexperienced investors;
- (b) the Certificates constitute general unsecured obligations of the Issuer (in the case of any substitution of the Issuer in accordance with the Conditions of the Certificates, the Substituted Obligor as defined in the Conditions of the Certificates) and of no other person, and the Guarantee constitutes direct unconditional unsecured senior preferred obligations of the Guarantor and of no other person. In particular, it should be noted that the Issuer issues a large number of financial instruments, including Certificates, on a global basis and, at any given time, the financial instruments outstanding may be substantial. If you purchase the Certificates, you are relying upon the creditworthiness of the Issuer and the Guarantor and have no rights under the Certificates against any other person;
- (c) since the Certificates relate to the price of the Underlying Stock, certain events relating to the Underlying Stock may cause adverse movements in the value and the price of the Underlying Stock, as a result of which, the Certificate Holders (as defined in the Conditions of the Certificates) may, in extreme circumstances, sustain a significant loss of their investment if the price of the Underlying Stock has fallen sharply;
- (d) due to their nature, the Certificates can be volatile instruments and may be subject to considerable fluctuations in value. The price of the Certificates may fall in value as rapidly as it may rise due to, including but not limited to, variations in the frequency and magnitude of the changes in the price of the Underlying Stock, the time remaining to expiry, the currency exchange rates and the creditworthiness of the Issuer and the Guarantor;
- (e) if, whilst any of the Certificates remain unexercised, trading in the Underlying Stock is suspended or halted on the relevant stock exchange, trading in the Certificates may be suspended for a similar period;
- (f) as indicated in the Conditions of the Certificates and herein, a Certificate Holder must tender a specified number of Certificates at any one time in order to exercise. Thus, Certificate Holders with fewer than the specified minimum number of Certificates in a particular series will either have to sell their Certificates or purchase additional Certificates, incurring transactions costs in each case, in order to realise their investment;
- (g) investors should note that in the event of there being a Market Disruption Event (as defined in the Conditions) determination or payment of the Cash Settlement Amount (as defined in the Conditions) may be delayed, all as more fully described in the Conditions;
- (h) certain events relating to the Underlying Stock require or, as the case may be, permit the Issuer to make certain adjustments or amendments to the Conditions. Investors may refer to the Conditions 4 and 6 on pages 32 to 37 and the examples and illustrations of adjustments set out in the "Information relating to the European Style Cash Settled Long Certificates on Single Equities" section of this document for more information;

- (i) the Certificates are only exercisable on the Expiry Date and may not be exercised by Certificate Holders prior to such Expiry Date. Accordingly, if on the Expiry Date the Cash Settlement Amount is zero, a Certificate Holder will lose the value of his investment;
- (j) the total return on an investment in any Certificate may be affected by the Hedging Fee Factor (as defined below), Management Fee (as defined below) and Gap Premium (as defined below);
- (k) investors holding their position overnight should note that they would be required to bear the annualised cost which consists of the Management Fee and Gap Premium, which are calculated daily and applied to the value of the Certificates, as well as certain costs embedded within the Leverage Strategy (as described below) including the Funding Cost (as defined below) and Rebalancing Cost (as defined below);
- (I) investors should note that there may be an exchange rate risk relating to the Certificates where the Cash Settlement Amount is converted from a foreign currency into Singapore dollars.
  - Exchange rates between currencies are determined by forces of supply and demand in the foreign exchange markets. These forces are, in turn, affected by factors such as international balances of payments and other economic and financial conditions, government intervention in currency markets and currency trading speculation. Fluctuations in foreign exchange rates, foreign political and economic developments, and the imposition of exchange controls or other foreign governmental laws or restrictions applicable to such investments may affect the foreign currency market price and the exchange rate-adjusted equivalent price of the Certificates. Fluctuations in the exchange rate of any one currency may be offset by fluctuations in the exchange rate of other relevant currencies;
- (m) investors should note that there are leveraged risks because the Certificates integrate a leverage mechanism and the Certificates will amplify the movements in the increase, and in the decrease, of the value of the Underlying Stock and if the investment results in a loss, any such loss will be increased by the leverage factor of the Certificates. As such, investors could lose more than they would if they had invested directly in the Underlying Stock;
- (n) when held for longer than a day, the performance of the Certificates could be more or less than the leverage factor that is embedded within the Certificates. The performance of the Certificates each day is locked in, and any subsequent returns are based on what was achieved the previous day. This process, referred to as compounding, may lead to a performance difference from 5 times the performance of the Underlying Stock over a period longer than one day. This difference may be amplified in a volatile market with a sideway trend, where market movements are not clear in direction, whereby investors may sustain substantial losses;
- (o) the Air Bag Mechanism (as defined below) is triggered only when the Underlying Stock is calculated or traded, which may not be during the trading hours of the Relevant Stock Exchange for the Certificates (as defined below);
- (p) investors should note that the Air Bag Mechanism reduces the impact on the Leverage Strategy if the Underlying Stock falls further, but will also maintain a reduced exposure to the Underlying Stock in the event the Underlying Stock starts to rise after the Air Bag Mechanism is triggered, thereby reducing its ability to recoup losses:
- (q) there is no assurance that the Air Bag Mechanism will prevent investors from losing the entire value of their investment, in the event of (i) an overnight fall in the Underlying Stock, where there is a 20% or greater gap between the previous day closing price and the opening price of the Underlying Stock the following day, as the Air Bag Mechanism will only be triggered when market opens (including the pre-opening session) the following day or (ii) a sharp intraday fall

in the price of the Underlying Stock of 20% or greater within the 15 minutes Observation Period compared to the reference price, being: (1) if air bag has not been previously triggered on the same day, the previous closing price of the Underlying Stock, or (2) if one or more air bag have been previously triggered on the same day, the latest New Observed Price. Investors may refer to pages 53 to 54 of this document for more information;

- (r) In the case of extreme market conditions or where the Air Bag Mechanisms are triggered simultaneously, trading in the Certificates may be suspended for an extended period, which may be up to an additional 15 minutes, to facilitate the intra-day adjustment under the Air Bag Mechanism;
- (s) certain events may, pursuant to the terms and conditions of the Certificates, trigger (i) the implementation of methods of adjustment or (ii) the early termination of the Certificates. The Issuer will give the investors reasonable notice of any early termination. If the Issuer terminates the Certificates early, then the Issuer will, if and to the extent permitted by applicable law, pay an amount to each Certificate Holder in respect of each Certificate held by such holder equal to the fair market value of the Certificate less the cost to the Issuer of unwinding any underlying related hedging arrangements, all as determined by the Issuer in its sole and absolute discretion. The performance of this commitment shall depend on (i) general market conditions and (ii) the liquidity conditions of the underlying instrument(s) and, as the case may be, of any other hedging transactions. Investors should note that the amount repaid by the Issuer may be less than the amount initially invested. Investors may refer to the Condition 13 on pages 38 to 40 of this document for more information;
- (t) there is no assurance that an active trading market for the Certificates will sustain throughout the life of the Certificates, or if it does sustain, it may be due to market making on the part of the Designated Market Maker. The Issuer acting through its Designated Market Maker may be the only market participant buying and selling the Certificates. Therefore, the secondary market for the Certificates may be limited and you may not be able to realise the value of the Certificates. Do note that the bid-ask spread increases with illiquidity;
- (u) in the ordinary course of their business, including without limitation, in connection with the Issuer or its appointed designated market maker's market making activities, the Issuer, the Guarantor and any of their respective subsidiaries and affiliates may effect transactions for their own account or for the account of their customers and hold long or short positions in the Underlying Stock. In addition, in connection with the offering of any Certificates, the Issuer, the Guarantor and any of their respective subsidiaries and affiliates may enter into one or more hedging transactions with respect to the Underlying Stock. In connection with such hedging or market-making activities or with respect to proprietary or other trading activities by the Issuer, the Guarantor and any of their respective subsidiaries and affiliates, the Issuer, the Guarantor and any of their respective subsidiaries and affiliates may enter into transactions in the Underlying Stock which may affect the market price, liquidity or value of the Certificates and which may affect the interests of Certificate Holders;
- (v) various potential and actual conflicts of interest may arise from the overall activities of the Issuer, the Guarantor and/or any of their subsidiaries and affiliates.

The Issuer, the Guarantor and any of their subsidiaries and affiliates are diversified financial institutions with relationships in countries around the world. These entities engage in a wide range of commercial and investment banking, brokerage, funds management, hedging transactions and investment and other activities for their own account or the account of others. In addition, the Issuer, the Guarantor and any of their subsidiaries and affiliates, in connection with their other business activities, may possess or acquire material information about the

Underlying Stock. Such activities and information may involve or otherwise affect issuers of the Underlying Stock in a manner that may cause consequences adverse to the Certificate Holders or otherwise create conflicts of interests in connection with the issue of Certificates by the Issuer. Such actions and conflicts may include, without limitation, the exercise of voting power, the purchase and sale of securities, financial advisory relationships and exercise of creditor rights. The Issuer, the Guarantor and any of their subsidiaries and affiliates have no obligation to disclose such information about the Underlying Stock or such activities. The Issuer, the Guarantor and any of their subsidiaries and affiliates and their officers and directors may engage in any such activities without regard to the issue of Certificates by the Issuer or the effect that such activities may directly or indirectly have on any Certificate;

(w) legal considerations which may restrict the possibility of certain investments:

Some investors' investment activities are subject to specific laws and regulations or laws and regulations currently being considered by various authorities. All potential investors must consult their own legal advisers to check whether and to what extent (i) they can legally purchase the Certificates (ii) the Certificates can be used as collateral security for various forms of borrowing (iii) if other restrictions apply to the purchase of Certificates or their use as collateral security. Financial institutions must consult their legal advisers or regulators to determine the appropriate treatment of the Certificates under any applicable risk-based capital or similar rules;

- (x) the credit rating of the Guarantor is an assessment of its ability to pay obligations, including those on the Certificates. Consequently, actual or anticipated declines in the credit rating of the Guarantor may affect the market value of the Certificates;
- (y) the Certificates are linked to the Underlying Stock and subject to the risk that the price of the Underlying Stock may decline. The following is a list of some of the significant risks associated with the Underlying Stock:
  - Historical performance of the Underlying Stock does not give an indication of future performance of the Underlying Stock. It is impossible to predict whether the price of the Underlying Stock will fall or rise over the term of the Certificates; and
  - The price of the Underlying Stock may be affected by the economic, financial and political events in one or more jurisdictions, including the stock exchange(s) or quotation system(s) on which the Underlying Stock may be traded;
- (z) the value of the Certificates depends on the Leverage Strategy performance built in the Certificate. The Calculation Agent will make the Leverage Strategy last closing level and a calculation tool available to the investors on a website:
- (aa) two or more risk factors may simultaneously have an effect on the value of a Certificate such that the effect of any individual risk factor may not be predicted. No assurance can be given as to the effect any combination of risk factors may have on the value of a Certificate;
- (bb) as the Certificates are represented by a global warrant certificate which will be deposited with The Central Depository (Pte) Limited ("CDP"):
  - (i) investors should note that no definitive certificate will be issued in relation to the Certificates;
  - (ii) there will be no register of Certificate Holders and each person who is for the time being shown in the records maintained by CDP as entitled to a particular number of Certificates by way of interest (to the extent of such number) in the global warrant

certificate in respect of those Certificates represented thereby shall be treated as the holder of such number of Certificates;

- (iii) investors will need to rely on any statements received from their brokers/custodians as evidence of their interest in the Certificates; and
- (iv) notices to such Certificate Holders will be published on the web-site of the SGX-ST.
   Investors will need to check the web-site of the SGX-ST regularly and/or rely on their brokers/custodians to obtain such notices;
- (cc) the reform of HIBOR may adversely affect the value of the Certificates

The Hong Kong Inter-bank Offered Rate ("**HIBOR**") benchmark is referenced in the Leverage Strategy.

It is not possible to predict with certainty whether, and to what extent, HIBOR will continue to be supported going forwards. This may cause HIBOR to perform differently than they have done in the past, and may have other consequences which cannot be predicted. Such factors may have (without limitation) the following effects: (i) discouraging market participants from continuing to administer or contribute to a benchmark; (ii) triggering changes in the rules or methodologies used in the benchmark and/or (iii) leading to the disappearance of the benchmark. Any of the above changes or any other consequential changes as a result of international or national reforms or other initiatives or investigations, could have a material adverse effect on the value of and return on the Certificates.

In addition, the occurrence of a modification or cessation of HIBOR may cause adjustment of the Certificates which may include selecting one or more successor benchmarks and making related adjustments to the Certificates, including if applicable to reflect increased costs.

The Calculation Agent may make adjustments as it may determine appropriate if any of the following circumstances occurs or may occur: (1) HIBOR is materially changed or cancelled or (2)(i) the relevant authorisation, registration, recognition, endorsement, equivalence decision or approval in respect of the benchmark or the administrator or sponsor of the benchmark is not obtained, (ii) an application for authorisation, registration, recognition, endorsement, equivalence decision, approval or inclusion in any official register is rejected or (iii) any authorisation, registration, recognition, endorsement, equivalence decision or approval is suspended or inclusion in any official register is withdrawn.

Investors should consult their own independent advisers and make their own assessment about the potential risks imposed by any of the international or national reforms in making any investment decision with respect to any Certificate;

(dd) the US Foreign Account Tax Compliance Act ("FATCA") withholding risk:

FATCA generally imposes a 30 per cent. withholding tax on certain U.S.-source payments to certain non-US persons that do provide certification of their compliance with IRS rules to disclose the identity of their US owners and account holders (if any) or establish a basis for exemption for such disclosure. The Issuer or an investor's broker or custodian may be subject to FATCA and, as a result, may be required to obtain certification from investors that they have complied with FATCA disclosure requirements or have established a basis for exemption from FATCA. If an investor does not provide the Issuer or the relevant broker or custodian with such certification, the Issuer and the Guarantor or other withholding agent could be required to withhold U.S. tax on U.S.-source income (if any) paid pursuant to the Certificates. In certain cases, the Issuer or the relevant broker or custodian could be required to close an account of an investor who does not comply with the FATCA certification procedures.

FATCA IS PARTICULARLY COMPLEX. EACH INVESTOR SHOULD CONSULT ITS OWN TAX ADVISER TO OBTAIN A MORE DETAILED EXPLANATION OF FATCA AND TO DETERMINE HOW THIS LEGISLATION MIGHT AFFECT EACH INVESTOR IN ITS PARTICULAR CIRCUMSTANCES;

## (ee) U.S. withholding tax

The Issuer has determined that this Certificate is not linked to U.S. Underlying Equities within the meaning of applicable regulations under Section 871(m) of the United States Internal Revenue Code, as discussed in the accompanying Base Listing Document under "TAXATION—TAXATION IN THE UNITED STATES OF AMERICA—Section 871(m) of the U.S. Internal Revenue Code of 1986." Accordingly, the Issuer expects that Section 871(m) will not apply to the Certificates. Such determination is not binding on the IRS, and the IRS may disagree with this determination. Section 871(m) is complex and its application may depend on a Certificate Holder's particular circumstances. Certificate Holders should consult with their own tax advisers regarding the potential application of Section 871(m) to the Certificates; and

## (ff) risk factors relating to the BRRD

French and Luxembourg law and European legislation regarding the resolution of financial institutions may require the write-down or conversion to equity of the Certificates or other resolution measures if the Issuer or the Guarantor is deemed to meet the conditions for resolution.

Directive 2014/59/EU of the European Parliament and of the Council of the European Union dated 15 May 2014 establishing a framework for the recovery and resolution of credit institutions and investment firms (the "BRRD") entered into force on 2 July 2014. The BRRD, as amended, has been implemented into Luxembourg law by, among others, the Luxembourg act dated 18 December 2015 on the failure of credit institutions and certain investment firms, as amended (the "BRR Act 2015"). Under the BRR Act 2015, the competent authority is the Luxembourg financial sector supervisory authority (*Commission de surveillance du secteur financier*, the CSSF) and the resolution authority is the CSSF acting as resolution council (*conseil de résolution*).

In April 2023, the EU Commission released a proposal to amend, in particular, the BRRD according to which senior preferred debt instruments would no longer rank pari passu with any non covered non preferred deposits of the Issuer; instead, senior preferred debt instruments would rank junior in right of payment to the claims of all depositors.

This proposal will be discussed and amended by the European Parliament and the European Council before being final and applicable. If the Commission proposal was adopted as is, there may be an increased risk of an investor in senior preferred debt instruments losing all or some of their investment in the context of the exercise of the Bail-in Power. The proposal may also lead to a rating downgrade for senior preferred debt instruments.

Moreover, Regulation (EU) No. 806/2014 of the European Parliament and of the Council of 15 July 2014 establishing uniform rules and a uniform procedure for the resolution of credit institutions and certain investment firms in the framework of a Single Resolution Mechanism ("SRM") and a Single Resolution Framework (the "SRM Regulation") has established a centralised power of resolution entrusted to a Single Resolution Board (the "SRB") in cooperation with the national resolution authorities.

Since November 2014, the European Central Bank ("ECB") has taken over the prudential supervision of significant credit institutions in the member states of the Eurozone under the

Single Supervisory Mechanism ("SSM"). In addition, the SRM has been put in place to ensure that the resolution of credit institutions and certain investment firms across the Eurozone is harmonised. As mentioned above, the SRM is managed by the SRB. Under Article 5(1) of the SRM Regulation, the SRM has been granted those responsibilities and powers granted to the EU Member States' resolution authorities under the BRRD for those credit institutions and certain investment firms subject to direct supervision by the ECB. The ability of the SRB to exercise these powers came into force at the beginning of 2016.

Societe Generale has been, and continues to be, designated as a significant supervised entity for the purposes of Article 49(1) of Regulation (EU) No 468/2014 of the ECB of 16 April 2014 establishing the framework for cooperation within the SSM between the ECB and national competent authorities and with national designated authorities (the "SSM Regulation") and is consequently subject to the direct supervision of the ECB in the context of the SSM. This means that Societe Generale and SG Issuer (being covered by the consolidated prudential supervision of Societe Generale) are also subject to the SRM which came into force in 2015. The SRM Regulation mirrors the BRRD and, to a large part, refers to the BRRD so that the SRB is able to apply the same powers that would otherwise be available to the relevant national resolution authority.

The stated aim of the BRRD and the SRM Regulation is to provide for the establishment of an EU-wide framework for the recovery and resolution of credit institutions and certain investment firms. The regime provided for by the BRRD is, among other things, stated to be needed to provide the resolution authority designated by each EU Member State (the "Resolution Authority") with a credible set of tools to intervene sufficiently early and quickly in an unsound or failing institution so as to ensure the continuity of the institution's critical financial and economic functions while minimising the impact of an institution's failure on the economy and financial system (including taxpayers' exposure to losses).

In accordance with the provisions of the SRM Regulation, when applicable, the SRB, has replaced the national resolution authorities designated under the BRRD with respect to all aspects relating to the decision-making process and the national resolution authorities designated under the BRRD continue to carry out activities relating to the implementation of resolution schemes adopted by the SRB. The provisions relating to the cooperation between the SRB and the national resolution authorities for the preparation of the institutions' resolution plans have applied since 1 January 2015 and the SRM has been fully operational since 1 January 2016.

The SRB is the Resolution Authority for the Issuer and the Guarantor.

The powers provided to the Resolution Authority in the BRRD and the SRM Regulation include write-down/conversion powers to ensure that capital instruments (including subordinated debt instruments) and eligible liabilities (including senior debt instruments if junior instruments prove insufficient to absorb all losses) absorb losses of the issuing institution that is subject to resolution in accordance with a set order of priority (the "Bail-in Power"). The conditions for resolution under the SRM Regulation are deemed to be met when: (i) the Resolution Authority determines that the institution is failing or is likely to fail, (ii) there is no reasonable prospect that any measure other than a resolution measure would prevent the failure within a reasonable timeframe, and (iii) a resolution measure is necessary for the achievement of the resolution objectives (in particular, ensuring the continuity of critical functions, avoiding a significant adverse effect on the financial system, protecting public funds by minimizing reliance on extraordinary public financial support, and protecting client funds and assets) and winding up

of the institution under normal insolvency proceedings would not meet those resolution objectives to the same extent.

The Resolution Authority could also, independently of a resolution measure or in combination with a resolution measure, fully or partially write-down or convert capital instruments (including subordinated debt instruments) into equity when it determines that the institution or its group will no longer be viable unless such write-down or conversion power is exercised or when the institution requires extraordinary public financial support (except when extraordinary public financial support is provided in Article 10 of the SRM Regulation). The terms and conditions of the Certificates contain provisions giving effect to the Bail-in Power in the context of resolution and write-down or conversion of capital instruments at the point of non-viability.

The Bail-in Power could result in the full (i.e., to zero) or partial write-down or conversion of the Certificates into ordinary shares or other instruments of ownership, or the variation of the terms of the Certificates (for example, the maturity and/or interest payable may be altered and/or a temporary suspension of payments may be ordered). Extraordinary public financial support should only be used as a last resort after having assessed and applied, to the maximum extent practicable, the resolution measures. No support will be available until a minimum amount of contribution to loss absorption and recapitalization of 8% of total liabilities including own funds has been made by shareholders, holders of capital instruments and other eligible liabilities through write-down, conversion or otherwise.

In addition to the Bail-in Power, the BRRD provides the Resolution Authority with broader powers to implement other resolution measures with respect to institutions that meet the conditions for resolution, which may include (without limitation) the sale of the institution's business, the creation of a bridge institution, the separation of assets, the replacement or substitution of the institution as obligor in respect of debt instruments, modifications to the terms of debt instruments (including altering the maturity and/or the amount of interest payable and/or imposing a temporary suspension on payments), removing management, appointing an interim administrator, and discontinuing the listing and admission to trading of financial instruments.

Before taking a resolution measure, including implementing the Bail-in Power, or exercising the power to write down or convert relevant capital instruments, the Resolution Authority must ensure that a fair, prudent and realistic valuation of the assets and liabilities of the institution is carried out by a person independent from any public authority.

The BRRD, the BRR Act 2015 and the SRM Regulation however also state that, under exceptional circumstances, if the bail-in instrument is applied, the SRB, in cooperation with the CSSF, may completely or partially exclude certain liabilities from the application of the impairment or conversion powers under certain conditions.

Since 1 January 2016, EU credit institutions (such as Societe Generale) and certain investment firms have to meet, at all times, a minimum requirement for own funds and eligible liabilities ("MREL") pursuant to Article 12 of the SRM Regulation. The MREL, which is expressed as a percentage of the total liabilities and own funds of the institution, aims at preventing institutions from structuring their liabilities in a manner that impedes the effectiveness of the Bail-in Power in order to facilitate resolution.

The regime has evolved as a result of the changes adopted by the EU legislators. On 7 June 2019, as part of the contemplated amendments to the so-called "EU Banking Package", the following legislative texts were published in the Official Journal of the EU 14 May 2019:

- Directive (EU) 2019/879 of the European Parliament and of the Council of 20 May 2019
  amending the BRRD as regards the loss-absorbing and recapitalisation capacity of
  credit institutions and investment firms ("BRRD II"); and
- Regulation (EU) 2019/877 of the European Parliament and of the Council of 20 May 2019 amending the SRM Regulation as regards the loss-absorbing and recapitalisation capacity ("TLAC") of credit institutions and investment firms (the "SRM II Regulation" and, together with the BRRD II, the "EU Banking Package Reforms").

The EU Banking Package Reforms introduced, among other things, the TLAC standard as implemented by the Financial Stability Board's TLAC Term Sheet ("FSB TLAC Term Sheet"), by adapting, among other things, the existing regime relating to the specific MREL with aim of reducing risks in the banking sector and further reinforcing institutions' ability to withstand potential shocks will strengthen the banking union and reduce risks in the financial system.

The TLAC has been implemented in accordance with the FSB TLAC Term Sheet, which impose a level of "Minimum TLAC" that will be determined individually for each global systemically important bank ("**G-SIB**"), such as Societe Generale, in an amount at least equal to (i) 16%, plus applicable buffers, of risk weight assets since January 1, 2022 and 18%, plus applicable buffers, thereafter and (ii) 6% of the Basel III leverage ratio denominator since January 1, 2022 and 6.75% thereafter (each of which could be extended by additional firm-specific requirements).

Regulation (EU) No 575/2013 of the European Parliament and of the Council of 26 June 2013 on prudential requirements for credit institutions and investment firms (the "CRR"), as amended by Regulation (EU) 2019/876 as regards the leverage ratio, the net stable funding ratio, requirements for own funds and eligible liabilities, counterparty credit risk, market risk, exposures to central counterparties, exposures to collective investment undertakings, large exposures, reporting and disclosure requirements (the "CRR II"), EU G-SIBs, such as Societe Generale, have to comply with TLAC requirements, on top of the MREL requirements, since the entry into force of the CRR II. As such, G-SIBs, such as Societe Generale have to comply with both the TLAC and MREL requirements.

Consequently, the criteria for MREL-eligible liabilities have been closely aligned with the criteria for TLAC-eligible liabilities under CRR II, but subject to the complementary adjustments and requirements introduced in the BRRD II. In particular, certain debt instruments with an embedded derivative component, such as certain structured notes, will be eligible, subject to certain conditions, to meet MREL requirements to the extent that they have a fixed or increasing principal amount repayable at maturity that is known in advance with only an additional return permitted to be linked to that derivative component and dependent on the performance of a reference asset.

The level of capital and eligible liabilities required under MREL is set by the SRB for Societe Generale on an individual and/or consolidated basis based on certain criteria including systemic importance and may also be set for SG Issuer. Eligible liabilities may be senior or subordinated, provided, among other requirements, that they have a remaining term of at least one year and, they recognise contractually the Resolution Authority's power to write down or convert the liabilities governed by non-EU law.

The scope of liabilities used to meet MREL includes, in principle, all liabilities resulting from claims arising from ordinary unsecured creditors (non-subordinated liabilities) unless they do not meet specific eligibility criteria set out in BRRD, as amended by BRRD II. To enhance the resolvability of institutions and entities through an effective use of the bail-in tool, the SRB

should be able to require that MREL be met with own funds and other subordinated liabilities, in particular where there are clear indications that bailed-in creditors are likely to bear losses in resolution that would exceed the losses that they would incur under normal insolvency proceedings. Moreover the SRB should assess the need to require institutions and entities to meet the MREL with own funds and other subordinated liabilities where the amount of liabilities excluded from the application of the bail- in tool reaches a certain threshold within a class of liabilities that includes MREL-eligible liabilities. Any subordination of debt instruments requested by the SRB for the MREL shall be without prejudice to the possibility to partly meet the TLAC requirements with non-subordinated debt instruments in accordance with the CRR, as amended by the CRR II, as permitted by the TLAC standard. Specific requirements apply to resolution groups with assets above EUR 100 billion (top-tier banks, including Societe Generale).

#### TERMS AND CONDITIONS OF THE CERTIFICATES

The following are the terms and conditions of the Certificates and should be read in conjunction with, and are qualified by reference to, the other information set out in this document and the Base Listing Document.

The Conditions are set out in the section headed "Terms and Conditions of the European Style Cash Settled Long/Short Certificates on Single Equities" in the Base Listing Document. For the purposes of the Conditions, the following terms shall have the following meanings:

Certificates: 8,400,000 European Style Cash Settled Long Certificates relating to

the ordinary shares of Tencent Holdings Limited traded in HKD (the

"Underlying Stock")

ISIN: LU2375062358

Company: Tencent Holdings Limited (RIC: 0700.HK)

Underlying Price<sup>3</sup> and Source: HK\$352.6<sup>4</sup> (Reuters)

Calculation Agent: Société Générale

Strike Level: Zero

Daily Leverage: 5x (within the Leverage Strategy as described below)

Notional Amount per Certificate: SGD 1.20

Management Fee (p.a.)<sup>5</sup>: 0.40%

Gap Premium (p.a.)<sup>6</sup>: 7.50%, is a hedging cost against extreme market movements

overnight.

Funding Cost<sup>7</sup>: The annualised costs of funding, referencing a publicly published

interbank offered rate plus spread.

Rebalancing Cost<sup>7</sup>: The transaction costs (if applicable), computed as a function of

leverage and daily performance of the Underlying Stock.

Launch Date: 11 July 2023

Closing Date: 17 July 2023

<sup>&</sup>lt;sup>3</sup> These figures are calculated as at, and based on information available to the Issuer on or about 17 July 2023. The Issuer is not obliged, and undertakes no responsibility to any person, to update or inform any person of any changes to the figures after 17 July 2023.

July 2023. 
<sup>4</sup> The closing price of the Underlying Stock on the Exchange Business Day immediately preceding the Closing Date, as The Stock Exchange of Hong Kong Limited is closed on 17 July 2023.

<sup>&</sup>lt;sup>5</sup> Please note that the Management Fee is calculated on a 360-day basis and may be increased up to a maximum of 3% p.a. on giving one month's notice to investors. Any increase in the Management Fee will be announced on the SGXNET. Please refer to "Fees and Charges" below for further details of the fees and charges payable and the maximum of such fees as well as other ongoing expenses that may be borne by the Certificates.

<sup>&</sup>lt;sup>6</sup> Please note that the Gap Premium is calculated on a 360-day basis.

<sup>&</sup>lt;sup>7</sup> These costs are embedded within the Leverage Strategy.

Expected Listing Date: 18 July 2023

Last Trading Date: The date falling 5 Business Days immediately preceding the Expiry

Date, currently being 9 July 2025

Expiry Date: 16 July 2025 (if the Expiry Date is not a Business Day, then the Expiry

Date shall fall on the preceding Business Day and subject to adjustment of the Valuation Date upon the occurrence of Market Disruption Events as set out in the Conditions of the Certificates)

Board Lot: 100 Certificates

Valuation Date: 15 July 2025 or if such day is not an Exchange Business Day, the

immediately preceding Exchange Business Day.

Exercise: The Certificates may only be exercised on the Expiry Date or if the

Expiry Date is not a Business Day, the immediately preceding Business Day, in a Board Lot or integral multiples thereof. Certificate Holders shall not be required to deliver an exercise notice. Exercise of Certificates shall be determined by whether the Cash Settlement Amount (less any Exercise Expenses) is positive. If the Cash Settlement Amount (less any Exercise Expenses) is positive, all Certificates shall be deemed to have been automatically exercised at 10:00 a.m. (Singapore time) on the Expiry Date or if the Expiry Date is not a Business Day, the immediately preceding Business Day. The Cash Settlement Amount less the Exercise Expenses in respect of the Certificates shall be paid in the manner set out in Condition 4(c) of the Conditions. In the event the Cash Settlement Amount (less any Exercise Expenses) is zero, all Certificates shall be deemed to have expired at 10:00 a.m. (Singapore time) on the Expiry Date or if the Expiry Date is not a Business Day, the immediately preceding Business Day, and Certificate Holders shall not be entitled to receive

any payment from the Issuer in respect of the Certificates.

Cash Settlement Amount: In respect of each Certificate, shall be an amount payable in the

Settlement Currency equal to:

Closing Level multiplied by the Notional Amount per Certificate

Please refer to the "Information relating to the European Style Cash Settled Long Certificates on Single Equities" section on pages 44 to 59 of this document for examples and illustrations of the calculation of

the Cash Settlement Amount.

Hedging Fee Factor: In respect of each Certificate, shall be an amount calculated as:

Product (for t from 2 to Valuation Date) of (1 - Management Fee x) (ACT  $(t-1;t) \div 360$ ) x  $(1 - \text{Gap Premium } (t-1) \times (\text{ACT } (t-1;t) \div 360))$ ,

where:

"t" refers to "Observation Date" which means each Underlying Stock Business Day (subject to Market Disruption Event) from (and including) the Underlying Stock Business Day immediately preceding the Expected Listing Date to the Valuation Date; and

ACT (t-1;t) means the number of calendar days between the Underlying Stock Business Day immediately preceding the Observation Date (which is "t-1") (included) and the Observation Date (which is "t") (excluded).

If the Issuer determines, in its sole discretion, that on any Observation Date a Market Disruption Event has occurred, then that Observation Date shall be postponed until the first succeeding Underlying Stock Business Day on which there is no Market Disruption Event, unless there is a Market Disruption Event on each of the five Underlying Stock Business Days immediately following the original date that, but for the Market Disruption Event, would have been an Observation Date. In that case, that fifth Underlying Stock Business Day shall be deemed to be the Observation Date notwithstanding the Market Disruption Event and the Issuer shall determine, its good faith estimate of the level of the Leverage Strategy and the value of the Certificate on that fifth Underlying Stock Business Day in accordance with the formula for and method of calculation last in effect prior to the occurrence of the first Market Disruption Event taking into account, inter alia, the exchange traded or quoted price of the Underlying Stock and the potential increased cost of hedging by the Issuer as a result of the occurrence of the Market Disruption Event.

An "Underlying Stock Business Day" is a day on which The Stock Exchange of Hong Kong Limited (the "HKEX") is open for dealings in Hong Kong during its normal trading hours and banks are open for business in Hong Kong.

Please refer to the "Information relating to the European Style Cash Settled Long Certificates on Single Equities" section on pages 44 to 59 of this document for examples and illustrations of the calculation of the Hedging Fee Factor.

Closing Level:

In respect of each Certificate, shall be an amount payable in the Settlement Currency equal to:

 $\left(\frac{\text{Final Reference Level} \times \text{Final Exchange Rate}}{\text{Initial Reference Level} \times \text{Initial Exchange Rate}} - \text{Strike Level}\right) \times \text{Hedging Fee Factor}$ 

Initial Reference Level:

1,000

Final Reference Level:

The closing level of the Leverage Strategy (as described below) on the Valuation Date

The calculation of the closing level of the Leverage Strategy is set out in the "Specific Definitions relating to the Leverage Strategy" section on pages 20 to 26 below.

Initial Exchange Rate<sup>3</sup>:

0.1690

Final Exchange Rate:

The rate for the conversion of HKD to SGD as at 5:00pm (Singapore Time) on the Valuation Date as shown on Reuters, provided that if the Reuters service ceases to display such information, as determined by the Issuer by reference to such source(s) as the Issuer may reasonably determine to be appropriate at such a time.

Air Bag Mechanism:

The "Air Bag Mechanism" refers to the mechanism built in the Leverage Strategy and which is designed to reduce the Leverage Strategy exposure to the Underlying Stock during extreme market conditions. If the Underlying Stock falls by 15% or more ("Air Bag Trigger Price") during the trading day (which represents an approximately 75% loss after a 5 times leverage), the Air Bag Mechanism is triggered and the Leverage Strategy is adjusted intraday. The Air Bag Mechanism reduces the impact on the Leverage Strategy if the Underlying Stock falls further, but will also maintain a reduced exposure to the Underlying Stock in the event the Underlying Stock starts to rise after the Air Bag Mechanism is triggered, thereby reducing its ability to recoup losses.

Trading of Certificates is suspended for at least 30 minutes after the Air Bag is triggered.

The Leverage Strategy is floored at 0 and the Certificates cannot be valued below zero.

Please refer to the "Extraordinary Strategy Adjustment for Performance Reasons ("Air Bag Mechanism")" section on pages 24 to 26 below and the "Description of Air Bag Mechanism" section on pages 50 to 52 of this document for further information of the Air Bag Mechanism.

Adjustments and Extraordinary Events:

The Issuer has the right to make adjustments to the terms of the Certificates if certain events, including any capitalisation issue, rights issue, extraordinary distributions, merger, delisting, insolvency (as more specifically set out in the terms and conditions of the Certificates) occur in respect of the Underlying Stock. For the avoidance of doubt, no notice will be given if the Issuer determines that adjustments will not be made.

Underlying Stock Currency: Hong Kong Dollar ("**HKD**")

Settlement Currency: Singapore Dollar ("SGD")

Exercise Expenses: Certificate Holders will be required to pay all charges which are

incurred in respect of the exercise of the Certificates.

Relevant Stock Exchange for

the Certificates:

The Singapore Exchange Securities Trading Limited (the "SGX-ST")

Relevant Stock Exchange for HKEX

the Underlying Stock:

Business Day, Settlement Business Day and Exchange Business Day:

A "Business Day" or a "Settlement Business Day" is a day on which the SGX-ST is open for dealings in Singapore during its normal trading hours and banks are open for business in Singapore.

An "Exchange Business Day" is a day on which the SGX-ST and the HKEX are open for dealings in Singapore and Hong Kong respectively during its normal trading hours and banks are open for business in Singapore and Hong Kong.

Warrant Agent: The Central Depository (Pte) Limited ("CDP")

Clearing System: CDP

Fees and Charges: Normal transaction and brokerage fees shall apply to the trading of

the Certificates on the SGX-ST. Investors should note that they may be required to pay stamp taxes or other documentary charges in accordance with the laws and practices of the country where the Certificates are transferred. Investors who are in any doubt as to their tax position should consult their own independent tax advisers. In addition, investors should be aware that tax regulations and their application by the relevant taxation authorities change from time to time. Accordingly, it is not possible to predict the precise tax treatment

which will apply at any given time.

Investors holding position overnight would also be required to bear the Management Fee and Gap Premium, which are calculated daily and applied to the value of the Certificates, as well as certain costs embedded within the Leverage Strategy including the Funding Cost and Rebalancing Cost. The Management Fee may be increased up to a maximum of 3% p.a. on giving one month's notice to investors in accordance with the terms and conditions of the Certificates. Any increase in the Management Fee will be announced on the SGXNET.

Further Information: Please refer to the website at dlc.socgen.com for more information on

the theoretical closing price of the Certificates on the previous trading day, the closing price of the Underlying Stock on the previous trading day, the Air Bag Trigger Price for each trading day and the

Management Fee and Gap Premium.

### Specific Definitions relating to the Leverage Strategy

## **Description of the Leverage Strategy**

The Leverage Strategy is designed to track a 5 times daily leveraged exposure to the Underlying Stock.

At the end of each trading day of the Underlying Stock, the exposure of the Leverage Strategy to the Underlying Stock is reset within the Leverage Strategy in order to retain a daily leverage of 5 times the performance of the Underlying Stock (excluding costs) regardless of the performance of the Underlying Stock on the preceding day. This mechanism is referred to as the Daily Reset.

The Leverage Strategy incorporates an air bag mechanism which is designed to reduce exposure to the Underlying Stock during extreme market conditions, as further described below.

### Leverage Strategy Formula

LSL<sub>t</sub> means, for any Observation Date(t), the Leverage Strategy Closing Level as of such day (t).

Subject to the occurrence of an Intraday Restrike Event, the Leverage Strategy Closing Level as of such Observation Date(t) is calculated in accordance with the following formulae:

On Observation Date(1):

$$LSL_1 = 1000$$

On each subsequent Observation Date(t):

$$LSL_{t} = Max[LSL_{t-1} \times (1 + LR_{t-1,t} - FC_{t-1,t} - RC_{t-1,t}), 0]$$

 $LR_{t-1,t}$  means the Leveraged Return of the Underlying Stock between Observation Date(t-1) and Observation Date(t) closing prices, calculated as follows:

$$LR_{t-1,t} = Leverage \times \left(\frac{S_t}{S_{t-1} \times Rfactor_t} - 1\right)$$

 $FC_{t-1,t}$  means, the Funding Cost between Observation Date(t-1) (included) and Observation Date(t) (excluded) calculated as follows:

$$FC_{t-1,t} = (Leverage - 1) \times \frac{Rate_{t-1} \times ACT(t-1,t)}{DayCountBasisRate}$$

 $RC_{t-1,t}$  means the Rebalancing Cost of the Leverage Strategy on Observation Date (t), calculated as follows:

$$\text{RC}_{t-1,t} = \text{ Leverage } \times (\text{Leverage} - 1) \times \left( \left| \frac{S_t}{S_{t-1} \times R factor_t} - 1 \right| \right) \times \text{TC}$$

means the Transaction Costs applicable (including Stamp Duty and any other applicable taxes, levies and costs which may be levied on the stock transactions on the Relevant Stock Exchange for the Underlying Stock by the applicable regulatory authorities from time to time) that are currently equal to:

0.13%

"Stamp Duty" refers to the applicable rate of stamp duty on the stock transactions in the jurisdiction of the Relevant Stock Exchange for the Underlying Stock, which may be changed by the applicable regulatory authorities from time to time.

# Leverage 5

S<sub>t</sub> means, in respect of each Observation Date(t), the Closing Price of the Underlying Stock as of such Observation Date(t), subject to the adjustments and provisions of the Conditions.

Rate<sub>t</sub>

means, in respect of each Observation Date(t), a rate calculated as of such day in accordance with the following formula:

$$Rate_t = CashRate_t + \%SpreadLevel_t$$

Rfactor,

means, in the event Observation Date (t) is an ex-dividend date of the Underlying Stock, an amount determined by the Calculation Agent, subject to the adjustments and provisions of the Conditions, according to the following formula:

$$Rfactor_{t} = 1 - \frac{Div_{t}}{\mathbf{S}_{t-1}}$$

where

 ${\it Div}_t$  is the dividend to be paid out in respect of the Underlying Stock and the relevant ex-dividend date which shall be considered net of any applicable withholding taxes.

CashRate<sub>t</sub>

means, in respect of each Observation Date(t), the Overnight HKD Hong Kong Interbank Offered Rate (HIBOR) Fixing, as published on Reuters RIC HIHKDOND= or any successor page, being the rate as of day (t), provided that if any of such rate is not available, then that rate shall be determined by reference to the latest available rate that was published on the relevant Reuters page. Upon the occurrence or likely occurrence, as determined by the Calculation Agent, of modification, the permanent or indefinite cancellation or cessation in the provision of HIBOR, or a regulator or other official sector entity prohibits the use of HIBOR, the Calculation Agent may make adjustments as it may determine appropriate to account for the relevant event or circumstance, including but not limited to using any alternative rates from such date, with or without retroactive effect as the Calculation Agent may in its sole and absolute discretion determine.

%SpreadLevel<sub>t</sub>

means, in respect of each Observation Date(t), a rate which shall be determined with respect to such Valuation Date(t) by the Calculation Agent as the difference between (1) the 12-month HKD Hong Kong Interbank Offered Rate (HIBOR) Fixing, as published on Reuters RIC HIHKD1YD= and (2) Overnight HKD Hong Kong Interbank Offered Rate (HIBOR) Fixing, as published on Reuters RIC HIHKDOND= or any successor page, each being the rate as of day (t), provided that if any of such rates is not available, then that rate shall be determined by reference to the latest available rate that was published on the relevant Reuters page. Upon the occurrence or likely occurrence, as determined by the Calculation Agent, of modification, the permanent or indefinite cancellation or cessation in the provision of HIBOR, or a regulator or other official sector entity prohibits the use of HIBOR, the Calculation Agent may make adjustments as it may determine appropriate to account for the relevant event or circumstance, including but not limited to using any alternative rates from such date, with or without retroactive effect as the Calculation Agent may in its sole and absolute discretion determine.

Provided that if such difference is negative, %SpreadLevel<sub>t</sub> should be 0%.

## ACT(t-1,t)

ACT (t-1;t) means the number of calendar days between the Underlying Stock Business Day immediately preceding the Observation Date (which is "t-1") (included) and the Observation Date (which is "t") (excluded).

## **DayCountBasisRate**

365

# Benchmark Fallback

upon the occurrence or likely occurrence, as determined by the Calculation Agent, of a Reference Rate Event, the Calculation Agent may make adjustments as it may determine appropriate to account for the relevant event or circumstance, including but not limited to using any alternative rates from such date, with or without retroactive effect as the Calculation Agent may in its sole and absolute discretion determine.

# Reference Rate Event

means, in respect of the Reference Rate any of the following has occurred or will occur:

- (i) a Reference Rate Cessation;
- (ii) an Administrator/Benchmark Event; or
- (iii) a Reference Rate is, with respect to over-the-counter derivatives transactions which reference such Reference Rate, the subject of any market-wide development formally agreed upon by the International Swaps and Derivative Association (ISDA) or the Asia Securities Industry & Financial Markets Association (ASIFMA), pursuant to which such Reference Rate is, on a specified date, replaced with a risk-free rate (or near risk-free rate) established in order to comply with the recommendations in the Financial Stability Board's paper titled "Reforming Major Interest Rate Benchmarks" dated 22 July 2014.

# Reference Rate Cessation

means, for a Reference Rate, the occurrence of one or more of the following events:

- (i) a public statement or publication of information by or on behalf of the administrator of the Reference Rate announcing that it has ceased or will cease to provide the Reference Rate permanently or indefinitely, provided that, at the time of the statement or publication, there is no successor administrator that will continue to provide the Reference Rate;
- (ii) a public statement or publication of information by the regulatory supervisor for the administrator of the Reference Rate, the central bank for the currency of the Reference Rate, an insolvency official with jurisdiction over the administrator for the Reference Rate, a resolution authority with jurisdiction over the administrator for the Reference Rate or a court or an entity with similar insolvency or resolution authority over the administrator for the Reference Rate, which states that the administrator of the Reference Rate has ceased or will cease to provide the Reference Rate permanently or indefinitely, provided that, at the time of the statement or publication, there is no successor administrator that will continue to provide the Reference Rate; or
- (iii) in respect of a Reference Rate, a public statement or publication of information by the regulatory supervisor for the administrator of such Reference Rate announcing that (a) the regulatory supervisor has determined that such Reference Rate is no longer, or as of a specified future date will no longer be, representative of the underlying market and economic reality that

such Reference Rate is intended to measure and that representativeness will not be restored and (b) it is being made in the awareness that the statement or publication will engage certain contractual triggers for fallbacks activated by pre-cessation announcements by such supervisor (howsoever described) in contracts;

# Administrator/ Benchmark Event

means, for a Reference Rate, any authorisation, registration, recognition, endorsement, equivalence decision, approval or inclusion in any official register in respect of the Reference Rate or the administrator or sponsor of the Benchmark has not been, or will not be, obtained or has been, or will be, rejected, refused, suspended or withdrawn by the relevant competent authority or other relevant official body, in each case with the effect that either the Issuer, the Calculation Agent or any other entity is not, or will not be, permitted under any applicable law or regulation to use the Reference Rate to perform its or their respective obligations under the Certificates.

Reference Rate(s)

means the rate(s) used in the Leverage Strategy Formula, for example SORA, SOFR and US Federal Funds Effective Rate.

### Extraordinary Strategy Adjustment for Performance Reasons ("Air Bag Mechanism")

# Extraordinary Strategy Adjustment for Performance Reasons

If the Calculation Agent determines that an Intraday Restrike Event has occurred during an Observation Date(t) (the Intraday Restrike Date, noted hereafter IRD), an adjustment (an Extraordinary Strategy Adjustment for Performance Reasons) shall take place during such Observation Date(t) in accordance with the following provisions.

(1) Provided the last Intraday Restrike Observation Period as of such Intraday Restrike Date does not end on the TimeReferenceClosing, the Leverage Strategy Closing Level on the Intraday Restrike Date ( $LSL_{IRD}$ ) should be computed as follows:

$$LSL_{IRD} = Max[ILSL_{IR(n)} \times (1 + ILR_{IR(n),IR(C)} - IRC_{IR(n),IR(C)}), 0]$$

(2) If the last Intraday Restrike Event Observation Period on the relevant Intraday Restrike Date ends on the TimeReferenceClosing:

$$LSL_{IRD} = Max[ILSL_{IR(n)}, 0]$$

 $ILSL_{IR(k)}$ 

means, in respect of IR(k), the Intraday Leverage Strategy Level in accordance with the following provisions:

$$(1)$$
 for  $k = 1$ :

$$ILSL_{IR(1)} = Max \left[ LSL_{IRD-1} \times \left( 1 + ILR_{IR(0),IR(1)} - FC_{IRD-1,IRD} - IRC_{IR(0),IR(1)} \right), 0 \right]$$

(2) for k > 1:

$$ILSL_{IR(k)} = Max \big[ ILSL_{IR(k-1)} \times \big(1 + ILR_{IR(k-1),IR(k)} - \ IRC_{IR(k-1),IR(k)} \big), 0 \big]$$

 $ILR_{IR(k-1),IR(k)}$ 

means the Intraday Leveraged Return between IR(k-1) and IR(k), calculated as follows:

$$ILR_{IR(k-1),IR(k)} = Leverage \times \left(\frac{IS_{IR(k)}}{IS_{IR(k-1)}} - 1\right)$$

 $IRC_{IR(k-1),IR(k)} \\$ 

means the Intraday Rebalancing Cost of the Leverage Strategy in respect of IR(k) on a given Intraday Restrike Date, calculated as follows:

$$IRC_{IR(k-1),IR(k)} = Leverage \times (Leverage - 1) \times \left( \left| \frac{IS_{IR(k)}}{IS_{IR(k-1)}} - 1 \right| \right) \times TC$$

 $IS_{IR(k)}$ 

means the Underlying Stock Price in respect of IR(k) computed as follows:

(1) for k=0

 $IS_{IR(0)} = S_{IRD-1} \times Rfactor_{IRD}$ 

(2) for k=1 to n

means in respect of IR(k), the lowest price of the Underlying Stock during the respective Intraday Restrike Observation Period

(3) with respect to IR(C)

 $IS_{IR(C)} = S_{IRD}$ 

In each case, subject to the adjustments and provisions of the Conditions.

IR(k)

For k=0, means the scheduled close for the Relevant Stock Exchange for the Underlying Stock (or any successor thereto) on the Observation Date immediately preceding the relevant Intraday Restrike Date;

For k=1 to n, means the k<sup>th</sup> Intraday Restrike Event on the relevant Intraday Restrike Date.

IR(C)

means the scheduled close for the Relevant Stock Exchange for the Underlying Stock (or any successor thereto) on the relevant Intraday Restrike Date.

n

means the number of Intraday Restrike Events that occurred on the relevant Intraday Restrike Date.

#### **Intraday Restrike Event**

means in respect of an Observation Date(t):

- (1) provided no Intraday Restrike Event has previously occurred on such Observation Date (t), the decrease at any Calculation Time of the Underlying Stock price by 15% or more compared with the relevant Underlying Stock Price  $IS_{IR(0)}$  as of such Calculation Time.
- (2) if k Intraday Restrike Events have occurred on the relevant Intraday Restrike Date, the decrease at any Calculation Time of the Underlying Stock price by 15% or more compared with the relevant Underlying Stock Price  $IS_{IR(k)}$  as of such Calculation Time.

**Calculation Time** 

means any time between the TimeReferenceOpening and the TimeReferenceClosing, provided that the relevant data is available to enable the Calculation Agent to determine the Leverage Strategy Level.

**TimeReferenceOpening** 

means the scheduled opening time (including pre-opening session) for the Relevant Stock Exchange for the Underlying Stock (or any successor thereto).

#### **TimeReferenceClosing**

means the scheduled closing time (including closing auction session) for the Relevant Stock Exchange for the Underlying Stock (or any successor thereto).

# Intraday Restrike Event Observation Period

means in respect of an Intraday Restrike Event, the period starting on and excluding the Intraday Restrike Event Time and finishing on and including the sooner between (1) the time falling 15 minutes after the Intraday Restrike Event Time and (2) the TimeReferenceClosing.

Where, during such period, the Calculation Agent determines that (1) the trading in the Underlying Stock is disrupted or subject to suspension or limitation or (2) the Relevant Stock Exchange for the Underlying Stock is not open for continuous trading, the Intraday Restrike Event Observation Period will be extended to the extent necessary until (1) the trading in the Underlying Stock is no longer disrupted, suspended or limited and (2) the Relevant Stock Exchange for the Underlying Stock is open for continuous trading.

# Intraday Restrike Event Time

means in respect of an Intraday Restrike Event, the Calculation Time on which such event occurs.

The Conditions set out in the section headed "Terms and Conditions of the European Style Cash Settled Long/Short Certificates on Single Equities" in the Base Listing Document are set out below. This section is qualified in its entirety by reference to the detailed information appearing elsewhere in this document which shall, to the extent so specified or to the extent inconsistent with the relevant Conditions set out below, replace or modify the relevant Conditions for the purpose of the Certificates.

#### **TERMS AND CONDITIONS OF**

#### THE EUROPEAN STYLE CASH SETTLED LONG/SHORT CERTIFICATES ON SINGLE EQUITIES

#### 1. Form, Status and Guarantee, Transfer and Title

- (a) Form. The Certificates (which expression shall, unless the context otherwise requires, include any further certificates issued pursuant to Condition 11) are issued subject to and with the benefit of: -
  - (i) a master instrument by way of deed poll (the "Master Instrument") dated 16
     June 2023, made by SG Issuer (the "Issuer") and Société Générale (the "Guarantor"); and
  - (ii) a warrant agent agreement (the "Master Warrant Agent Agreement" or "Warrant Agent Agreement") dated any time before or on the Closing Date, made between the Issuer and the Warrant Agent for the Certificates.

Copies of the Master Instrument and the Master Warrant Agent Agreement or Warrant Agent Agreement are available for inspection at the specified office of the Warrant Agent.

The holders of the Certificates (the "Certificate Holders") are entitled to the benefit of, are bound by and are deemed to have notice of all the provisions of the Master Instrument and the Master Warrant Agent Agreement or Warrant Agent Agreement.

(b) Status and Guarantee. The Certificates constitute direct, general and unsecured obligations of the Issuer and rank, and will rank, equally among themselves and pari passu with all other present and future unsecured and unsubordinated obligations of the Issuer (save for statutorily preferred exceptions). The Certificates provide for cash settlement on exercise. The Certificates do not entitle Certificate Holders to the delivery of any Underlying Stock, are not secured by the Underlying Stock and do not entitle Certificate Holders to any interest in any Underlying Stock.

The due and punctual payment of any amounts due by the Issuer in respect of the Certificates issued by the Issuer is unconditionally and irrevocably guaranteed by the Guarantor as provided in the Guarantee (each such amount payable under the Guarantee, a "Guarantee Obligation").

The Guarantee Obligations will constitute direct, unconditional, unsecured and unsubordinated obligations of the Guarantor ranking as senior preferred obligations as provided for in Article L. 613-30-3 I 3° of the French Code *Monétaire et Financier* (the "Code").

Such Guarantee Obligations rank and will rank equally and rateably without any preference or priority among themselves and:

- (i) pari passu with all other direct, unconditional, unsecured and unsubordinated obligations of the Guarantor outstanding as of the date of the entry into force of the law no. 2016-1691 (the "Law") on 11 December 2016;
- (ii) pari passu with all other present or future direct, unconditional, unsecured and senior preferred obligations (as provided for in Article L. 613-30-3 I 3° of the Code) of the Guarantor issued after the date of the entry into force of the Law on 11 December 2016;
- (iii) junior to all present or future claims of the Guarantor benefiting from the statutorily preferred exceptions; and
- (iv) senior to all present and future senior non-preferred obligations (as provided for in Article L.613-30-3 I 4° of the Code) of the Guarantor.

In the event of the failure of the Issuer to promptly perform its obligations to any Certificate Holder under the terms of the Certificates, such Certificate Holder may, but is not obliged to, give written notice to the Guarantor at Société Générale, Tour Société Générale, 75886 Paris Cedex 18, France marked for the attention of SEGL/JUR/OMF - Market Transactions & Financing.

- (c) Transfer. The Certificates are represented by a global warrant certificate ("Global Warrant") which will be deposited with The Central Depository (Pte) Limited ("CDP"). Certificates in definitive form will not be issued. Transfers of Certificates may be effected only in Board Lots or integral multiples thereof. All transactions in (including transfers of) Certificates, in the open market or otherwise, must be effected through a securities account with CDP. Title will pass upon registration of the transfer in the records maintained by CDP.
- (d) Title. Each person who is for the time being shown in the records maintained by CDP as entitled to a particular number of Certificates shall be treated by the Issuer, the Guarantor and the Warrant Agent as the holder and absolute owner of such number of Certificates, notwithstanding any notice to the contrary. The expression "Certificate Holder" shall be construed accordingly.
- (e) Bail-In. By the acquisition of Certificates, each Certificate Holder (which, for the purposes of this Condition, includes any current or future holder of a beneficial interest in the Certificates) acknowledges, accepts, consents and agrees:
  - (i) to be bound by the effect of the exercise of the Bail-In Power (as defined below) by the Relevant Resolution Authority (as defined below) on the Issuer's liabilities under the Certificates, which may include and result in any of the following, or some combination thereof:
    - (A) the reduction of all, or a portion, of the Amounts Due (as defined below), on a permanent basis;
    - (B) the conversion of all, or a portion, of the Amounts Due into shares, other securities or other obligations of the Issuer or the Guarantor or another person (and the issue to the Certificate Holder of such shares, securities or obligations), including by means of an amendment, modification or variation of the Conditions of the Certificates, in which case the Certificate Holder agrees to accept in lieu of its rights under the Certificates any such shares, other securities or other obligations of the Issuer or the Guarantor or another person;

- (C) the cancellation of the Certificates; and/or
- (D) the amendment or alteration of the expiration of the Certificates or amendment of the amounts payable on the Certificates, or the date on which the amounts become payable, including by suspending payment for a temporary period; and

that terms of the Certificates are subject to, and may be varied, if necessary, to give effect to the exercise of the Bail-In Power by the Relevant Resolution Authority or the regulator,

### (the "Statutory Bail-In");

- (ii) if the Relevant Resolution Authority exercises its Bail-In Power on liabilities of the Guarantor, pursuant to Article L.613-30-3-I-3 of the French Monetary and Financial Code (the "Code"):
  - (A) ranking:
    - (1) junior to liabilities of the Guarantor benefitting from statutorily preferred exceptions pursuant to Article L.613-30-3-I 1° and 2 of the Code;
    - (2) *pari passu* with liabilities of the Guarantor as defined in Article L.613-30-3-I-3 of the Code; and
    - (3) senior to liabilities of the Guarantor as defined in Article L.613-30-3-I-4 of the Code; and
  - (B) which are not *titres non structurés* as defined under Article R.613-28 of the Code, and
  - (C) which are not or are no longer eligible to be taken into account for the purposes of the MREL (as defined below) ratio of the Guarantor

and such exercise of the Bail-In Power results in the write-down or cancellation of all, or a portion of, the principal amount of, or the outstanding amount payable in respect of, and/or interest on, such liabilities, and/or the conversion of all, or a portion, of the principal amount of, or the outstanding amount payable in respect of, or interest on, such liabilities into shares or other securities or other obligations of the Guarantor or another person, including by means of variation to their terms and conditions in order to give effect to such exercise of Bail-In Power, then the Issuer's obligations under the Certificates will be limited to (i) payment of the amount as reduced or cancelled that would be recoverable by the Certificate Holders and/or (ii) the delivery or the payment of value of the shares or other securities or other obligations of the Guarantor or another person that would be paid or delivered to the Certificate Holders as if, in either case, the Certificates had been directly issued by the Guarantor itself and any Amount Due under the Certificates had accordingly been directly subject to the exercise of the Bail-In Power (the "Contractual Bail-in").

No repayment or payment of the Amounts Due will become due and payable or be paid after the exercise of the Statutory Bail-In with respect to the Issuer or the Guarantor unless, at the time such repayment or payment, respectively, is scheduled to become due, such repayment or payment would be permitted to be made by the Issuer or the Guarantor under the applicable laws and regulations in effect in France or Luxembourg

and the European Union applicable to the Issuer or the Guarantor or other members of its group.

No repayment or payment of the Amounts Due will become due and payable or be paid under the Certificates issued by SG Issuer after implementation of the Contractual Bailin.

Upon the exercise of the Statutory Bail-in or upon implementation of the Contractual Bail-in with respect to the Certificates, the Issuer or the Guarantor will provide a written notice to the Certificate Holders in accordance with Condition 9 as soon as practicable regarding such exercise of the Statutory Bail-in or implementation of the Contractual Bail-in. Any delay or failure by the Issuer or the Guarantor to give notice shall not affect the validity and enforceability of the Statutory Bail-in or Contractual Bail-in nor the effects on the Certificates described above.

Neither a cancellation of the Certificates, a reduction, in part or in full, of the Amounts Due, the conversion thereof into another security or obligation of the Issuer or the Guarantor or another person, as a result of the exercise of the Statutory Bail-in or the implementation of the Contractual Bail-in with respect to the Certificates will be an event of default or otherwise constitute non-performance of a contractual obligation, or entitle the Certificate Holder to any remedies (including equitable remedies) which are hereby expressly waived.

The matters set forth in this Condition shall be exhaustive on the foregoing matters to the exclusion of any other agreements, arrangements or understandings between the Issuer, the Guarantor and each Certificate Holder. No expenses necessary for the procedures under this Condition, including, but not limited to, those incurred by the Issuer and the Guarantor, shall be borne by any Certificate Holder.

For the purposes of this Condition:

"Amounts Due" means any amounts due by the Issuer under the Certificates.

"Bail-In Power" means any statutory cancellation, write-down and/or conversion power existing from time to time under any laws, regulations, rules or requirements relating to the resolution of banks, banking group companies, credit institutions and/or investment firms, including but not limited to any such laws, regulations, rules or requirements that are implemented, adopted or enacted within the context of a European Union directive or regulation of the European Parliament and of the Council establishing a framework for the recovery and resolution of credit institutions and investment firms, or any other applicable laws or regulations, as amended, or otherwise, pursuant to which obligations of a bank, banking group company, credit institution or investment firm or any of its affiliates can be reduced, cancelled, varied or otherwise modified in any way and/or converted into shares or other securities or obligations of the obligor or any other person.

"MREL" means the Minimum Requirement for own funds and Eligible Liabilities as defined in Directive 2014/59/EU of the European Parliament and of the Council of 15 May 2014 establishing a framework for the recovery and resolution of credit institutions and investment firms (as amended from time to time).

"Relevant Resolution Authority" means any authority with the ability to exercise the Bail-in Power on Societe Generale or SG Issuer as the case may be.

## 2. Certificate Rights and Exercise Expenses

(a) Certificate Rights. Every Certificate entitles each Certificate Holder, upon due exercise and on compliance with Condition 4, to payment by the Issuer of the Cash Settlement Amount (as defined below) (if any) in the manner set out in Condition 4.

The "Cash Settlement Amount", in respect of each Certificate, shall be an amount payable in the Settlement Currency equal to the Closing Level multiplied by the Notional Amount per Certificate.

The "Closing Level", in respect of each Certificate, shall be an amount payable in the Settlement Currency equal to:

```
\left(\frac{\text{Final Reference Level} \times \text{Final Exchange Rate}}{\text{Initial Reference Level} \times \text{Initial Exchange Rate}} - \text{Strike Level}\right) \times \text{Hedging Fee Factor}
```

If the Issuer determines, in its sole discretion, that on the Valuation Date or any Observation Date a Market Disruption Event has occurred, then that Valuation Date or Observation Date shall be postponed until the first succeeding Exchange Business Day or Underlying Stock Business Day, as the case may be, on which there is no Market Disruption Event, unless there is a Market Disruption Event on each of the five Exchange Business Days or Underlying Stock Business Days, as the case may be, immediately following the original date that, but for the Market Disruption Event, would have been a Valuation Date or an Observation Date. In that case: -

- (i) that fifth Exchange Business Day or Underlying Stock Business Day, as the case may be, shall be deemed to be the Valuation Date or the Observation Date notwithstanding the Market Disruption Event; and
- (ii) the Issuer shall determine the Final Reference Level or the relevant closing level on the basis of its good faith estimate of the Final Reference Level or the relevant closing level that would have prevailed on that fifth Exchange Business Day or Underlying Stock Business Day, as the case may be, but for the Market Disruption Event.

"Market Disruption Event" means the occurrence or existence of (i) any suspension of trading on the Relevant Stock Exchange of the Underlying Stock requested by the Company if that suspension is, in the determination of the Issuer, material, (ii) any suspension of or limitation imposed on trading (including but not limited to unforeseen circumstances such as by reason of movements in price exceeding limits permitted by the Relevant Stock Exchange or any act of God, war, riot, public disorder, explosion, terrorism or otherwise) on the Relevant Stock Exchange in the Underlying Stock if that suspension or limitation is, in the determination of the Issuer, material, or (iii) the closing of the Relevant Stock Exchange or a disruption to trading on the Relevant Stock Exchange if that disruption is, in the determination of the Issuer, material as a result of the occurrence of any act of God, war, riot, public disorder, explosion or terrorism.

(b) Exercise Expenses. Certificate Holders will be required to pay all charges which are incurred in respect of the exercise of the Certificates (the "Exercise Expenses"). An amount equivalent to the Exercise Expenses will be deducted by the Issuer from the Cash Settlement Amount in accordance with Condition 4. Notwithstanding the foregoing, the Certificate Holders shall account to the Issuer on demand for any Exercise Expenses to the extent that they were not or could not be deducted from the Cash Settlement Amount prior to the date of payment of the Cash Settlement Amount to the Certificate Holders in accordance with Condition 4.

(c) No Rights. The purchase of Certificates does not confer on the Certificate Holders any right (whether in respect of voting, dividend or other distributions in respect of the Underlying Stock or otherwise) which the holder of an Underlying Stock may have.

# 3. Expiry Date

Unless automatically exercised in accordance with Condition 4(b), the Certificates shall be deemed to expire at 10:00 a.m. (Singapore time) on the Expiry Date or if the Expiry Date is not a Business Day (as defined below), the immediately preceding Business Day.

#### 4. Exercise of Certificates

- (a) Exercise. Certificates may only be exercised on the Expiry Date or if the Expiry Date is not a Business Day, the immediately preceding Business Day, in accordance with Condition 4(b).
- (b) Automatic Exercise. Certificate Holders shall not be required to deliver an exercise notice. Exercise of Certificates shall be determined by whether the Cash Settlement Amount (less any Exercise Expenses) is positive. If the Cash Settlement Amount (less any Exercise Expenses) is positive, all Certificates shall be deemed to have been automatically exercised at 10:00 a.m. (Singapore time) on the Expiry Date or if the Expiry Date is not a Business Day, the immediately preceding Business Day. The Cash Settlement Amount less the Exercise Expenses in respect of the Certificates shall be paid in the manner set out in Condition 4(c) below. In the event the Cash Settlement Amount (less any Exercise Expenses) is zero, all Certificates shall be deemed to have expired at 10:00 a.m. (Singapore time) on the Expiry Date or if the Expiry Date is not a Business Day, the immediately preceding Business Day, and Certificate Holders shall not be entitled to receive any payment from the Issuer in respect of the Certificates.
- (c) Settlement. In respect of Certificates which are automatically exercised in accordance with Condition 4(b), the Issuer will pay to the relevant Certificate Holder the Cash Settlement Amount (if any) in the Settlement Currency. The aggregate Cash Settlement Amount (less any Exercise Expenses) shall be despatched as soon as practicable and no later than five Settlement Business Days (as defined in the relevant Supplemental Listing Document and subject to extension upon the occurrence of a Settlement Disruption Event (as defined below)) following the Expiry Date by way of crossed cheque or other payment in immediately available funds drawn in favour of the Certificate Holder only (or, in the case of joint Certificate Holders, the first-named Certificate Holder) appearing in the records maintained by CDP. Any payment made pursuant to this Condition 4(c) shall be delivered at the risk and expense of the Certificate Holder and posted to the Certificate Holder's address appearing in the records maintained by CDP (or, in the case of joint Certificate Holders, to the address of the first-named Certificate Holder appearing in the records maintained by CDP). If the Cash Settlement Amount is equal to or less than the determined Exercise Expenses, no amount is payable.

If the Issuer determines, in its sole discretion, that on any Settlement Business Day during the period of five Settlement Business Days following the Expiry Date a Settlement Disruption Event has occurred, such Settlement Business Day shall be postponed to the next Settlement Business Day on which the Issuer determines that the Settlement Disruption Event is no longer subsisting and such period shall be extended accordingly, provided that the Issuer and/or the Guarantor shall make their best endeavours to implement remedies as soon as reasonably practicable to eliminate

the impact of the Settlement Disruption Event on its/their payment obligations under the Certificates and/or the Guarantee.

"Settlement Disruption Event" means the occurrence or existence of any malicious action or attempt initiated to steal, expose, alter, disable or destroy information through unauthorised access to, or maintenance or use of, the Computer Systems of the Issuer, the Guarantor, the Calculation Agent, their respective affiliates (the "SG Group"), their IT service providers, by (and without limitation) the use of malware, ransomware, phishing, denial or disruption of service or cryptojacking or any unauthorized entry, removal, reproduction, transmission, deletion, disclosure or modification preventing the Issuer, the Guarantor and/or the Calculation Agent to perform their obligations under the Certificates, and notwithstanding the implementation of processes, required, as the case may be, by the laws and regulations applicable to the Issuer, the Guarantor, the Calculation Agent and their affiliates, or their IT service providers to improve their resilience to these actions and attempts.

"Computer System" means all the computer resources including, in particular: hardware, software packages, software, databases and peripherals, equipment, networks, electronic installations for storing computer data, including Data. The Computer System shall be understood to be that which (i) belongs to the SG Group and/or (ii) is rented, operated or legally held by the SG Group under a contract with the holder of the rights to the said system and/or (iii) is operated on behalf of the SG Group by a third party within the scope of a contractual relationship and/or (iv) is made available to the SG Group under a contract within the framework of a shared system (in particular cloud computing).

"Data" means any digital information, stored or used by the Computer System, including confidential data.

- (d) CDP not liable. CDP shall not be liable to any Certificate Holder with respect to any action taken or omitted to be taken by the Issuer or the Warrant Agent in connection with the exercise of the Certificates or otherwise pursuant to or in connection with these Conditions.
- (e) Business Day. In these Conditions, a "Business Day" shall be a day on which the SGX-ST is open for dealings in Singapore during its normal trading hours and banks are open for business in Singapore.

## 5. Warrant Agent

- (a) Warrant Agent. The Issuer reserves the right, subject to the appointment of a successor, at any time to vary or terminate the appointment of the Warrant Agent and to appoint another Warrant Agent provided that it will at all times maintain a Warrant Agent which, so long as the Certificates are listed on the SGX-ST, shall be in Singapore. Notice of any such termination or appointment and of any change in the specified office of the Warrant Agent will be given to the Certificate Holders in accordance with Condition 9.
- (b) Agent of Issuer. The Warrant Agent will be acting as agent of the Issuer and will not assume any obligation or duty to or any relationship of agency or trust for the Certificate Holders. All determinations and calculations by the Warrant Agent under these Conditions shall (save in the case of manifest error) be final and binding on the Issuer and the Certificate Holders.

### 6. Adjustments

- (a) Potential Adjustment Event. Following the declaration by a Company of the terms of any Potential Adjustment Event (as defined below), the Issuer will determine whether such Potential Adjustment Event has a dilutive or concentrative or other effect on the theoretical value of the Underlying Stock and, if so, will (i) make the corresponding adjustment, if any, to any one or more of the Conditions as the Issuer determines appropriate to account for that dilutive or concentrative or other effect, and (ii) determine the effective date of that adjustment. The Issuer may, but need not, determine the appropriate adjustment by reference to the adjustment in respect of such Potential Adjustment Event made by an exchange on which options or futures contracts on the Underlying Stock are traded.
- (b) Definitions. "Potential Adjustment Event" means any of the following:
  - a subdivision, consolidation, reclassification or other restructuring of the Underlying Stock (excluding a Merger Event) or a free distribution or dividend of any such Underlying Stock to existing holders by way of bonus, capitalisation or similar issue;
  - (ii) a distribution or dividend to existing holders of the Underlying Stock of (1) such Underlying Stock, or (2) other share capital or securities granting the right to payment of dividends and/or the proceeds of liquidation of the Company equally or proportionately with such payments to holders of such Underlying Stock, or (3) share capital or other securities of another issuer acquired by the Company as a result of a "spin-off" or other similar transaction, or (4) any other type of securities, rights or warrants or other assets, in any case for payment (in cash or otherwise) at less than the prevailing market price as determined by the Issuer;
  - (iii) an extraordinary dividend;
  - (iv) a call by the Company in respect of the Underlying Stock that is not fully paid;
  - a repurchase by the Company of the Underlying Stock whether out of profits or capital and whether the consideration for such repurchase is cash, securities or otherwise;
  - (vi) with respect to a Company an event that results in any shareholder rights pursuant to a shareholder rights agreement or other plan or arrangement of the type commonly referred to as a "poison pill" being distributed, or becoming separated from shares of common stock or other shares of the capital stock of such Company (provided that any adjustment effected as a result of such an event shall be readjusted upon any redemption of such rights); or
  - (vii) any other event that may have, in the opinion of the Issuer, a dilutive or concentrative or other effect on the theoretical value of the Underlying Stock.
- (c) Merger Event, Tender Offer, Nationalisation and Insolvency. If a Merger Event, Tender Offer, Nationalisation or Insolvency occurs in relation to the Underlying Stock, the Issuer may take any action described below:
  - (i) determine the appropriate adjustment, if any, to be made to any one or more of the Conditions to account for the Merger Event, Tender Offer, Nationalisation or Insolvency, as the case may be, and determine the effective

date of that adjustment. The Issuer may, but need not, determine the appropriate adjustment by reference to the adjustment in respect of the Merger Event, Tender Offer, Nationalisation or Insolvency made by an options exchange to options on the Underlying Stock traded on that options exchange;

- (ii) cancel the Certificates by giving notice to the Certificate Holders in accordance with Condition 9. If the Certificates are so cancelled, the Issuer will pay an amount to each Certificate Holder in respect of each Certificate held by such Certificate Holder which amount shall be the fair market value of a Certificate taking into account the Merger Event, Tender Offer, Nationalisation or Insolvency, as the case may be, less the cost to the Issuer and/or any of its affiliates of unwinding any underlying related hedging arrangements, all as determined by the Issuer in its reasonable discretion. Payment will be made in such manner as shall be notified to the Certificate Holders in accordance with Condition 9; or
- (iii) following any adjustment to the settlement terms of options on the Underlying Stock on such exchange(s) or trading system(s) or quotation system(s) as the Issuer in its reasonable discretion shall select (the "Option Reference Source") make a corresponding adjustment to any one or more of the Conditions, which adjustment will be effective as of the date determined by the Issuer to be the effective date of the corresponding adjustment made by the Option Reference Source. If options on the Underlying Stock are not traded on the Option Reference Source, the Issuer will make such adjustment, if any, to any one or more of the Conditions as the Issuer determines appropriate, with reference to the rules and precedents (if any) set by the Option Reference Source, to account for the Merger Event, Tender Offer, Nationalisation or Insolvency, as the case may be, that in the determination of the Issuer would have given rise to an adjustment by the Option Reference Source if such options were so traded.

Once the Issuer determines that its proposed course of action in connection with a Merger Event, Tender Offer, Nationalisation or Insolvency, it shall give notice to the Certificate Holders in accordance with Condition 9 stating the occurrence of the Merger Event, Tender Offer, Nationalisation or Insolvency, as the case may be, giving details thereof and the action proposed to be taken in relation thereto. Certificate Holders should be aware that due to the nature of such events, the Issuer will not make an immediate determination of its proposed course of action or adjustment upon the announcement or occurrence of a Merger Event, Tender Offer, Nationalisation or Insolvency.

(d) Definitions. "Insolvency" means that by reason of the voluntary or involuntary liquidation, bankruptcy, insolvency, dissolution or winding-up of or any analogous proceeding affecting a Company (i) all the Underlying Stock of that Company is required to be transferred to a trustee, liquidator or other similar official or (ii) holders of the Underlying Stock of that Company become legally prohibited from transferring them. "Merger Date" means the closing date of a Merger Event or, where a closing date cannot be determined under the local law applicable to such Merger Event, such other date as determined by the Issuer. "Merger Event" means, in respect of the Underlying Stock, any (i) reclassification or change of such Underlying Stock that results in a transfer of or an irrevocable commitment to transfer all of such Underlying Stock outstanding to another entity or person, (ii) consolidation, amalgamation, merger

or binding share exchange of a Company with or into another entity or person (other than a consolidation, amalgamation, merger or binding share exchange in which such Company is the continuing entity and which does not result in reclassification or change of all of such Underlying Stock outstanding), (iii) takeover offer, exchange offer, solicitation, proposal or other event by any entity or person to purchase or otherwise obtain 100 per cent. of the outstanding Underlying Stock of the Company that results in a transfer of or an irrevocable commitment to transfer all such Underlying Stock (other than such Underlying Stock owned or controlled by such other entity or person), or (iv) consolidation, amalgamation, merger or binding share exchange of the Company or its subsidiaries with or into another entity in which the Company is the continuing entity and which does not result in a reclassification or change of all such Underlying Stock outstanding but results in the outstanding Underlying Stock (other than Underlying Stock owned or controlled by such other entity) immediately prior to such event collectively representing less than 50 per cent. of the outstanding Underlying Stock immediately following such event, in each case if the Merger Date is on or before the Valuation Date. "Nationalisation" means that all the Underlying Stock or all or substantially all of the assets of a Company are nationalised, expropriated or are otherwise required to be transferred to any governmental agency, authority, entity or instrumentality thereof. "Tender Offer" means a takeover offer, tender offer, exchange offer, solicitation, proposal or other event by any entity or person that results in such entity or person purchasing, or otherwise obtaining or having the right to obtain, by conversion or other means, greater than 10 per cent. and less than 100 per cent. of the outstanding voting shares of the Company, as determined by the Issuer, based upon the making of filings with governmental or self-regulatory agencies or such other information as the Issuer deems relevant.

- (e) Subdivision or Consolidation of the Certificates. The Issuer reserves the right to subdivide or consolidate the Certificates, provided that such adjustment is considered by the Issuer not to be materially prejudicial to the Certificate Holders generally (without considering the circumstances of any individual Certificate Holder or the tax or other consequences of such adjustment or amendment in any particular jurisdiction) and subject to the approval of the SGX-ST.
- (f) Other Adjustments. Except as provided in this Condition 6 and Conditions 10 and 12, adjustments will not be made in any other circumstances, subject to the right reserved by the Issuer (such right to be exercised in the Issuer's sole discretion and without any obligation whatsoever) to make such adjustments and amendments as it believes appropriate in circumstances where an event or events occur which it believes in its sole discretion (and notwithstanding any prior adjustment made pursuant to the above) should, in the context of the issue of the Certificates and the obligations of the Issuer, give rise to such adjustment or, as the case may be, amendment provided that such adjustment or, as the case may be, amendment is considered by the Issuer not to be materially prejudicial to the Certificate Holders generally (without considering the circumstances of any individual Certificate Holder or the tax or other consequences of such adjustment or amendment in any particular jurisdiction).
- (g) Notice of Adjustments. All determinations made by the Issuer pursuant hereto will be conclusive and binding on the Certificate Holders. The Issuer will give, or procure that there is given, notice as soon as practicable of any adjustment and of the date from which such adjustment is effective by publication in accordance with Condition 9. For

the avoidance of doubt, no notice will be given if the Issuer determines that adjustments will not be made.

#### 7. Purchases

The Issuer, the Guarantor or any of their respective subsidiaries may at any time purchase Certificates at any price in the open market or by tender or by private treaty. Any Certificates so purchased may be held or resold or surrendered for cancellation.

#### 8. Meetings of Certificate Holders; Modification

(a) Meetings of Certificate Holders. The Master Warrant Agent Agreement or Warrant Agent Agreement contains provisions for convening meetings of the Certificate Holders to consider any matter affecting their interests, including the sanctioning by Extraordinary Resolution (as defined in the Master Warrant Agent Agreement or Warrant Agent Agreement) of a modification of the provisions of the Certificates or of the Master Warrant Agent Agreement or Warrant Agent Agreement.

At least 21 days' notice (exclusive of the day on which the notice is given and of the day on which the meeting is held) specifying the date, time and place of the meeting shall be given to the Certificate Holders.

Such a meeting may be convened by the Issuer or by Certificate Holders holding not less than ten per cent. of the Certificates for the time being remaining unexercised. The quorum at any such meeting for passing an Extraordinary Resolution will be two or more persons holding or representing not less than 25 per cent. of the Certificates for the time being remaining unexercised, or at any adjourned meeting, two or more persons being or representing Certificate Holders whatever the number of Certificates so held or represented.

A resolution will be an Extraordinary Resolution when it has been passed at a duly convened meeting by not less than three-quarters of the votes cast by such Certificate Holders who, being entitled to do so, vote in person or by proxy.

An Extraordinary Resolution passed at any meeting of the Certificate Holders shall be binding on all the Certificate Holders whether or not they are present at the meeting. Resolutions can be passed in writing if passed unanimously.

(b) Modification. The Issuer may, without the consent of the Certificate Holders, effect (i) any modification of the provisions of the Certificates or the Master Instrument which is not materially prejudicial to the interests of the Certificate Holders or (ii) any modification of the provisions of the Certificates or the Master Instrument which is of a formal, minor or technical nature, which is made to correct an obvious error or which is necessary in order to comply with mandatory provisions of Singapore law. Any such modification shall be binding on the Certificate Holders and shall be notified to them by the Warrant Agent before the date such modification becomes effective or as soon as practicable thereafter in accordance with Condition 9.

#### 9. Notices

(a) Documents. All cheques and other documents required or permitted by these Conditions to be sent to a Certificate Holder or to which a Certificate Holder is entitled or which the Issuer shall have agreed to deliver to a Certificate Holder may be delivered by hand or sent by post addressed to the Certificate Holder at his address appearing in the records maintained by CDP or, in the case of joint Certificate Holders, addressed to the joint holder first named at his address appearing in the records maintained by CDP, and airmail post shall be used if that address is not in Singapore. All documents

- delivered or sent in accordance with this paragraph shall be delivered or sent at the risk of the relevant Certificate Holder.
- (b) Notices. All notices to Certificate Holders will be validly given if published in English on the web-site of the SGX-ST. Such notices shall be deemed to have been given on the date of the first such publication. If publication on the web-site of the SGX-ST is not practicable, notice will be given in such other manner as the Issuer may determine. The Issuer shall, at least one month prior to the expiry of any Certificate, give notice of the date of expiry of such Certificate in the manner prescribed above.

## 10. Liquidation

In the event of a liquidation or dissolution of the Company or the appointment of a liquidator (including a provisional liquidator) or receiver or judicial manager or trustee or administrator or analogous person under Singapore or other applicable law in respect of the whole or substantially the whole of its undertaking, property or assets, all unexercised Certificates will lapse and shall cease to be valid for any purpose, in the case of voluntary liquidation, on the effective date of the relevant resolution and, in the case of an involuntary liquidation or dissolution, on the date of the relevant court order or, in the case of the appointment of a liquidator (including a provisional liquidator) or receiver or judicial manager or trustee or administrator or analogous person under Singapore or other applicable law in respect of the whole or substantially the whole of its undertaking, property or assets, on the date when such appointment is effective but subject (in any such case) to any contrary mandatory requirement of law. In the event of the voluntary liquidation of the Company, the Issuer shall make such adjustments or amendments as it reasonably believes are appropriate in the circumstances.

#### 11. Further Issues

The Issuer shall be at liberty from time to time, without the consent of the Certificate Holders, to create and issue further certificates so as to form a single series with the Certificates, subject to the approval of the SGX-ST.

#### 12. Delisting

- (a) Delisting. If at any time, the Underlying Stock ceases to be listed on the Relevant Stock Exchange, the Issuer shall give effect to these Conditions in such manner and make such adjustments and amendments to the rights attaching to the Certificates as it shall, in its absolute discretion, consider appropriate to ensure, so far as it is reasonably able to do so, that the interests of the Certificate Holders generally are not materially prejudiced as a consequence of such delisting (without considering the individual circumstances of any Certificate Holder or the tax or other consequences that may result in any particular jurisdiction).
- (b) Issuer's Determination. The Issuer shall determine, in its absolute discretion, any adjustment or amendment and its determination shall be conclusive and binding on the Certificate Holders save in the case of manifest error. Notice of any adjustments or amendments shall be given to the Certificate Holders in accordance with Condition 9 as soon as practicable after they are determined.

## 13. Early Termination

(a) Early Termination for Illegality and Force Majeure, etc. If the Issuer determines that a Regulatory Event (as defined below) has occurred and, for reasons beyond its control, the performance of its obligations under the Certificates has become illegal or impractical in whole or in part for any reason, or the Issuer determines that, for reasons beyond its control, it is no longer legal or practical for it to maintain its hedging

arrangements with respect to the Certificates for any reason, the Issuer may in its discretion and without obligation terminate the Certificates early in accordance with Condition 13(d).

Should any one or more of the provisions contained in the Conditions be or become invalid, the validity of the remaining provisions shall not in any way be affected thereby.

For the purposes of this Condition:

"Regulatory Event" means, following the occurrence of a Change in Law (as defined below) with respect to the Issuer and/or Société Générale as Guarantor or in any other capacity (including without limitation as hedging counterparty of the Issuer, market maker of the Certificates or direct or indirect shareholder or sponsor of the Issuer) or any of its affiliates involved in the issuer of the Certificates (hereafter the "Relevant Affiliates" and each of the Issuer, Société Générale and the Relevant Affiliates, a "Relevant Entity") that, after the Certificates have been issued, (i) any Relevant Entity would incur a materially increased (as compared with circumstances existing prior to such event) amount of tax, duty, liability, penalty, expense, fee, cost or regulatory capital charge however defined or collateral requirements for performing its obligations under the Certificates or hedging the Issuer's obligations under the Certificates, including, without limitation, due to clearing requirements of, or the absence of, clearing of the transactions entered into in connection with the issue of, or hedging the Issuer's obligation under, the Certificates, (ii) it is or will become for any Relevant Entity impracticable, impossible (in each case, after using commercially reasonable efforts), unlawful, illegal or otherwise prohibited or contrary, in whole or in part, under any law, regulation, rule, judgement, order or directive of any governmental, administrative or judicial authority, or power, applicable to such Relevant Entity (a) to hold, acquire, issue, reissue, substitute, maintain, settle, or as the case may be, guarantee, the Certificates, (b) to acquire, hold, sponsor or dispose of any asset(s) (or any interest thereof) of any other transaction(s) such Relevant Entity may use in connection with the issue of the Certificates or to hedge the Issuer's obligations under the Certificates, (c) to perform obligations in connection with, the Certificates or any contractual arrangement entered into between the Issuer and Société Générale or any Relevant Affiliate (including without limitation to hedge the Issuer's obligations under the Certificates) or (d) to hold, acquire, maintain, increase, substitute or redeem all or a substantial part of its direct or indirect shareholding in the Issuer's capital or the capital of any Relevant Affiliate or to directly or indirectly sponsor the Issuer or any Relevant Affiliate, or (iii) there is or may be a material adverse effect on a Relevant Entity in connection with the issue of the Certificates.

"Change in law" means (i) the adoption, enactment, promulgation, execution or ratification of any applicable new law, regulation or rule (including, without limitation, any applicable tax law, regulation or rule) after the Certificates have been issued, (ii) the implementation or application of any applicable law, regulation or rule (including, without limitation, any applicable tax law, regulation or rule) already in force when the Certificates have been issued but in respect of which the manner of its implementation or application was not known or unclear at the time, or (iii) the change of any applicable law, regulation or rule existing when the Certificates are issued, or the change in the interpretation or application or practice relating thereto, existing when the Certificates are issued of any applicable law, regulation or rule, by any competent court, tribunal, regulatory authority or any other entity exercising executive, legislative, judicial, taxing, regulatory or administrative powers or functions of or pertaining to government

(including any additional or alternative court, tribunal, authority or entity, to that existing when the Certificates are issued).

(b) Early Termination for Holding Limit Event. The Issuer may in its discretion and without obligation terminate the Certificates early in accordance with Condition 13(d) where a Holding Limit Event (as defined below) occurs.

For the purposes of this Condition:

"Holding Limit Event" means, assuming the investor is the Issuer and/or any of its affiliates, the Issuer together with its affiliates, in aggregate hold, an interest in the Underlying Stock, constituting or likely to constitute (directly or indirectly) ownership, control or the power to vote a percentage of any class of voting securities of the Underlying Stock, of the Underlying Stock in excess of a percentage permitted or advisable, as determined by the Issuer, for the purpose of its compliance with the Bank Holding Company Act of 1956 as amended by Section 619 of the Dodd-Frank Wall Street Reform and Consumer Protection Act (the Volcker Rule), including any requests, regulations, rules, guidelines or directives made by the relevant governmental authority under, or issued by the relevant governmental authority in connection with, such statutes.

- (c) Early Termination for other reasons. The Issuer reserves the right (such right to be exercised in the Issuer's sole and unfettered discretion and without any obligation whatsoever) to terminate the Certificates in accordance with Condition 13(d) where an event or events occur which it believes in its sole discretion should, in the context of the issue of the Certificates and the obligations of the Issuer, give rise to such termination provided that such termination (i) is considered by the Issuer not to be materially prejudicial to the interests of Certificate Holders generally (without considering the circumstances of any individual Certificate Holder or the tax or other consequences of such termination in any particular jurisdiction); or (ii) is otherwise considered by the Issuer to be appropriate and such termination is approved by the SGX-ST.
- (d) Termination. If the Issuer terminates the Certificates early, then the Issuer will give notice to the Certificate Holders in accordance with Condition 9. The Issuer will, if and to the extent permitted by applicable law, pay an amount to each Certificate Holder in respect of each Certificate held by such holder equal to the fair market value of a Certificate notwithstanding such illegality, impracticality or the relevant event less the cost to the Issuer of unwinding any underlying related hedging arrangements, all as determined by the Issuer in its sole and absolute discretion. Payment will be made in such manner as shall be notified to the Certificate Holders in accordance with Condition 9.

#### 14. Substitution of the Issuer

The Issuer may be replaced by the Guarantor or any subsidiary of the Guarantor as principal obligor in respect of the Certificates without the consent of the relevant Certificate Holders. If the Issuer determines that it shall be replaced by the Guarantor or any subsidiary of the Guarantor (the "Substituted Obligor"), it shall give at least 90 days' notice (exclusive of the day on which the notice is given and of the day on which the substitution is effected) specifying the date of the substitution, in accordance with Condition 9, to the Certificate Holders of such event and, immediately on the expiry of such notice, the Substituted Obligor shall become the principal obligor in place of the Issuer and the Certificate Holders shall thereupon cease to have any rights or claims whatsoever against the Issuer.

Upon any such substitution, all references to the Issuer in the Conditions and all agreements relating to the Certificates will be to the Substituted Obligor and the Certificates will be modified as required, and the Certificate Holders will be notified of the modified terms and conditions of such Certificates in accordance with Condition 9.

For the purposes of this Condition, it is expressly agreed that by subscribing to, acquiring or otherwise purchasing or holding the Certificates, the Certificate Holders are expressly deemed to have consented to the substitution of the Issuer by the Substituted Obligor and to the release of the Issuer from any and all obligations in respect of the Certificates and all agreements relating thereto and are expressly deemed to have accepted such substitution and the consequences thereof.

#### 15. Governing Law

The Certificates, the Master Instrument and the Master Warrant Agent Agreement or Warrant Agent Agreement will be governed by and construed in accordance with Singapore law. The Issuer and the Guarantor and each Certificate Holder (by its purchase of the Certificates) shall be deemed to have submitted for all purposes in connection with the Certificates, the Master Instrument and the Master Warrant Agent Agreement or Warrant Agent Agreement to the non-exclusive jurisdiction of the courts of Singapore. The Guarantee shall be governed by and construed in accordance with Singapore law.

#### 16. Prescription

Claims against the Issuer for payment of any amount in respect of the Certificates will become void unless made within six years of the Expiry Date and, thereafter, any sums payable in respect of such Certificates shall be forfeited and shall revert to the Issuer.

#### 17. Contracts (Rights of Third Parties) Act 2001 of Singapore

Unless otherwise provided in the Global Warrant, the Master Instrument and the Master Warrant Agent Agreement or Warrant Agent Agreement, a person who is not a party to any contracts made pursuant to the Global Warrant, the Master Instrument and the Master Warrant Agent Agreement or Warrant Agent Agreement has no rights under the Contracts (Rights of Third Parties) Act 2001 of Singapore to enforce any terms of such contracts. Except as expressly provided herein, the consent of any third party is not required for any subsequent agreement by the parties hereto to amend or vary (including any release or compromise of any liability) or terminate such contracts.

#### SUMMARY OF THE ISSUE

The following is a summary of the issue and should be read in conjunction with, and is qualified by reference to, the other information set out in this document and the Base Listing Document. Terms used in this Summary are defined in the Conditions.

Issuer: SG Issuer

Company: Tencent Holdings Limited

The Certificates: European Style Cash Settled Long Certificates relating to the Underlying

Stock

Number: 8,400,000 Certificates

Form: The Certificates will be issued subject to, and with the benefit of, a master

instrument by way of deed poll dated 16 June 2023 (the "Master Instrument") and executed by the Issuer and the Guarantor and a master warrant agent agreement dated 29 May 2017 (the "Master Warrant Agent Agreement") and made between the Issuer, the Guarantor and the

Warrant Agent.

Cash Settlement Amount: In respect of each Certificate, is the amount (if positive) equal to:

Notional Amount per Certificate x Closing Level

Denominations: Certificates are represented by a global warrant in respect of all the

Certificates.

Exercise: The Certificates may only be exercised on the Expiry Date or if the Expiry

Date is not a Business Day, the immediately preceding Business Day, in a Board Lot or integral multiples thereof. Certificate Holders will not be required to deliver an exercise notice. If the Cash Settlement Amount (less any Exercise Expenses) is positive, all Certificates will be deemed to have been automatically exercised at 10:00 a.m. (Singapore time) on the Expiry Date or if the Expiry Date is not a Business Day, the immediately preceding Business Day. The Cash Settlement Amount less the Exercise Expenses in respect of the Certificates shall be paid in the manner set out in Condition 4(c) of the Conditions. In the event the Cash Settlement Amount (less any Exercise Expenses) is zero, all Certificates shall be deemed to have expired at 10:00 a.m. (Singapore time) on the Expiry Date or if the Expiry Date is not a Business Day, the immediately preceding Business Day, and Certificate Holders shall not be entitled to receive any payment

from the Issuer in respect of the Certificates.

Exercise and Trading

Currency:

SGD

Board Lot: 100 Certificates

Transfers of Certificates: Certificates may only be transferred in Board Lots (or integral multiples

thereof). All transfers in Certificates, in the open market or otherwise, must be effected through a securities account with CDP. Title will pass upon

registration of the transfer in the records of CDP.

Listing: Application has been made to the SGX-ST for permission to deal in and

for quotation of the Certificates and the SGX-ST has agreed in principle to grant permission to deal in and for quotation of the Certificates. Issue of the Certificates is conditional on such listing being granted. It is expected that dealings in the Certificates on the SGX-ST will commence on or about

18 July 2023.

Governing Law: The laws of Singapore

Warrant Agent: The Central Depository (Pte) Limited

11 North Buona Vista Drive

#06-07 The Metropolis Tower 2

Singapore 138589

Further Issues: Further issues which will form a single series with the Certificates will be

permitted, subject to the approval of the SGX-ST.

The above summary is qualified in its entirety by reference to the detailed information appearing elsewhere in this document and the Base Listing Document.

# INFORMATION RELATING TO THE EUROPEAN STYLE CASH SETTLED LONG CERTIFICATES ON SINGLE EQUITIES

#### What are European Style Cash Settled Long Certificates on Single Equities?

European style cash settled long certificates on single equities (the "Certificates") are structured products relating to the Underlying Stock and the return on a Certificate is linked to the performance of the Leverage Strategy.

#### A) Cash Settlement Amount Payable upon the Exercise of the Certificates at Expiry

Upon the exercise of the Certificates at expiry, the Certificate Holders would be paid a Cash Settlement Amount in respect of each Certificate.

The Cash Settlement Amount, in respect of each Certificate, shall be an amount payable in the Settlement Currency equal to the Closing Level multiplied by the Notional Amount per Certificate.

The Closing Level, in respect of each Certificate, shall be an amount payable in the Settlement Currency equal to (1) divided by (2) less (3) subject to any adjustments such as (4), where:

- (1) is the Final Reference Level multiplied by the Final Exchange Rate;
- (2) is the Initial Reference Level multiplied by the Initial Exchange Rate;
- (3) is the Strike Level; and
- (4) is the Hedging Fee Factor.

If the Cash Settlement Amount (less any Exercise Expenses) is positive, all Certificates shall be deemed to have been automatically exercised and investors will receive a Cash Settlement Amount. If the Cash Settlement Amount (less any Exercise Expenses) is zero, all Certificates shall be deemed to have expired. Please refer to the section headed "Terms and Conditions of the European Style Cash Settled Long/Short Certificates on Single Equities" for further details on the calculation of the Cash Settlement Amount.

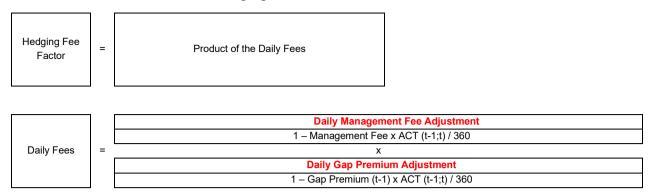
The Certificates are only suitable for investors who believe that the price of the Underlying Stock will increase and are seeking short-term leveraged exposure to the Underlying Stock.

# B) Trading the Certificates before Expiry

If the Certificate Holders want to cash out their investments in the Certificates before the expiry of the Certificates, they may sell the Certificates in the secondary market during the life of the Certificates, and would be subject to the following fees and charges:

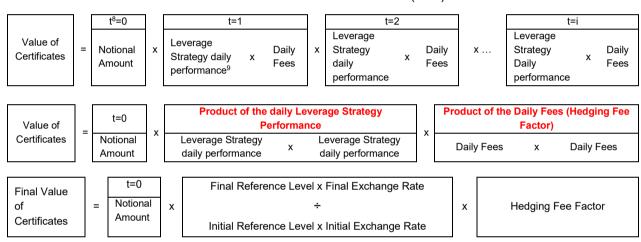
- (i) For Certificate Holders who trade the Certificates intraday: shall pay normal transaction and brokerage fees for the trading of the Certificates on the SGX-ST, and may be required to pay stamp taxes or other documentary charges in accordance with the laws and practices of the country where the Certificates are transferred; and
- (ii) For Certificate Holders who hold the Certificates overnight: in addition to the normal transaction and brokerage fees and applicable stamp taxes, would also be required to bear the Management Fee and Gap Premium as well as certain costs embedded within the Leverage Strategy including the Funding Cost and Rebalancing Cost.

#### Illustration of the Calculation of Hedging Fee Factor



#### Illustration of the Calculation of Cash Settlement Amount

Cash Settlement Amount = Final Value of Certificates - Strike Level (zero)



# Illustration of the applicable fees and charges for an intraday trading scenario

Hedging Fee is implemented overnight in the price of the Certificate. As a consequence, when trading intraday, investors will not bear any Hedging Fee.

Investors will only support bid/ask costs, which are the difference between the price at which the Designated Market Maker purchases (bid) and sells (ask) the Certificate at any point of time.

\_

<sup>&</sup>lt;sup>8</sup> "t" refers to "**Observation Date**" which means each Underlying Stock Business Day (subject to Market Disruption Event) from (and including) the Underlying Stock Business Day immediately preceding the Expected Listing Date to the Valuation Date.

<sup>9</sup> Leverage Strategy daily performance is computed as the Leverage Strategy Closing Level on Business Day (t) divided by the Leverage Strategy Closing Level on Business Day (t-1).

#### **Example of Calculation of Hedging Fee Factor and Cash Settlement Amount**

The example is purely hypothetical. We include the example to illustrate how the Certificates work, and you MUST NOT rely on them as any indication of the actual return or what the payout on the Certificates might actually be. The example also assumes a product which expires 16 days after listing date, to illustrate the daily calculation of price, costs and fees from listing date to expiry date.

Assuming an investor purchases the following Certificates at the Issue Price:

Underlying Stock: Ordinary shares of Tencent Holdings Limited

traded in HKD

Expected Listing Date: 03/07/2018

Expiry Date: 18/07/2018

Initial Reference Level: 1,000

Initial Exchange Rate: 1

Final Reference Level: 1,200

Final Exchange Rate: 1

Issue Price: 1.20 SGD

Notional Amount per Certificate: 1.20 SGD

Management Fee (p.a.): 0.40%

Gap Premium (p.a.): 7.50%

Strike Level: Zero

### **Hedging Fee Factor**

Hedging Fee Factor on the n<sup>th</sup> Underlying Stock Business Day after issuance of Certificate ("HFF (n)") is calculated as follows:

HFF(0) = 100%

On Next Calendar Day (assuming it is an Underlying Stock Business Day):

$$\text{HFF (1) = HFF (0)} \times \left(1 - \text{Management Fee} \times \frac{\text{ACT (t-1;t)}}{360}\right) \times \left(1 - \text{Gap Premium} \times \frac{\text{ACT (t-1;t)}}{360}\right)$$

HFF (1) = 
$$100\% \times \left(1 - 0.40\% \times \frac{1}{360}\right) \times \left(1 - 7.50\% \times \frac{1}{360}\right)$$

HFF (1) =  $100\% \times 99.9989\% \times 99.9792\% \approx 99.9781\%$ 

Assuming 2<sup>nd</sup> Underlying Stock Business Day falls 3 Calendar Days after 1<sup>st</sup> Underlying Stock Business Day:

$$\mathsf{HFF}\left(2\right) = \mathsf{HFF}\left(1\right) \times \left(1 - \mathsf{Management}\,\mathsf{Fee}\,\times \frac{\mathsf{ACT}\,(\mathsf{t}-1;\mathsf{t})}{360}\right) \times \left(1 - \mathsf{Gap}\,\mathsf{Premium}\,\times \frac{\mathsf{ACT}\,(\mathsf{t}-1;\mathsf{t})}{360}\right)$$

HFF (2) = 99.9781% × 
$$\left(1 - 0.40\% \times \frac{3}{360}\right)$$
 ×  $\left(1 - 7.50\% \times \frac{3}{360}\right)$ 

HFF (2) = 
$$99.9781\% \times 99.9967\% \times 99.9375\% \approx 99.9122\%$$

The same principle applies to the following Underlying Stock Business Days:

$$HFF\left(n\right) = HFF\left(n-1\right) \times \left(1 - Management \, Fee \, \times \, \frac{ACT\left(t-1;t\right)}{360}\right) \times \left(1 - Gap \, Premium \, \times \, \frac{ACT\left(t-1;t\right)}{360}\right)$$

In this example, the Hedging Fee Factor as of the Valuation Date would be equal to 99.6713% as illustrated below:

Date	HFF
3/7/2018	100.0000%
4/7/2018	99.9781%
5/7/2018	99.9561%
6/7/2018	99.9342%
9/7/2018	99.8684%
10/7/2018	99.8465%
11/7/2018	99.8246%
12/7/2018	99.8027%
13/7/2018	99.7808%
16/7/2018	99.7151%
17/7/2018	99.6932%
18/7/2018	99.6713%

#### **Cash Settlement Amount**

In this example, the Closing Level and the Cash Settlement Amount would be computed as follows:

Closing Level = [(Final Reference Level x Final Exchange Rate) / (Initial Reference Level x Initial Exchange Rate) – Strike Level] x Hedging Fee Factor

= 
$$[(1200 \times 1) / (1000 \times 1) - 0] \times 99.6713\%$$

= 119.61%

Cash Settlement Amount = Closing Level x Notional Amount per Certificate = 119.61% x 1.20 SGD

= 1.435 SGD

#### Illustration on how returns and losses can occur under different scenarios

The examples are purely hypothetical and do not take fees and charges payable by investors into consideration. The examples highlight the effect of the Underlying Stock performance on the value of the Certificates and do not take into account the possible influence of fees, exchange rates, dividends, or any other market parameters.

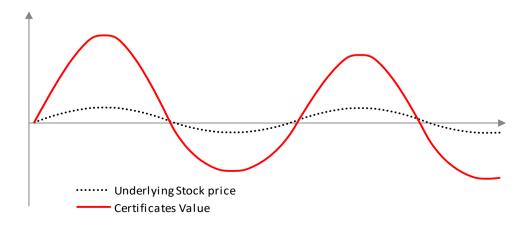
#### 1. Illustrative examples

Scenario 1 - Upward Trend



········ Underlying Stock price
Certificates Value

Scenario 3 – Volatile Market



# 2. Numerical Examples

# Scenario 1 – Upward Trend

Underlying Stock						
	Day 0	Day 1	Day 2	Day 3	Day 4	Day 5
Daily return		2.0%	2.0%	2.0%	2.0%	2.0%
Value at end of day	10,000.0	10,200.0	10,404.0	10,612.1	10,824.3	11,040.8
Accumulated Return		2.00%	4.04%	6.12%	8.24%	10.41%

Value of the Certificates						
	Day 0	Day 1	Day 2	Day 3	Day 4	Day 5
Daily return		10.0%	10.0%	10.0%	10.0%	10.0%
Price at end of day	1.20	1.32	1.45	1.60	1.76	1.93
Accumulated Return		10.00%	21.00%	33.10%	46.41%	61.05%

# Scenario 2 – Downward Trend

Underlying Stock						
	Day 0	Day 1	Day 2	Day 3	Day 4	Day 5
Daily return		-2.0%	-2.0%	-2.0%	-2.0%	-2.0%
Value at end of day	10,000.0	9,800.0	9,604.0	9,411.9	9,223.7	9,039.2
Accumulated Return		-2.00%	-3.96%	-5.88%	-7.76%	-9.61%

Value of the Certificates						
	Day 0	Day 1	Day 2	Day 3	Day 4	Day 5
Daily return		-10.0%	-10.0%	-10.0%	-10.0%	-10.0%
Price at end of day	1.20	1.08	0.97	0.87	0.79	0.71
Accumulated Return		-10.00%	-19.00%	-27.10%	-34.39%	-40.95%

# Scenario 3 – Volatile Market

Underlying Stock						
	Day 0	Day 1	Day 2	Day 3	Day 4	Day 5
Daily return		2.0%	-2.0%	2.0%	-2.0%	2.0%
Value at end of day	10,000.0	10,200.0	9,996.0	10,195.9	9,992.0	10,191.8
Accumulated Return		2.00%	-0.04%	1.96%	-0.08%	1.92%

Value of the Certificates						
	Day 0	Day 1	Day 2	Day 3	Day 4	Day 5
Daily return		10.0%	-10.0%	10.0%	-10.0%	10.0%
Price at end of day	1.20	1.32	1.19	1.31	1.18	1.29
Accumulated Return		10.00%	-1.00%	8.90%	-1.99%	7.81%

#### **Description of Air Bag Mechanism**

The Certificates integrate an "Air Bag Mechanism" which is designed to reduce exposure to the Underlying Stock during extreme market conditions.

When the Air Bag triggers, a 30-minute period starts. This period is divided into two sub-periods:

- Observation Period: during 15 minutes after the Air Bag trigger, the price of the Underlying Stock is observed and its minimum price is recorded; and
- Reset Period: after 15 minutes, the Leverage Strategy is reset using the minimum price of the
  Underlying Stock during the Observation Period as the New Observed Price. The New
  Observed Price replaces the last closing price of the Underlying Stock in order to compute the
  performance of the Leverage Strategy, 30 minutes after the Air Bag trigger.

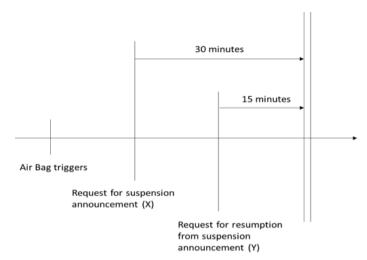
Trading of Certificates is suspended for at least 30 minutes after the Air Bag is triggered and does not take into account the mid-day break. Investors cannot sell or purchase any Certificates during this period.

#### Air Bag Mechanism timeline

Air Bag Trigger	Observation Period	Resumption of Trading
More than 45 minutes before Market Close		Trading resumes the same day between 30 and 45 minutes after Air Bag Trigger
Less than 45 minutes before Market Close and more than 15 minutes before Market Close	First 15 minutes after Air Bag Trigger	Next trading day at Market Open
15 minutes or less than 15 minutes before Market Close	From Air Bag Trigger to Market Close	

#### With Market Close defined as:

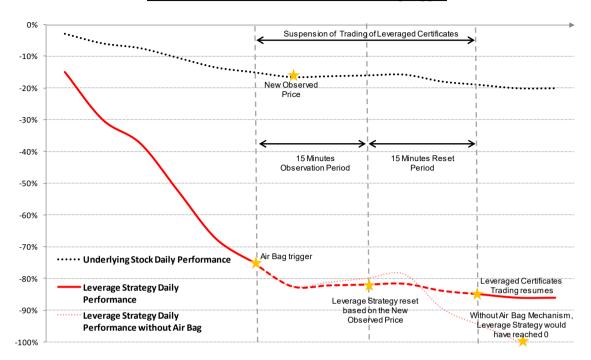
- Underlying Stock closing time with respect to the Observation Period
- The sooner between Underlying Stock closing time and SGX closing time with respect to the Resumption of Trading



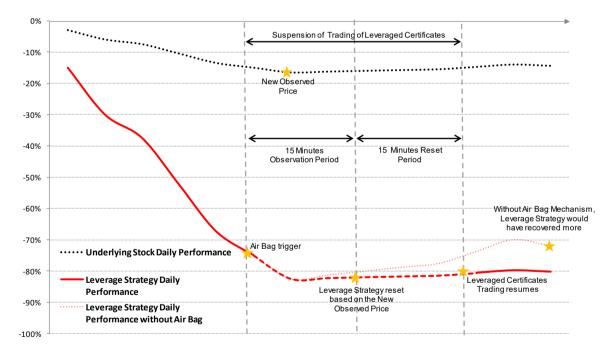
- The later between X+30 minutes or Y+15 minutes will be the earliest time the Certificates can be resumed, the next quarter-of-an-hour of which will be the scheduled resumption time of the Certificates
- If the scheduled resumption time of the Certificates is at or later than the scheduled closing time of the underlying asset, the Certificates will resume at 9 a.m. on the next SGX-ST trading day

# Illustrative examples of the Air Bag Mechanism<sup>10</sup>

#### Scenario 1 – Downward Trend after Air Bag trigger



# Scenario 2 - Upward Trend after Air Bag trigger



-

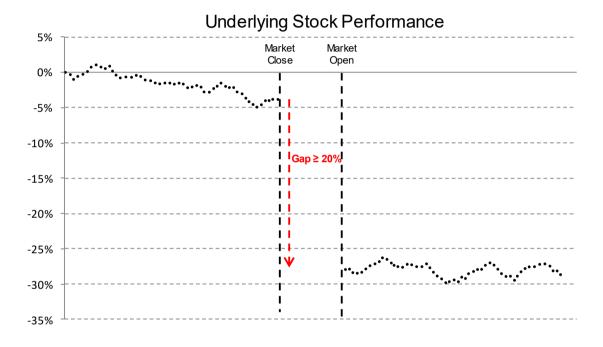
<sup>&</sup>lt;sup>10</sup> The illustrative examples are not exhaustive.

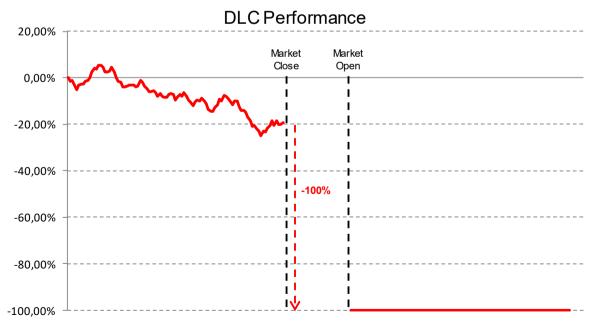
#### Scenarios where the investor may lose the entire value of the investment

The scenarios below are purely hypothetical and do not take fees and charges payable by investors into consideration. The scenarios highlight cases where the Certificates may lose 100% of their value.

#### Scenario 1 - Overnight fall of the Underlying Stock

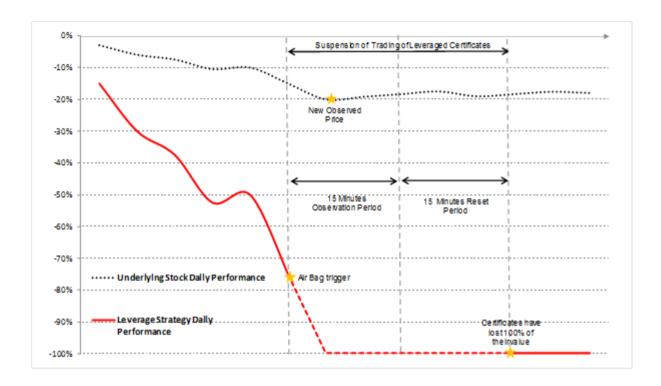
On any business day, the opening price of the Underlying Stock may be higher or lower than the closing price on the previous day. The difference between the previous closing price and the opening price of the Underlying Stock is termed a "gap". If the opening price of the Underlying Stock is 20% or more below the previous day closing price, the Air Bag Mechanism would only be triggered when the market opens (including the pre-opening session) the following day, and the Certificates would lose their entire value in such event.





#### Scenario 2 – Sharp intraday fall of the Underlying Stock

Although the Air Bag Mechanism is designed to reduce the exposure to the Underlying Stock during extreme market conditions, the Certificate can lose 100% of its value in the event the price of the Underlying Stock falls by 20% or more within the 15 minutes Observation Period compared to the reference price, being: (i) if air bag has not been previously triggered on the same day, the previous closing price of the Underlying Stock, or (ii) if one or more air bag have been previously triggered on the same day, the latest New Observed Price. The Certificates would lose their entire value in such event.



#### Examples and illustrations of adjustments due to certain corporate actions

The examples are purely hypothetical and do not take fees and charges payable by investors into consideration. The examples highlight the effect of corporate actions on the value of the Certificates and do not take into account the possible influence of fees, exchange rates, or any other market parameters.

In the case of any corporate action on the Underlying Stock, the Calculation Agent will, as soon as reasonably practical after it becomes aware of such event, determine whether such corporate action has a dilutive or concentrative effect on the theoretical value of the Underlying Stock, and if so, will (a) calculate the corresponding adjustment, if any, to be made to the elements relating to the Underlying Stock which are used to determine any settlement or payment terms under the Certificates and/or adjust at its discretion any other terms of the Certificates as it determines appropriate to preserve the economic equivalent of the obligations of the Issuer under the Certificates and (b) determine the effective date of such adjustment.

Notwithstanding the foregoing, in the event Observation Date (t) is an ex-date with respect to a corporate action related to the Underlying Stock, the Calculation Agent may, in its sole and absolute discretion, replace the  $Rfactor_t$  with respect to such Observation Date (t) by an amount computed according to the following generic formula:

$$Rfactor_{t} = \left[1 - \frac{Div_{t} + DivExc_{t} - M \times R}{S_{t-1}}\right] \times \frac{1}{1 + M}$$

This formula is provided for indicative purposes and the Calculation Agent may determine that this formula is not appropriate for certain corporate actions and may apply a different formula instead.

Such adjustment of  $Rfactor_t$  would affect the Leveraged Return, the Rebalancing Cost, and the Underlying Reference Price used to determine the Intraday Restrike Event. The Air Bag mechanism would not be triggered if the stock price falls by 15% exclusively because of the dilutive effect of a corporate action.

#### Where:

DivExc<sub>t</sub> is the amount received as an Extraordinary Dividend by a holder of existing Shares for each Share held prior to the Extraordinary Dividend, net of any applicable withholding taxes.

**M** is the number of new Share(s) (whether a whole or a fraction) per existing Share each holder thereof is entitled to subscribe or to receive (positive amount) or the number of existing Shares redeemed or canceled per existing Share (negative amount), as the case may be, resulting from the corporate action.

**R** is the subscription price per Share (positive amount) or the redemption price per Share (negative amount) including any dividends or other benefits forgone to be subscribe to or to receive (as applicable), or to redeem a Share.

#### 1. Stock split

Assuming the Underlying Stock is subject to a 1 to 2 stock split (i.e. 1 new Share for every 1 existing share):

 $S_{t-1} = $100$ 

 $S_t = $51$ 

 $Div_t = \$0$ 

 $DivExc_t = \$0$ 

M = 1 (i.e. 1 new Shares for 1 existing Share)

R = \$0 (no subscription price / redemption price)

$$Rfactor_t = \left[1 - \frac{0 + 0 - 2 \times 0}{100}\right] \times \frac{1}{1 + 1} = 50\%$$

As a consequence:

$$LR_{t-1,t} = Leverage \times \left(\frac{S_t}{S_{t-1} \times Rfactor_t} - 1\right) = 5 \times \left(\frac{51}{100 \times 50\%} - 1\right) = 10\%$$

S <sub>t-1</sub>	$S_{t-1} \times Rfactor_t$	S <sub>t</sub>	Adjusted Underlying Stock Performance
100	50	51	2%

Value of the Certificate (t-1)	Value of the Certificate (t)	Certificates' performance
		(excluding any cost and fees)
1.20	1.32	10%

In such case an Intraday Restrike Event would occur if the Underlying Stock price falls to \$42.5, which is 15% below \$50, the Underlying Stock Reference Price.

#### 2. Share Consolidation

Assuming the Underlying Stock is subject to a 2 to 1 share consolidation (i.e. 1 Share canceled for every 2 existing Shares):

$$S_{t-1} = $100$$

 $S_t = $202$ 

 $Div_t = \$0$ 

 $DivExc_t = \$0$ 

M = -0.5 (i.e. 0.5 Shares canceled for each 1 existing Share)

R = \$0 (no subscription price / redemption price)

$$Rfactor_t = \left[1 - \frac{0 + 0 - (-0.5) \times 0}{100}\right] \times \frac{1}{1 + (-0.5)} = 200\%$$

As a consequence:

$$LR_{t-1,t} = Leverage \times \left(\frac{S_t}{S_{t-1} \times Rfactor_t} - 1\right) = 5 \times \left(\frac{202}{100 \times 200\%} - 1\right) = 5\%$$

S <sub>t-1</sub>	$S_{t-1} \times Rfactor_t$	S <sub>t</sub>	Adjusted Underlying Stock Performance
100	200	202	1%

Value of the Certificate (t-1)	Value of the Certificate (t)	Certificates' performance (excluding any cost and fees)
1.20	1.26	5%

In such case an Intraday Restrike Event would occur if the Underlying Stock price falls to \$170, which is 15% below \$200, the Underlying Stock Reference Price.

#### 3. Rights Issues

Assuming there is a rights issue with respect to the Underlying Stock, with a right to receive 1 new Share for every 2 existing Shares, for a subscription price of \$40.

$$S_{t-1} = $100$$

 $S_t = $84$ 

 $Div_t = \$0$ 

 $DivExc_t = \$0$ 

R = \$40 (i.e. subscription price of \$40)

M = 0.5 (i.e. 1 new share for every 2 existing shares)

$$Rfactor_t = \left[1 - \frac{0 + 0 - 0.5 \times 40}{100}\right] \times \frac{1}{1 + 0.5} = 80\%$$

As a consequence:

$$LR_{t-1,t} = Leverage \times \left(\frac{S_t}{S_{t-1} \times Rfactor_t} - 1\right) = 5 \times \left(\frac{84}{100 \times 80\%} - 1\right) = 25\%$$

S <sub>t-1</sub>	$S_{t-1} \times Rfactor_t$	S <sub>t</sub>	Adjusted Underlying Stock Performance
100	80	84	5%

Value of the Certificate (t-1)	Value of the Certificate (t)	Certificates' performance (excluding any cost and fees)
1.20	1.50	25%

In such case an Intraday Restrike Event would occur if the Underlying Stock price falls to \$68, which is 15% below \$80, the Underlying Stock Reference Price.

#### 4. Bonus Issues

Assuming there is a bonus issue with respect to the Underlying Stock, where shareholders receive 1 bonus share for 5 existing shares:

$$S_{t-1} = $100$$

 $S_t = $85$ 

 $Div_t = \$0$ 

 $DivExc_t = \$0$ 

R = \$0

M = 0.2 (i.e. 1 new share for 5 existing shares)

$$Rfactor_{t} = \left[1 - \frac{0 + 0 - 0.2 \times 0}{100}\right] \times \frac{1}{1 + 0.2} = 83.33\%$$

As a consequence:

$$LR_{t-1,t} = Leverage \times \left(\frac{S_t}{S_{t-1} \times Rfactor_t} - 1\right) = 5 \times \left(\frac{85}{100 \times 83.33\%} - 1\right) = 10\%$$

S <sub>t-1</sub>	$S_{t-1} \times Rfactor_t$	S <sub>t</sub>	Adjusted Underlying Stock Performance
100	83.33	85	2%

Value of the Certificate (t-1)	Value of the Certificate (t)	Certificates' performar	
		(excluding any cost and fees)	
1.20	1.32	10%	

In such case an Intraday Restrike Event would occur if the Underlying Stock price falls to \$70.83, which is 15% below \$83.33, the Underlying Stock Reference Price.

#### 5. Extraordinary Dividend

Assuming there is an extraordinary dividend of \$20 (net of taxes) paid in respect of each stock.

$$S_{t-1} = $100$$

 $S_t = $84$ 

 $Div_t = \$0$ 

 $DivExc_t = $20$ 

R = \$0

M = 0

$$Rfactor_t = \left[1 - \frac{0 + 20 - 0 \times 0}{100}\right] \times \frac{1}{1 + 0} = 80\%$$

# As a consequence:

$$LR_{t-1,t} = Leverage \times \left(\frac{S_t}{S_{t-1} \times Rfactor_t} - 1\right) = 5 \times \left(\frac{84}{100 \times 80\%} - 1\right) = 25\%$$

	$S_{t-1}$	$S_{t-1} \times Rfactor_t$	S <sub>t</sub>	Adjusted Underlying Stock Performance
1	100	80	84	5%

Value of the Certificate (t-1)	Value of the Certificate (t)	Certificates' performance (excluding any cost and fees)
1.20	1.50	25%

In such case an Intraday Restrike Event would occur if the Underlying Stock price falls to \$68, which is 15% below \$80, the Underlying Stock Reference Price.

#### INFORMATION RELATING TO THE COMPANY

All information contained in this document regarding the Company, including, without limitation, its financial information, is derived from publicly available information which appears on the web-site of Hong Kong Exchanges and Clearing Limited (the "HKExCL") at http://www.hkex.com.hk and/or the Company's web-site at https://www.tencent.com/en-us/index.html. The Issuer has not independently verified any of such information.

Tencent Holdings Limited (the "Company") is an investment holding company primarily engaged in the provision of value-added (VAS) services, online advertising services, as well as FinTech and business services. The Company primarily operates through four segments. The VAS segment is mainly engaged in the provision of online games, video account live broadcast services, paid video membership services and other social network services. The Online Advertising segment is mainly engaged in media advertising, social and other advertising businesses. The FinTech and Business Services segment mainly provides commercial payment, FinTech and cloud services. The Others segment is principally engaged in the investment, production and distribution of films and television program for third parties, copyrights licensing, merchandise sales and various other activities.

The information set out in the Appendix to this document relates to the unaudited consolidated financial results of the Company and its subsidiaries for the three months ended 31 March 2023 and has been extracted and reproduced from an announcement by the Company dated 17 May 2023 in relation to the same. Further information relating to the Company may be located on the web-site of the HKExCL at <a href="http://www.hkex.com.hk">http://www.hkex.com.hk</a>.

#### INFORMATION RELATING TO THE DESIGNATED MARKET MAKER

Société Générale has been appointed the designated market maker ("**DMM**") for the Certificates. The DMM will provide competitive buy and sell quotes for the Certificates continuously during the trading hours of the SGX-ST on the following basis:

(a) Maximum bid and offer spread : (i) when the best bid price of the Certificate is

S\$10 and below: 10 ticks or S\$0.20

whichever is greater; and

(ii) when the best bid price of the Certificate is above S\$10: 5% of the best bid price of the

Certificate.

(b) Minimum quantity subject to bid and : 10,000 Certificates

offer spread

(c) Last Trading Day for Market Making : The date falling 5 Exchange Business Days

immediately preceding the Expiry Date

In addition, the DMM may not provide a quotation in the following circumstances:

(i) during the pre-market opening and five minutes following the opening of the SGX-ST on any trading day;

- (ii) if the Certificates are valueless (where the Issuer's bid price is below the minimum bid size for such securities as prescribed by the SGX-ST);
- (iii) before the Relevant Stock Exchange for the Underlying Stock has opened and after the Relevant Stock Exchange for the Underlying Stock has closed on any trading day;
- (iv) when trading in the Underlying Stock is suspended or limited in a material way for any reason, for the avoidance of doubt, the DMM is not obliged to provide quotations for the Certificates at any time when the Underlying Stock is not negotiated/traded for any reason;
- (v) where the Certificates are suspended from trading for any reason;
- (vi) market disruption events, including, without limitation, any suspension of or limitation imposed on trading (including but not limited to unforeseen circumstances such as by reason of movements in price exceeding limits permitted by the SGX-ST or any act of God, war, riot, public disorder, explosion, terrorism or otherwise) in the Underlying Stock;
- (vii) where the Issuer or the DMM faces technical problems affecting the ability of the DMM to provide bids and offer quotations;
- (viii) where the ability of the Issuer to source a hedge or unwind an existing hedge, as determined by the Issuer in good faith, is materially affected by the prevailing market conditions, and the Issuer informs the SGX-ST of its inability to do so as soon as practicable;
- (ix) in cases where the Issuer has no Certificates to sell, then the DMM will only provide the bid price;
- (x) if the stock market experiences exceptional price movement and volatility;

- (xi) when it is a public holiday in Singapore and/or Hong Kong and/or the SGX-ST and/or the HKEX are not open for dealings; and
- (xii) during the suspension of trading of Certificates after an Air Bag Mechanism has been triggered.

The last trading day on which the DMM will provide competitive quotations for the Certificates would be the fifth Exchange Business Day immediately preceding the Expiry Date.

#### SUPPLEMENTAL GENERAL INFORMATION

The information set out herein is supplemental to, and should be read in conjunction with, the information set out on page 108 of the Base Listing Document.

- Save as disclosed in this document and the Base Listing Document, neither the Issuer nor the Guarantor is involved in any legal or arbitration proceedings (including any proceedings which are pending or threatened of which the Issuer or the Guarantor is aware) which may have or have had in the previous 12 months a significant effect on the financial position of the Issuer or the Guarantor in the context of the issuance of the Certificates.
- Settlement of trades done on a normal "ready basis" on the SGX-ST generally take place on the second Business Day following the transaction. Dealing in the Certificates will take place in Board Lots in Singapore dollars. For further details on the transfer of Certificates and their exercise, please refer to the section headed "Summary of the Issue" above.
- 3. It is not the current intention of the Issuer to apply for a listing of the Certificates on any stock exchange other than the SGX-ST.
- 4. Save as disclosed in the Base Listing Document and herein, there has been no material adverse change in the financial position or prospects of the Issuer since 31 December 2022 or the Guarantor since 31 March 2023, in the context of the issuance of Certificates hereunder.
- 5. The following contracts, relating to the issue of the Certificates, have been or will be entered into by the Issuer and/or the Guarantor and may be material to the issue of the Certificates:
  - (a) the Guarantee;
  - (b) the Master Instrument; and
  - (c) the Master Warrant Agent Agreement.

None of the directors of the Issuer and the Guarantor has any direct or indirect interest in any of the above contracts.

6. The reports of the Auditors of the Issuer and the Guarantor were not prepared exclusively for incorporation into this document.

The Auditors of the Issuer and the Guarantor have no shareholding in the Issuer or the Guarantor or any of its subsidiaries, nor do they have the right (whether legally enforceable or not) to subscribe for or to nominate persons to subscribe for securities of the Issuer or the Guarantor or any of its subsidiaries.

- 7. The Certificates are not fully covered by the Underlying Stock held by Issuer or a trustee for and on behalf of the Issuer. The Issuer has appropriate risk management capabilities to manage the issue of the Certificates.
- 8. Société Générale, Singapore Branch, currently of 8 Marina Boulevard, #12-01 Marina Bay Financial Centre Tower 1, Singapore 018981, has been authorised to accept, on behalf of the Issuer and the Guarantor, service of process and any other notices required to be served on the Issuer or the Guarantor. Any notices required to be served on the Issuer or the Guarantor should be sent to Société Générale at the above address for the attention of Société Générale Legal Department.
- 9. Copies of the following documents may be inspected during usual business hours on any weekday (Saturdays, Sundays and holidays excepted) at the offices of Société Générale,

Singapore Branch at 8 Marina Boulevard, #12-01 Marina Bay Financial Centre Tower 1, Singapore 018981, during the period of 14 days from the date of this document:

- (a) the Memorandum and Articles of Association of the Issuer and the Constitutional Documents of the Guarantor;
- (b) the latest financial reports (including the notes thereto) of the Issuer;
- (c) the latest financial reports (including the notes thereto) of the Guarantor;
- (d) the Base Listing Document;
- (e) this document; and
- (f) the Guarantee.

#### PLACING AND SALE

#### General

No action has been or will be taken by the Issuer that would permit a public offering of the Certificates or possession or distribution of any offering material in relation to the Certificates in any jurisdiction where action for that purpose is required. No offers, sales or deliveries of any Certificates, or distribution of any offering material relating to the Certificates may be made in or from any jurisdiction except in circumstances which will result in compliance with any applicable laws or regulations and will not impose any obligation on the Issuer. In the event that the Issuer contemplates a placing, placing fees may be payable in connection with the issue and the Issuer may at its discretion allow discounts to placees.

Each Certificate Holder undertakes that it will inform any subsequent purchaser of the terms and conditions of the Certificates and all such subsequent purchasers as may purchase such securities from time to time shall deemed to be a Certificate Holder for the purposes of the Certificates and shall be bound by the terms and conditions of the Certificates.

## **Singapore**

This document has not been registered as a prospectus with the Monetary Authority of Singapore. Accordingly, this document and any other document or material in connection with the offer or sale, or invitation for subscription or purchase, of Certificates may not be circulated or distributed, nor may Certificates be offered or sold, or be made the subject of an invitation for subscription or purchase, whether directly or indirectly, to persons in Singapore other than pursuant to, and in accordance with the conditions of, any applicable provision of the Securities and Futures Act 2001 of Singapore.

#### **Hong Kong**

Each dealer has represented and agreed, and each further dealer appointed in respect of the Certificates and each other purchaser will be required to represent and agree, that:

- (a) it has not offered or sold and will not offer or sell in Hong Kong, by means of any document, any Certificates (except for Certificates which are a "structured product" as defined in the Securities and Futures Ordinance (Cap.571) of Hong Kong ("SFO")) other than (i) to "professional investors" as defined in the SFO and any rules made under the SFO; or (ii) in other circumstances which do not result in the document being a "prospectus", as defined in the Companies (Winding Up and Miscellaneous Provisions) Ordinance (Cap. 32) of Hong Kong ("CWUMPO") or which do not constitute an offer to the public within the meaning of the CWUMPO; and
- (b) it has not issued or had in its possession for the purposes of issue, and will not issue or have in its possession for the purposes of issue, whether in Hong Kong or elsewhere, any advertisement, invitation or document relating to the Certificates, which is directed at, or the contents of which are likely to be accessed or read by, the public of Hong Kong (except if permitted to do so under the securities laws of Hong Kong) other than with respect to Certificates which are or are intended to be disposed of only to persons outside Hong Kong or only to "professional investors" as defined in the SFO and any rules made under the SFO.

#### **European Economic Area**

Each dealer represents and agrees, and each further dealer appointed in respect of the Certificates will be required to represent and agree, that it has not offered, sold or otherwise made

available and will not offer, sell, or otherwise make available any Certificates which are the subject of the offering as contemplated by this document to any retail investor in the European Economic Area. For the purposes of this provision:

- (a) the expression "**retail investor**" means a person who is one (or more) of the following:
  - (i) a retail client as defined in point (11) of Article 4(1) of Directive 2014/65/EU (as amended, "MiFID II"); or
  - (ii) a customer within the meaning of Directive (EU) 2016/97 (as amended, the Insurance Distribution Directive), where that customer would not qualify as a professional client as defined in point (10) of Article 4(1) of MiFID II; or
  - (iii) not a qualified investor as defined in Regulation (EU) 2017/1129 (as amended and superseded, the Prospectus Regulation); and
- (b) the expression "**offer**" includes the communication in any form and by any means of sufficient information on the terms of the offer and the Certificates to be offered so as to enable an investor to decide to purchase or subscribe for the Certificates.

#### **United Kingdom**

Each dealer represents and agrees, and each further dealer appointed in respect of the Certificates will be required to represent and agree, that it has not offered, sold or otherwise made available and will not offer, sell or otherwise make available any Certificates which are the subject of the offering as contemplated by this document to any retail investor in the United Kingdom. For the purposes of this provision:

- (a) the expression "retail investor" means a person who is one (or more) of the following:
  - (i) a retail client, as defined in point (8) of Article 2 of Regulation (EU) No 2017/565 as it forms part of domestic law by virtue of the European Union (Withdrawal) Act 2018 ("EUWA"); or
  - (ii) a customer within the meaning of the provisions of the Financial Services and Markets Act, as amended (the "FSMA") and any rules or regulations made under the FSMA to implement Directive (EU) 2016/97, where that customer would not qualify as a professional client, as defined in point (8) of Article 2(1) of Regulation (EU) No 600/2014 as it forms part of domestic law by virtue of the EUWA; or
  - (iii) not a qualified investor as defined in Article 2 of Regulation (EU) 2017/1129 as it forms part of domestic law by virtue of the EUWA; and
- (b) the expression an "offer" includes the communication in any form and by any means of sufficient information on the terms of the offer and the Certificates to be offered so as to enable an investor to decide to purchase or subscribe for the Certificates.

Each dealer further represents and agrees, and each further dealer appointed in respect of the Certificates will be required to further represent and agree, that:

(a) in respect to Certificates having a maturity of less than one year: (i) it is a person whose ordinary activities involve it in acquiring, holding, managing or disposing of investments (as principal or agent) for the purposes of its business; and (ii) it has not offered or sold and will not offer or sell any Certificates other than to persons whose ordinary activities involve them in acquiring, holding, managing or disposing of investments (as principal or agent) for the purposes of their businesses or who it is reasonable to expect will acquire, hold, manage or dispose of

- investments (as principal or agent) for the purposes of their businesses where the issue of the Certificates would otherwise constitute a contravention of Section 19 of the FSMA by the Issuer;
- (b) it has only communicated or caused to be communicated and will only communicate or cause to be communicated an invitation or inducement to engage in investment activity (within the meaning of section 21 of the FSMA) received by it in connection with the issue or sale of any Certificates in circumstances in which section 21(1) of the FSMA does not apply to the Issuer or the Guarantor; and
- (c) it has complied and will comply with all applicable provisions of the FSMA with respect to anything done by it in relation to any Certificates in, from or otherwise involving the United Kingdom.

#### **United States**

The Certificates and the Guarantee have not been and will not be registered under the United States Securities Act of 1933, as amended (the "Securities Act") or any state securities law, and trading in the Certificates has not been approved by the United States Commodity Futures Trading Commission (the "CFTC") under the United States Commodity Exchange Act of 1936, as amended (the "Commodity Exchange Act") and the Issuer has not been and will not be registered as an investment company under the United States Investment Company Act of 1940, as amended, and the rules and regulations thereunder. None of the Securities and Exchange Commission, any state securities commission or regulatory authority or any other United States, French or other regulatory authority has approved or disapproved of the Certificates or the Guarantee or passed upon the accuracy or adequacy of this document. Accordingly, Certificates, or interests therein, may not at any time be offered, sold, resold, traded, pledged, exercised, redeemed, transferred or delivered, directly or indirectly, in the United States or to, or for the account or benefit of, U.S. persons, nor may any U.S. person at any time trade, own, hold or maintain a position in the Certificates or any interests therein. In addition, in the absence of relief from the CFTC, offers, sales, re-sales, trades, pledges, exercises, redemptions, transfers or deliveries of Certificates, or interests therein, directly or indirectly, in the United States or to, or for the account or benefit of, U.S. persons, may constitute a violation of United States law governing commodities trading and commodity pools. Consequently, any offer, sale, resale, trade, pledge, exercise, redemption, transfer or delivery made, directly or indirectly, within the United States or to, or for the account or benefit of, a U.S. person will not be recognised.

Each dealer has represented and agreed, and each further dealer will be required to represent and agree, that it has not and will not at any time offer, sell, resell, trade, pledge, exercise, redeem, transfer or deliver, directly or indirectly, Certificates in the United States or to, or for the account or benefit of, any U.S. person or to others for offer, sale, resale, trade, pledge, exercise, redeem, transfer or delivery, directly or indirectly, in the United States or to, or for the account or benefit of, any such U.S. person. Any person purchasing Certificates of any tranches must agree with the relevant dealer or the seller of such Certificates that (i) it is not a U.S. Person, (ii) it will not at any time offer, sell, resell, trade, pledge, exercise, redeem, transfer or deliver, directly or indirectly, any Certificates in the United States or to, or for the account or benefit of, any U.S. person or to others for offer, sale, resale, trade, pledge, exercise, redemption, transfer or delivery, directly or indirectly, in the United States or to, or for the account or benefit of, any U.S. person, and (iii) it is not purchasing any Certificates, directly or indirectly, in the United States or for the account or benefit of any U.S. person.

Exercise or otherwise redemption of Certificates will be conditional upon certification that each person exercising or otherwise redeeming a Certificate is not a U.S. person or in the United States and that the Certificate is not being exercised or otherwise redeemed on behalf of a U.S. person. No payment will be made to accounts of holders of the Certificates located in the United States.

As used in the preceding paragraphs, the term "United States" includes the territories, the possessions and all other areas subject to the jurisdiction of the United States of America, and the term "U.S. person" means any person who is (i) a U.S. person as defined under Regulation S under the Securities Act, (ii) a U.S. person as defined in paragraph 7701(a)(30) of the Internal Revenue Code of 1986, or (iii) a person who comes within any definition of U.S. person for the purposes of the United States Commodity Exchange Act of 1936, as amended (the "CEA") or any rules thereunder of the CFTC (the "CFTC Rules"), guidance or order proposed or issued under the CEA (for the avoidance of doubt, any person who is not a "Non-United States person" defined under CFTC Rule 4.7(a)(1)(iv), but excluding, for purposes of subsection (D) thereof, the exception for qualified eligible persons who are not "Non-United States persons", shall be considered a U.S. person).

#### **APPENDIX**

# REPRODUCTION OF THE UNAUDITED CONSOLIDATED FINANCIAL RESULTS FOR THE THREE MONTHS ENDED 31 MARCH 2023 OF TENCENT HOLDINGS LIMITED AND ITS SUBSIDIARIES

The information set out below is a reproduction of the unaudited consolidated financial results of the Company and its subsidiaries for the three months ended 31 March 2023 and has been extracted and reproduced from an announcement by the Company dated 17 May 2023 in relation to the same.

Hong Kong Exchanges and Clearing Limited and The Stock Exchange of Hong Kong Limited take no responsibility for the contents of this announcement, make no representation as to its accuracy or completeness and expressly disclaim any liability whatsoever for any loss howsoever arising from or in reliance upon the whole or any part of the contents of this announcement.

# Tencent 腾讯 TENCENT HOLDINGS LIMITED 騰訊控股有限公司

(Incorporated in the Cayman Islands with limited liability)

(Stock Code: 700)

# ANNOUNCEMENT OF THE RESULTS FOR THE THREE MONTHS ENDED 31 MARCH 2023

The Board is pleased to announce the unaudited consolidated results of the Group for the three months ended 31 March 2023. The Interim Financial Information of the Group has been reviewed by the Auditor in accordance with International Standard on Review Engagements 2410 "Review of interim financial information performed by the independent auditor of the entity" issued by the International Auditing and Assurance Standards Board, and by the Audit Committee.

#### FINANCIAL PERFORMANCE HIGHLIGHTS

# Unaudited Three months ended

	THE HORIZON CHACK				
	Year-			Quarter-	
	31 March	31 March	on-year	31 December	on-quarter
	2023	2022	change	2022	change
	(RMB in millions, unless specified)				
Revenues	149,986	135,471	11%	144,954	3%
Gross profit	68,182	57,074	19%	61,822	10%
Operating profit	40,429	37,217	9%	116,829	-65%
Profit for the period	26,394	23,733	11%	106,904	-75%
Profit attributable to equity					
holders of the Company	25,838	23,413	10%	106,268	-76%
EPS (RMB per share)					
– basic	2.725	2.455	11%	11.173	-76%
- diluted	2.639	2.404	10%	10.977	-76%
Non-IFRS operating profit	48,389	36,538	32%	39,426	23%
Non-IFRS profit attributable to					
equity holders of the Company	32,538	25,545	27%	29,711	10%
Non-IFRS EPS (RMB per share)					
– basic	3.431	2.678	28%	3.124	10%
- diluted	3.353	2.620	28%	3.042	10%

#### **OPERATING INFORMATION**

	As at	As at	Year-	As at	Quarter-
	31 March	31 March	on-year	31 December	on-quarter
	2023	2022	change	2022	change
		(in millio	ns, unless spe	ecified)	
Combined MAU of Weixin					
and WeChat	1,319	1,288	2%	1,313	stable
Mobile device MAU of QQ	597	564	6%	572	4%
Fee-based VAS registered					
subscriptions	226	239	-5%	234	-3%

#### **BUSINESS REVIEW AND OUTLOOK**

During the first quarter of 2023, we achieved solid revenue growth as our payment volumes benefitted from, and facilitated, domestic consumption recovery, our games revenue improved, and our advertising revenue sustained rapid growth. Our non-IFRS net profit increased at a faster pace, reflecting a positive revenue mix shift, operational efficiencies, and an easy base period. We are investing in our AI capabilities and cloud infrastructure to embrace the opportunities brought by foundation models, and expect AI to be a growth multiplier that enables us to better serve our users, customers, and society at large. Below are some highlights from our key products and business lines during the reporting period:

#### Communications and Social Networks

Within Weixin, Video Accounts consumption continued to grow with rapid increases in time spent and video views. We are nurturing the creator community for Video Accounts by upgrading onboarding support with greater traffic incentives, wider creator coverage and more effective content creator tools. In addition, we have enhanced the eCommerce infrastructure, enabling creators to benefit from sales commissions associated with eCommerce transactions. The Video Accounts creator community is increasingly vibrant: the number of daily active creators and daily video uploads more than doubled year-on-year while the number of creators with over 10,000 followers more than tripled year-on-year.

For QQ, we deployed a new architecture to optimise development efficiency, strengthen security and improve graphical experience. This new architecture will significantly enhance future product deployments of QQ across multiple platforms.

# Digital Content

Long-form video subscriptions decreased 9% year-on-year to 113 million while subscription revenue decreased 6% year-on-year, primarily due to delayed content releases. We are enhancing our content to cater to evolving user demands. In April 2023, we released a self-commissioned drama series, The Long Season, which became the highest-rated domestic drama series in the past five years, according to the Douban review aggregation website<sup>1</sup>. We are extending our collaboration with short-form video services to expand our long-form content popularity and capture more monetisation opportunities. Music subscription revenue grew 30% year-on-year as we upgraded the listening experience and strengthened cooperation with labels and artists, enhancing user engagement and paying propensity.

#### Domestic Games

As a result of our continued and dedicated Minor protection program, Minors contributed 0.4% of total time spent and 0.7% of total gross receipts for our domestic games during the first quarter of 2023, down by 96% and 90% respectively from the same period three years ago.

We resumed revenue growth as several of our most popular games delivered robust performances. Honour of Kings released ShanHaiJing-themed outfits with targeted marketing programs, generating record-high gross receipts in the first quarter of 2023. CrossFire PC, a game we operated since 2008, attracted returning players with promotions targeting Internet cafes. CrossFire Mobile, which we released in 2015, added popular content based on a virtual idol group created for the game. Both CrossFire PC and CrossFire Mobile achieved record-high gross receipts in the first quarter of 2023.

Our recently launched game titles in high potential genres also reached new milestones. Fight of the Golden Spatula, an auto-battler game we released in 2021, increased gross receipts by more than 30% year-on-year in the first quarter of 2023, and achieved a record-high average DAU of over 10 million in April 2023. Arena Breakout, an extraction shooter game we released in July 2022, grew and attained record-high DAU and gross receipts in the first quarter of 2023.

#### International Games

VALORANT increased MAU year-on-year with the release of a new map and a new agent. The game's gross receipts increased by more than 30% year-on-year in the first quarter of 2023, driven by popular Japan-themed and alien-themed weapon items.

<sup>&</sup>lt;sup>1</sup> As of 16 May 2023

PUBG Mobile resumed sequential growth in DAU, benefitting from new combat features and enhanced player-versus-player gameplay. We introduced a map editing tool to facilitate user-generated content, enhancing user engagement and longevity.

Our subsidiary Miniclip launched Triple Match 3D in April 2022, which became a breakout success in the highly competitive match game genre. Leveraging creative gameplay and effective user acquisition, Triple Match 3D is the only title released within the last two years that is ranked among the top 10 games in the genre<sup>2</sup>.

## Online Advertising

We upgraded our machine learning advertising platform to incorporate our deep-learning model and standard product unit (SPU) database, delivering better targeting and higher conversions for advertisers.

Video Accounts attracted new advertisers and incremental spending from existing advertisers. Video Accounts' average eCPM sustained at a premium level versus those of other short-form video platforms, reflecting advertisers' recognition of our capability to route video views to Mini Program transactions within the Weixin app.

For our mobile ad network, on the supply side, we increased advertising inventory in high-conversion-rate properties, such as smart phone manufacturers' apps, while on the demand side, we attracted higher spending from ROI-focused advertisers, such as eCommerce platforms.

## FinTech

Growth in commercial payment activities improved significantly. Offline commercial payment activities rebounded more sharply than online commercial payment, benefitting from people going out-and-about.

## Cloud and Other Business Services

Business Services year-on-year revenue growth turned positive with notable increase in gross margin in the first quarter of 2023. Our Smart Transportation solutions are assisting the digitalisation of large-scale transportation projects. For example, we leveraged our expertise in areas such as cloud infrastructure, digital map and 3D rendering technologies for smart highway projects in Sichuan and metro systems in Guangzhou. The initial monetisation of technology support fee for live streaming eCommerce transactions also contributed to the revenue growth.

Source: Top 10 match games by gross receipts in 1Q2023, according to data.ai

## MANAGEMENT DISCUSSION AND ANALYSIS

## First Quarter of 2023 Compared to First Quarter of 2022

The following table sets forth the comparative figures for the first quarter of 2023 and the first quarter of 2022:

	Unaudited Three months ended		
	31 March 2023 (RMB in	31 March 2022	
	(TUVID III	1111110113)	
Revenues	149,986	135,471	
Cost of revenues	(81,804)	(78,397)	
Gross profit	68,182	57,074	
Interest income	2,963	1,737	
Other gains/(losses), net	944	13,133	
Selling and marketing expenses	(7,018)	(8,058)	
General and administrative expenses	(24,642)	(26,669)	
Operating profit	40,429	37,217	
Finance costs, net	(2,650)	(1,935)	
Share of profit/(loss) of associates and joint ventures, net	80	(6,280)	
Profit before income tax	37,859	29,002	
Income tax expense	(11,465)	(5,269)	
Profit for the period	26,394	23,733	
Attributable to:			
Equity holders of the Company	25,838	23,413	
Non-controlling interests	556	320	
	26,394	23,733	
Non-IFRS operating profit	48,389	36,538	
Non-IFRS profit attributable to equity holders			
of the Company	32,538	25,545	

*Revenues*. Revenues increased by 11% year-on-year to RMB150 billion for the first quarter of 2023. The following table sets forth our revenues by line of business for the first quarter of 2023 and the first quarter of 2022:

	Unaudited					
		Three mon	nths ended			
	31 Mai	<b>Sarch 2023</b> 31 Ma		rch 2022		
		% of total		% of total		
	Amount	revenues	Amount	revenues		
	(RMB in millions, unless specified)					
VAS	79,337	53%	72,738	54%		
Online Advertising	20,964	14%	17,988	13%		
FinTech and Business Services	48,701	32%	42,768	32%		
Others	984	1%	1,977	1%		
Total revenues	149,986	100%	135,471	100%		

- Revenues from VAS increased by 9% to RMB79.3 billion for the first quarter of 2023 on a year-on-year basis. International Games revenues increased by 25% to RMB13.2 billion, or up 18% excluding the impact of currency fluctuations, driven by the strong performance of recently launched GODDESS OF VICTORY: NIKKE and Triple Match 3D, as well as the robust growth of VALORANT. Domestic Games revenues grew by 6% to RMB35.1 billion, with increased revenues from established titles such as Honour of Kings, DnF and CrossFire Mobile, as well as recently launched title Arena Breakout. Social Networks revenues increased by 6% to RMB31 billion, driven by in-game virtual item sales and our music subscription service.
- Revenues from Online Advertising increased by 17% to RMB21 billion for the first quarter of 2023 on a year-on-year basis, driven by the addition of Video Accounts as a new advertising revenue stream, growth in advertising activities within Mini Programs and the recovery of our mobile ad network. Most industry categories experienced year-on-year growth in ad spend, which we attribute to the consumption recovery in China, amplified by our enhanced advertising infrastructure. Large eCommerce platforms increasingly recognised our services as a key user acquisition channel and increased their ad spend with us.

Revenues from FinTech and Business Services increased by 14% year-on-year to RMB48.7 billion for the first quarter of 2023. FinTech Services year-on-year growth accelerated versus the fourth quarter of 2022, primarily driven by the recovery of commercial payment activities due to a consumption rebound in China. Business Services revenues returned to positive year-on-year growth during this period, due to increased sales of certain cloud services, as well as initial revenues generated via technology support fee related to live streaming eCommerce transactions within Video Accounts.

Cost of revenues. Cost of revenues increased by 4% to RMB81.8 billion for the first quarter of 2023 on a year-on-year basis, driven by higher transaction costs associated with FinTech services, increased channel and distribution costs, and content costs, which were partially offset by lower bandwidth and server costs due to technology optimisation. As a percentage of revenues, cost of revenues decreased to 55% for the first quarter of 2023 from 58% for the first quarter of 2022. This decline was due to the growth rebound of certain high-margin business lines, the launch of new revenue-generating services such as Video Accounts, and cost optimisation and efficiency improvement efforts, which led to high revenue growth with low incremental costs. The following table sets forth our cost of revenues by line of business for the first quarter of 2023 and the first quarter of 2022:

	Unaudited				
		Three mon	nths ended		
	31 Mar	rch 2023	31 Mar	ch 2022	
		% of		% of	
			segment		
	Amount	revenues	Amount	revenues	
	(R)	MB in millions	, unless specifi	ied)	
VAC	26 500	1601	26.055	5007	
VAS	36,598	46%	36,055	50%	
Online Advertising	12,225	58%	11,394	63%	
FinTech and Business Services	31,900	66%	29,269	68%	
Others	1,081	110%	1,679	85%	
Total cost of revenues	81,804	<u>-</u>	78,397		

- Cost of revenues for VAS increased by 2% year-on-year to RMB36.6 billion for the first quarter of 2023, reflecting higher channel and distribution costs and content costs related to games.
- Cost of revenues for Online Advertising increased by 7% year-on-year to RMB12.2 billion for the first quarter of 2023, primarily due to higher channel and distribution costs resulting from the recovery of our mobile ad network.
- Cost of revenues for FinTech and Business Services increased by 9% year-on-year to RMB31.9 billion for the first quarter of 2023, primarily due to higher transaction costs arising from increased commercial payment activities, partially offset by optimised operating costs including bandwidth and server costs related to Business Services.

Other gains/(losses), net. We recorded net other gains of RMB0.9 billion for the first quarter of 2023.

Selling and marketing expenses. Selling and marketing expenses decreased by 13% to RMB7 billion for the first quarter of 2023 on a year-on-year basis, reflecting disciplined spending on marketing activities. As a percentage of revenues, selling and marketing expenses decreased to 5% for the first quarter of 2023 from 6% for the first quarter of 2022.

*General and administrative expenses*. General and administrative expenses decreased by 8% to RMB24.6 billion for the first quarter of 2023 on a year-on-year basis, primarily due to a reduction in staff costs, including those related to share-based compensation.

*Finance costs, net.* Net finance costs increased by 37% to RMB2.6 billion for the first quarter of 2023, mainly due to higher interest expenses.

Share of profit/(loss) of associates and joint ventures, net. We recorded share of profits of associates and joint ventures of RMB0.1 billion for the first quarter of 2023, compared to share of losses of RMB6.3 billion for the first quarter of 2022. Non-IFRS share of losses of associates and joint ventures improved to RMB0.1 billion for the first quarter of 2023 from losses of RMB2.2 billion for the first quarter of 2022, mainly due to increased profitability of certain domestic associates driven by their revenue growth and cost optimisation measures.

*Income tax expense*. Income tax expense rose by 118% year-on-year to RMB11.5 billion for the first quarter of 2023, driven by pre-tax profit growth, an increased provision for withholding tax, and a one-time adjustment for deferred taxes related to an overseas subsidiary.

*Profit attributable to equity holders of the Company*. Profit attributable to equity holders of the Company increased by 10% to RMB25.8 billion for the first quarter of 2023 on a year-on-year basis. Non-IFRS profit attributable to equity holders of the Company increased by 27% to RMB32.5 billion for the first quarter of 2023.

## First Quarter of 2023 Compared to Fourth Quarter of 2022

The following table sets forth the comparative figures for the first quarter of 2023 and the fourth quarter of 2022:

	Unaudited Three months ended		
	31 March 2023	31 December 2022	
	(RMB i	n millions)	
Revenues	149,986	144,954	
Cost of revenues	(81,804)	(83,132)	
Gross profit	68,182	61,822	
Interest income	2,963	2,582	
Other gains/(losses), net	944	85,854	
Selling and marketing expenses	(7,018)	(6,115)	
General and administrative expenses	(24,642)	(27,314)	
Operating profit	40,429	116,829	
Finance costs, net	(2,650)	(3,658)	
Share of profit/(loss) of associates and joint ventures, net	80	(1,692)	
Profit before income tax	37,859	111,479	
Income tax expense	(11,465)	(4,575)	
Profit for the period	26,394	106,904	
Attributable to:			
Equity holders of the Company	25,838	106,268	
Non-controlling interests	556	636	
<u>-</u>	26,394	106,904	
Non-IFRS operating profit	48,389	39,426	
Non-IFRS profit attributable to equity holders			
of the Company	32,538	29,711	

*Revenues*. Revenues increased by 3% to RMB150 billion for the first quarter of 2023 on a quarter-on-quarter basis.

- Revenues from VAS increased by 13% to RMB79.3 billion. International Games revenues decreased by 5% to RMB13.2 billion due to negative seasonality following the holiday period in December. Domestic Games revenues rose by 26% to RMB35.1 billion, driven by positive seasonality during the Chinese New Year period. Notably, games such as Honour of Kings, CrossFire Mobile, DnF and PeaceKeeper Elite witnessed a robust sequential upturn in their revenues. Social Networks revenues increased by 8% to RMB31 billion, primarily attributable to higher in-game virtual item sales.
- Revenues from Online Advertising decreased by 15% to RMB21 billion, reflecting sequentially negative advertising seasonality due to the Chinese New Year period.
- Revenues from FinTech and Business Services increased by 3% to RMB48.7 billion, with higher FinTech revenues driven by a resurgence in offline commercial payment activities, partially offset by lower Business Services revenues due to seasonally fewer cloud project deployments versus the year-end period.

Cost of revenues. Cost of revenues decreased by 2% to RMB81.8 billion for the first quarter of 2023 on a quarter-on-quarter basis, reflecting reduced content costs and lower bandwidth and server costs, partially offset by increased channel and distribution costs and FinTech transaction costs. As a percentage of revenues, cost of revenues decreased to 55% for the first quarter of 2023 from 57% for the fourth quarter of 2022.

- Cost of revenues for VAS increased by 4% to RMB36.6 billion for the first quarter of 2023, due to higher channel and distribution costs related to games.
- Cost of revenues for Online Advertising decreased by 11% to RMB12.2 billion for the first quarter of 2023, mainly due to reduced content costs and lower bandwidth and server costs.
- Cost of revenues for FinTech and Business Services increased by 2% to RMB31.9 billion for the first quarter of 2023, primarily due to the resurgence in commercial payment activities, which resulted in higher FinTech transaction costs.

*Selling and marketing expenses*. Selling and marketing expenses increased by 15% to RMB7 billion for the first quarter of 2023 on a quarter-on-quarter basis.

General and administrative expenses. General and administrative expenses decreased by 10% to RMB24.6 billion for the first quarter of 2023 on a quarter-on-quarter basis, mainly due to reduced staff costs.

Share of profit/(loss) of associates and joint ventures, net. We recorded share of profits of associates and joint ventures of RMB0.1 billion for the first quarter of 2023, compared to share of losses of RMB1.6 billion for the fourth quarter of 2022. Non-IFRS share of losses of associates and joint ventures was RMB0.1 billion for the first quarter of 2023, compared to non-IFRS share of profits of RMB3.1 billion for the fourth quarter of 2022. The sequential change was due to certain investees experiencing fourth quarter peak seasonality for eCommerce activity and profitability.

*Profit attributable to equity holders of the Company*. Profit attributable to equity holders of the Company decreased by 76% to RMB25.8 billion for the first quarter of 2023 on a quarter-on-quarter basis. Non-IFRS profit attributable to equity holders of the Company increased by 10% to RMB32.5 billion for the first quarter of 2023, driven by the growth rebound of certain high-margin business lines, emerging revenue streams such as Video Accounts advertising and eCommerce monetisation, and improved efficiency.

## **Other Financial Information**

## **Unaudited Three months ended**

<b>31 March</b> 31 E	December	31 March
2023	2022	2022
(RMB in millio	ons, unless s	pecified)

EBITDA (a)	52,656	44,002	38,283
Adjusted EBITDA (a)	57,811	49,606	46,102
Adjusted EBITDA margin (b)	39%	34%	34%
Interest and related expenses	2,800	2,826	2,103
Net cash/(debt) (c)	31,508	(14,832)	(11,035)
Capital expenditures (d)	4,411	5,651	6,971

#### Note:

- (a) EBITDA is calculated as operating profit minus interest income and other gains/(losses), net, and adding back depreciation of property, plant and equipment, investment properties as well as right-of-use assets, and amortisation of intangible assets and land use rights. Adjusted EBITDA is calculated as EBITDA plus equity-settled share-based compensation expenses.
- (b) Adjusted EBITDA margin is calculated by dividing Adjusted EBITDA by revenues.
- (c) Net cash/(debt) represents period end balance and is calculated as cash and cash equivalents, plus term deposits and others, minus borrowings and notes payable.
- (d) Capital expenditures consist of additions (excluding business combinations) to property, plant and equipment, construction in progress, investment properties, land use rights and intangible assets (excluding video and music content, game licences and other content).

The following table reconciles our operating profit to our EBITDA and Adjusted EBITDA for the periods presented:

	Unaudited			
	Three	months end	ed	
	<b>31 March</b> 31	December	31 March	
	2023	2022	2022	
	(RMB in mil	lions, unless s	pecified)	
Operating profit	40,429	116,829	37,217	
Adjustments:				
Interest income	(2,963)	(2,582)	(1,737)	
Other (gains)/losses, net	(944)	(85,854)	(13,133)	
Depreciation of property, plant and				
equipment and investment properties	5,073	5,160	5,686	
Depreciation of right-of-use assets	1,599	1,718	1,636	
Amortisation of intangible assets and				
land use rights	9,462	8,731	8,614	
EBITDA	52,656	44,002	38,283	
Equity-settled share-based compensation	5,155	5,604	7,819	
Adjusted EBITDA	57,811	49,606	46,102	

## **Non-IFRS Financial Measures**

To supplement the consolidated results of the Group prepared in accordance with IFRS, certain additional non-IFRS financial measures (in terms of operating profit, operating margin, profit for the period, net margin, profit attributable to equity holders of the Company, basic EPS and diluted EPS) have been presented in this announcement. These unaudited non-IFRS financial measures should be considered in addition to, not as a substitute for, measures of the Group's financial performance prepared in accordance with IFRS. In addition, these non-IFRS financial measures may be defined differently from similar terms used by other companies.

The Company's management believes that the non-IFRS financial measures provide investors with useful supplementary information to assess the performance of the Group's core operations by excluding certain non-cash items and certain impact of investment-related transactions. In addition, non-IFRS adjustments include relevant non-IFRS adjustments for the Group's major associates based on available published financials of the relevant major associates, or estimates made by the Company's management based on available information, certain expectations, assumptions and premises.

The following tables set forth the reconciliations of the Group's non-IFRS financial measures for the first quarter of 2023 and 2022, the fourth quarter of 2022 to the nearest measures prepared in accordance with IFRS:

				Unaudited thre	ee months ended 3	1 March 2023			
					Adjustments				
	As reported	Share-based compensation (a)	Net (gains)/ losses from investee companies (b)	Amortisation of intangible assets (c) (RMB in	Impairment provisions/ (reversals) (d) millions, unless sp	SSV & CPP (e) Decified)	Others (f)	Income tax effects (g)	Non-IFRS
Operating profit	40,429	5,844	(658)	998	241	1,526	9		48,389
Operating profit  Profit for the period	26,394	7,313	(5,224)	2,271	1,862	1,526	9	(706)	33,445
Profit attributable to equity holders EPS (RMB per share)	25,838	7,094	(5,224)	2,098	1,852	1,526	9	(655)	32,538
<ul><li>basic</li><li>diluted</li></ul>	2.725 2.639								3.431 3.353
Operating margin Net margin	27% 18%								32% 22%
				Unaudited three	months ended 31 I	December 2022			
			Net (gains)/						
	As	Share-based	losses from investee	Amortisation of intangible	Impairment provisions/	SSV &	Od	Income tax	N JEDO
	reported	compensation (a)	companies (b)	assets (c)	(reversals) (d)	CPP (e)	Others (f)	effects (g)	Non-IFRS
		(**)	(0)		millions, unless sp		(+)	(8)	
Operating profit	116,829	5,680	(107,945)	1,241	22,007	1,600	14	_	39,426
Profit for the period Profit attributable	106,904	7,217	(107,955)	2,601	23,700	1,600	206	(3,717)	30,556
to equity holders EPS (RMB per share)	106,268	7,124	(107,928)	2,420	23,693	1,600	206	(3,672)	29,711
– basic	11.173								3.124
- diluted	10.977								3.042
Operating margin Net margin	81% 74%								27% 21%
1.00 111015111	, 170								21/0

					Adjustments				
			Net (gains)/						
			losses from	Amortisation	Impairment				
	As	Share-based	investee	of intangible	provisions/	SSV &		Income tax	
	reported	compensation	companies	assets	(reversals)	CPP	Others	effects	Non-IFRS
		(a)	(b)	(c)	(d)	(e)	(f)	(g)	
				(RMB in	millions, unless sp	pecified)			
Operating profit	37,217	8,136	(18,559)	1,388	7,003	1,348	5	-	36,538
Profit for the period	23,733	9,635	(18,552)	3,163	7,832	1,348	5	(868)	26,296
Profit attributable									
to equity holders	23,413	9,452	(18,542)	2,857	7,827	1,348	5	(815)	25,545
EPS (RMB per share)									
– basic	2.455								2.678
- diluted	2.404								2.620
Operating margin	27%								27%
Net margin	18%								19%

### Note:

- (a) Including put options granted to employees of investee companies on their shares and shares to be issued under investee companies' share-based incentive plans which can be acquired by the Group, and other incentives
- (b) Including net (gains)/losses on deemed disposals/disposals of investee companies, fair value changes arising from investee companies, and other expenses in relation to equity transactions of investee companies
- (c) Amortisation of intangible assets resulting from acquisitions
- (d) Mainly including impairment provisions/(reversals) for associates, joint ventures, goodwill and other intangible assets arising from acquisitions
- (e) Mainly including donations and expenses incurred for the Group's SSV & CPP initiatives
- (f) Mainly including non-recurring compliance-related costs and expenses incurred for certain litigation settlements of the Group and/or arising from investee companies
- (g) Income tax effects of non-IFRS adjustments

## **Liquidity and Financial Resources**

Our cash and debt positions as at 31 March 2023 and 31 December 2022 were as follows:

	Unaudited 31 March	Audited 31 December
	2023	2022
	(RMB in	n millions)
Cash and cash equivalents	153,328	156,739
Term deposits and others	217,213	162,792
	370,541	319,531
Borrowings	(192,329)	(175,248)
Notes payable	(146,704)	(159,115)
Net cash/(debt)	31,508	(14,832)

As at 31 March 2023, the Group had net cash of RMB31.5 billion, compared to net debt of RMB14.8 billion as at 31 December 2022. The sequential improvement was mainly due to strong free cash flow generation.

For the first quarter of 2023, the Group generated free cash flow of RMB51.8 billion. This was a result of net cash flow generated from operating activities of RMB62.3 billion, partly offset by payments for capital expenditures of RMB4.6 billion, payments for media content of RMB4.4 billion, and payments for lease liabilities of RMB1.5 billion.

As at 31 March 2023, the fair value of our shareholdings<sup>3</sup> in listed investee companies (excluding subsidiaries) was RMB472.8 billion, and the carrying value of our unlisted investments was RMB332.5 billion.

<sup>&</sup>lt;sup>3</sup> Including those held via special purpose vehicles, on an attributable basis.

## FINANCIAL INFORMATION

# CONSOLIDATED INCOME STATEMENT FOR THE THREE MONTHS ENDED 31 MARCH 2023

	Unaudited			
		Three months en 2023		
	Note	2023 RMB'Million	2022 RMB'Million	
	Note	KIVID IVIIIIOII	KIVID IVIIIIIOII	
Revenues				
Value-added Services		79,337	72,738	
Online Advertising		20,964	17,988	
FinTech and Business Services		48,701	42,768	
Others		984	1,977	
	2	149,986	135,471	
Cost of revenues	4	(81,804)	(78,397)	
Cwass profit		60 102	57.074	
Gross profit		68,182	57,074	
Interest income		2,963	1,737	
Other gains/(losses), net	3	944	13,133	
Selling and marketing expenses	4	(7,018)	(8,058)	
General and administrative expenses	4	(24,642)	(26,669)	
Operating profit		40,429	37,217	
Finance costs, net		(2,650)	(1,935)	
Share of profit/(loss) of associates and				
joint ventures, net	5	80	(6,280)	
Profit before income tax		37,859	29,002	
Income tax expense	6	(11,465)	(5,269)	
Profit for the period		26,394	23,733	
Attaibutable to				
Attributable to: Equity holders of the Company		25 929	22 412	
		25,838 556	23,413 320	
Non-controlling interests				
		26,394	23,733	
Earnings per share for profit attributable to equity holders of the Company (in RMB per share)				
– basic	7(a)	2.725	2.455	
– diluted	7(b)	2.639	2.404	

# CONSOLIDATED STATEMENT OF COMPREHENSIVE INCOME FOR THE THREE MONTHS ENDED 31 MARCH 2023

	Unaud Three months en 2023 RMB'Million	nded 31 March 2022
Profit for the period	26,394	23,733
Other comprehensive income, net of tax:		
Items that may be subsequently reclassified to profit or loss  Share of other comprehensive income of associates and joint ventures  Transfer of share of other comprehensive income to profit or loss upon disposal	(662)	(50)
and deemed disposal of associates and joint ventures Transfer to profit or loss upon disposal of financial assets at fair value through	14	-
other comprehensive income  Net gains/(losses) from changes in fair value of financial assets at fair value through	1	-
other comprehensive income Currency translation differences Other fair value (losses)/gains, net	22 (1,200) (1,151)	(16) (4,461) 3,217
Items that will not be subsequently reclassified to profit or loss  Share of other comprehensive income of		
associates and joint ventures Loss from changes in fair value of assets held	(154)	187
for distribution  Net gains/(losses) from changes in fair value  of financial assets at fair value through	(29,991)	(17,130)
other comprehensive income Currency translation differences	34,362 (2,846)	(58,850) (142)
	(1,605)	(77,245)
Total comprehensive income for the period	24,789	(53,512)
Attributable to: Equity holders of the Company Non-controlling interests	23,612 1,177	(52,277) (1,235)
	24,789	(53,512)

# CONSOLIDATED STATEMENT OF FINANCIAL POSITION AS AT 31 MARCH 2023

Note			Unaudited	Audited
ASSETS         Non-current assets           Property, plant and equipment         50,134         53,978           Land use rights         17,905         18,046           Right-of-use assets         20,529         22,524           Construction in progress         12,196         9,229           Investment properties         555         559           Intangible assets         9         245,659         246,002           Investments in associates         9         245,659         246,002           Investments in joint ventures         6,702         6,672         6,672           Financial assets at fair value through profit or loss         10         202,670         206,085           Financial assets at fair value through other         comprehensive income         11         224,187         185,247           Prepayments, deposits and other assets         5,313         6,987           Other financial assets         29,618         29,882           Term deposits         29,618         29,882           Term deposits         2,015         2,333           Accounts receivable         12         45,410         45,467           Prepayments, deposits and other assets         81,127         8           Other financial			31 March	31 December
ASSETS   Non-current assets   Property, plant and equipment   50,134   53,978   Land use rights   17,905   18,046   Right-of-use assets   20,529   22,524   Construction in progress   12,196   9,229   Investment properties   555   559   Intangible assets   162,230   161,802   Investments in associates   9   245,659   246,043   Investments in joint ventures   6,702   6,672   6,672   Financial assets at fair value through profit or loss   10   202,670   206,085   Financial assets at fair value through other   comprehensive income   11   224,187   185,247   Prepayments, deposits and other assets   34,259   36,752   36,752   Other financial assets   5,313   6,987   Deferred income tax assets   29,618   29,882   Term deposits   31,070   28,336   1,043,027   1,012,142   Current assets   2,015   2,333   Accounts receivable   12   45,410   45,467   Prepayments, deposits and other assets   83,597   76,685   Other financial assets   871   1,278   Financial assets at fair value through profit or loss   10   33,941   27,963   Term deposits   151,143   104,776   Restricted cash   3,874   2,783   Cash and cash equivalents   153,328   156,739   Assets held for distribution   -   147,965			2023	2022
Non-current assets           Property, plant and equipment         50,134         53,978           Land use rights         17,905         18,046           Right-of-use assets         20,529         22,524           Construction in progress         12,196         9,229           Investment properties         555         559           Intangible assets         162,230         161,802           Investments in associates         9         245,659         246,043           Investments in joint ventures         6,702         6,672         6,672           Financial assets at fair value through profit or loss         10         202,670         206,085           Financial assets at fair value through other         comprehensive income         11         224,187         185,247           Prepayments, deposits and other assets         34,259         36,752           Other financial assets         5,313         6,987           Term deposits         29,618         29,882           Term deposits         29,618         29,882           Term deposits and other assets         83,597         76,685           Other financial assets         871         1,278           Financial assets at fair value through profit or loss <t< th=""><th></th><th>Note</th><th>RMB'Million</th><th>RMB'Million</th></t<>		Note	RMB'Million	RMB'Million
Property, plant and equipment         50,134         53,978           Land use rights         17,905         18,046           Right-of-use assets         20,529         22,524           Construction in progress         12,196         9,229           Investment properties         555         559           Intangible assets         162,230         161,802           Investments in joint ventures         6,702         6,672           Financial assets at fair value through profit or loss         10         202,670         206,085           Financial assets at fair value through other         comprehensive income         11         224,187         185,247           Prepayments, deposits and other assets         34,259         36,752           Other financial assets         5,313         6,987           Deferred income tax assets         29,618         29,882           Term deposits         1,043,027         1,012,142           Current assets           Inventories         2,015         2,333           Accounts receivable         12         45,410         45,467           Prepayments, deposits and other assets         83,597         76,685           Other financial assets         83,597         76,685	ASSETS			
Land use rights       17,905       18,046         Right-of-use assets       20,529       22,524         Construction in progress       12,196       9,229         Investment properties       555       559         Intangible assets       162,230       161,802         Investments in associates       9       245,659       246,043         Investments in joint ventures       6,702       6,672         Financial assets at fair value through profit or loss       10       202,670       206,085         Financial assets at fair value through other       11       224,187       185,247         Prepayments, deposits and other assets       34,259       36,752         Other financial assets       5,313       6,987         Deferred income tax assets       29,618       29,882         Term deposits       31,070       28,336         Current assets       2,015       2,333         Accounts receivable       12       45,410       45,467         Prepayments, deposits and other assets       83,597       76,685         Other financial assets       871       1,278         Financial assets at fair value through profit or loss       10       33,941       27,963         Term deposits	Non-current assets			
Right-of-use assets       20,529       22,524         Construction in progress       12,196       9,229         Investment properties       555       559         Intangible assets       162,230       161,802         Investments in associates       9       245,659       246,043         Investments in joint ventures       6,702       6,672         Financial assets at fair value through profit or loss       10       202,670       206,085         Financial assets at fair value through other       11       224,187       185,247         Prepayments, deposits and other assets       34,259       36,752         Other financial assets       5,313       6,987         Deferred income tax assets       29,618       29,882         Term deposits       31,070       28,336         Accounts receivable       12       45,410       45,467         Prepayments, deposits and other assets       83,597       76,685         Other financial assets       871       1,278         Financial assets at fair value through profit or loss       10       33,941       27,963         Term deposits       151,143       104,776         Restricted cash       3,874       2,783         Cash and cash equiva	Property, plant and equipment		50,134	53,978
Construction in progress         12,196         9,229           Investment properties         555         559           Intangible assets         162,230         161,802           Investments in associates         9         245,659         246,043           Investments in joint ventures         6,702         6,672           Financial assets at fair value through profit or loss         10         202,670         206,085           Financial assets at fair value through other         11         224,187         185,247           Prepayments, deposits and other assets         34,259         36,752           Other financial assets         5,313         6,987           Deferred income tax assets         29,618         29,882           Term deposits         31,070         28,336           Current assets         2,015         2,333           Accounts receivable         12         45,410         45,467           Prepayments, deposits and other assets         83,597         76,685           Other financial assets         871         1,278           Financial assets at fair value through profit or loss         10         33,941         27,963           Term deposits         151,143         104,776           Restricted cash	Land use rights		17,905	18,046
Investment properties         555         559           Intangible assets         162,230         161,802           Investments in associates         9         245,659         246,043           Investments in joint ventures         6,702         6,672           Financial assets at fair value through profit or loss         10         202,670         206,085           Financial assets at fair value through other comprehensive income         11         224,187         185,247           Prepayments, deposits and other assets         34,259         36,752           Other financial assets         5,313         6,987           Deferred income tax assets         29,618         29,882           Term deposits         31,070         28,336           Current assets         2,015         2,333           Accounts receivable         12         45,410         45,467           Prepayments, deposits and other assets         83,597         76,685           Other financial assets         871         1,278           Financial assets at fair value through profit or loss         10         33,941         27,963           Term deposits         151,143         104,776           Restricted cash         3,874         2,783           Cash	Right-of-use assets		20,529	22,524
Intangible assets         162,230         161,802           Investments in associates         9         245,659         246,043           Investments in joint ventures         6,702         6,672           Financial assets at fair value through profit or loss         10         202,670         206,085           Financial assets at fair value through other         202,670         206,085           Financial assets at fair value through other         11         224,187         185,247           Prepayments, deposits and other assets         34,259         36,752           Other financial assets         29,618         29,882           Term deposits         29,618         29,882           Term deposits         29,618         29,882           Inventories         2,015         2,333           Accounts receivable         12         45,410         45,467           Prepayments, deposits and other assets         83,597         76,685           Other financial assets         871         1,278           Financial assets at fair value through profit or loss         10         33,941         27,963           Term deposits         151,143         104,776           Restricted cash         3,874         2,783           Cash and	Construction in progress		12,196	9,229
Investments in associates       9       245,659       246,043         Investments in joint ventures       6,702       6,672         Financial assets at fair value through profit or loss       10       202,670       206,085         Financial assets at fair value through other       11       224,187       185,247         Prepayments, deposits and other assets       34,259       36,752         Other financial assets       5,313       6,987         Deferred income tax assets       29,618       29,882         Term deposits       31,070       28,336         Inventories       2,015       2,333         Accounts receivable       12       45,410       45,467         Prepayments, deposits and other assets       83,597       76,685         Other financial assets       871       1,278         Financial assets at fair value through profit or loss       10       33,941       27,963         Term deposits       151,143       104,776         Restricted cash       3,874       2,783         Cash and cash equivalents       153,328       156,739         Assets held for distribution       -       147,965	Investment properties		555	559
Investments in joint ventures   6,702   6,672   Financial assets at fair value through profit or loss   10   202,670   206,085   Financial assets at fair value through other   comprehensive income   11   224,187   185,247   Prepayments, deposits and other assets   34,259   36,752   Other financial assets   5,313   6,987   Deferred income tax assets   29,618   29,882   Term deposits   29,618   29,882   Term deposits   20,015   2,333   Accounts receivable   12   45,410   45,467   Prepayments, deposits and other assets   83,597   76,685   Other financial assets   871   1,278   Financial assets at fair value through profit or loss   10   33,941   27,963   Term deposits   151,143   104,776   Restricted cash   3,874   2,783   Cash and cash equivalents   153,328   156,739   Assets held for distribution   -   147,965	Intangible assets		162,230	161,802
Financial assets at fair value through profit or loss       10       202,670       206,085         Financial assets at fair value through other comprehensive income       11       224,187       185,247         Prepayments, deposits and other assets       34,259       36,752         Other financial assets       5,313       6,987         Deferred income tax assets       29,618       29,882         Term deposits       31,070       28,336         Current assets         Inventories       2,015       2,333         Accounts receivable       12       45,410       45,467         Prepayments, deposits and other assets       83,597       76,685         Other financial assets       871       1,278         Financial assets at fair value through profit or loss       10       33,941       27,963         Term deposits       151,143       104,776         Restricted cash       3,874       2,783         Cash and cash equivalents       153,328       156,739         Assets held for distribution       -       147,965	Investments in associates	9	245,659	246,043
Financial assets at fair value through other comprehensive income       11       224,187       185,247         Prepayments, deposits and other assets       34,259       36,752         Other financial assets       5,313       6,987         Deferred income tax assets       29,618       29,882         Term deposits       31,070       28,336         Current assets         Inventories       2,015       2,333         Accounts receivable       12       45,410       45,467         Prepayments, deposits and other assets       83,597       76,685         Other financial assets       871       1,278         Financial assets at fair value through profit or loss       10       33,941       27,963         Term deposits       151,143       104,776         Restricted cash       3,874       2,783         Cash and cash equivalents       153,328       156,739         Assets held for distribution       -       147,965	Investments in joint ventures		6,702	6,672
comprehensive income         11         224,187         185,247           Prepayments, deposits and other assets         34,259         36,752           Other financial assets         5,313         6,987           Deferred income tax assets         29,618         29,882           Term deposits         31,070         28,336           Current assets           Inventories         2,015         2,333           Accounts receivable         12         45,410         45,467           Prepayments, deposits and other assets         83,597         76,685           Other financial assets         871         1,278           Financial assets at fair value through profit or loss         10         33,941         27,963           Term deposits         151,143         104,776           Restricted cash         3,874         2,783           Cash and cash equivalents         153,328         156,739           Assets held for distribution         -         147,965	Financial assets at fair value through profit or loss	10	202,670	206,085
Prepayments, deposits and other assets       34,259       36,752         Other financial assets       5,313       6,987         Deferred income tax assets       29,618       29,882         Term deposits       31,070       28,336         Current assets         Inventories       2,015       2,333         Accounts receivable       12       45,410       45,467         Prepayments, deposits and other assets       83,597       76,685         Other financial assets       871       1,278         Financial assets at fair value through profit or loss       10       33,941       27,963         Term deposits       151,143       104,776         Restricted cash       3,874       2,783         Cash and cash equivalents       153,328       156,739         Assets held for distribution       -       147,965	Financial assets at fair value through other			
Other financial assets       5,313       6,987         Deferred income tax assets       29,618       29,882         Term deposits       31,070       28,336         Current assets         Inventories       2,015       2,333         Accounts receivable       12       45,410       45,467         Prepayments, deposits and other assets       83,597       76,685         Other financial assets       871       1,278         Financial assets at fair value through profit or loss       10       33,941       27,963         Term deposits       151,143       104,776         Restricted cash       3,874       2,783         Cash and cash equivalents       153,328       156,739         Assets held for distribution       -       147,965	comprehensive income	11	224,187	185,247
Deferred income tax assets       29,618       29,882         Term deposits       31,070       28,336         Current assets         Inventories       2,015       2,333         Accounts receivable       12       45,410       45,467         Prepayments, deposits and other assets       83,597       76,685         Other financial assets       871       1,278         Financial assets at fair value through profit or loss       10       33,941       27,963         Term deposits       151,143       104,776         Restricted cash       3,874       2,783         Cash and cash equivalents       153,328       156,739         Assets held for distribution       -       147,965         474,179       565,989	Prepayments, deposits and other assets		34,259	36,752
Current assets         1,043,027         1,012,142           Inventories         2,015         2,333           Accounts receivable         12         45,410         45,467           Prepayments, deposits and other assets         83,597         76,685           Other financial assets         871         1,278           Financial assets at fair value through profit or loss         10         33,941         27,963           Term deposits         151,143         104,776           Restricted cash         3,874         2,783           Cash and cash equivalents         153,328         156,739           Assets held for distribution         -         147,965           474,179         565,989	Other financial assets		5,313	6,987
1,043,027       1,012,142         Current assets         Inventories       2,015       2,333         Accounts receivable       12       45,410       45,467         Prepayments, deposits and other assets       83,597       76,685         Other financial assets       871       1,278         Financial assets at fair value through profit or loss       10       33,941       27,963         Term deposits       151,143       104,776         Restricted cash       3,874       2,783         Cash and cash equivalents       153,328       156,739         Assets held for distribution       -       147,965         474,179       565,989	Deferred income tax assets		29,618	29,882
Current assets         Inventories       2,015       2,333         Accounts receivable       12       45,410       45,467         Prepayments, deposits and other assets       83,597       76,685         Other financial assets       871       1,278         Financial assets at fair value through profit or loss       10       33,941       27,963         Term deposits       151,143       104,776         Restricted cash       3,874       2,783         Cash and cash equivalents       153,328       156,739         Assets held for distribution       -       147,965         474,179       565,989	Term deposits		31,070	28,336
Inventories       2,015       2,333         Accounts receivable       12       45,410       45,467         Prepayments, deposits and other assets       83,597       76,685         Other financial assets       871       1,278         Financial assets at fair value through profit or loss       10       33,941       27,963         Term deposits       151,143       104,776         Restricted cash       3,874       2,783         Cash and cash equivalents       153,328       156,739         Assets held for distribution       -       147,965         474,179       565,989			1,043,027	1,012,142
Accounts receivable       12       45,410       45,467         Prepayments, deposits and other assets       83,597       76,685         Other financial assets       871       1,278         Financial assets at fair value through profit or loss       10       33,941       27,963         Term deposits       151,143       104,776         Restricted cash       3,874       2,783         Cash and cash equivalents       153,328       156,739         Assets held for distribution       -       147,965         474,179       565,989	Current assets			
Prepayments, deposits and other assets       83,597       76,685         Other financial assets       871       1,278         Financial assets at fair value through profit or loss       10       33,941       27,963         Term deposits       151,143       104,776         Restricted cash       3,874       2,783         Cash and cash equivalents       153,328       156,739         Assets held for distribution       -       147,965         474,179       565,989	Inventories		2,015	2,333
Other financial assets       871       1,278         Financial assets at fair value through profit or loss       10       33,941       27,963         Term deposits       151,143       104,776         Restricted cash       3,874       2,783         Cash and cash equivalents       153,328       156,739         Assets held for distribution       -       147,965         474,179       565,989	Accounts receivable	12	45,410	45,467
Financial assets at fair value through profit or loss       10       33,941       27,963         Term deposits       151,143       104,776         Restricted cash       3,874       2,783         Cash and cash equivalents       153,328       156,739         Assets held for distribution       —       147,965         474,179       565,989	Prepayments, deposits and other assets		83,597	76,685
Term deposits       151,143       104,776         Restricted cash       3,874       2,783         Cash and cash equivalents       153,328       156,739         Assets held for distribution       -       147,965         474,179       565,989	Other financial assets		871	1,278
Restricted cash       3,874       2,783         Cash and cash equivalents       153,328       156,739         Assets held for distribution       -       147,965         474,179       565,989	Financial assets at fair value through profit or loss	10	33,941	27,963
Cash and cash equivalents       153,328       156,739         Assets held for distribution       –       147,965         474,179       565,989	Term deposits		151,143	104,776
Assets held for distribution 147,965 474,179 565,989	Restricted cash		3,874	2,783
	Cash and cash equivalents		153,328	156,739
	Assets held for distribution			147,965
<b>Total assets 1,517,206</b> 1,578,131			474,179	565,989
	Total assets		1,517,206	1,578,131

	Note	Unaudited 31 March 2023 RMB'Million	Audited 31 December 2022 RMB'Million
EQUITY Equity attributable to equity holders of the Company			
Share capital Share premium Treasury shares		62,425 (1,541)	62,418 (1,868)
Shares held for share award schemes		(4,412)	(4,226)
Other reserves Retained earnings		(22,201) 744,212	(40,914) 705,981
		778,483	721,391
Non-controlling interests		62,890	61,469
Total equity		841,373	782,860
LIABILITIES Non-current liabilities			
Borrowings	15	166,408	163,668
Notes payable	16	146,704	148,669
Long-term payables Other financial liabilities		12,232 5,711	9,067 5,574
Deferred income tax liabilities		13,927	5,574 12,162
Lease liabilities		16,926	18,424
Deferred revenue		3,529	3,503
		365,437	361,067
Current liabilities	1.4	102 217	02 291
Accounts payable Other payables and accruals	14	102,317 53,705	92,381 61,139
Borrowings	15	25,921	11,580
Notes payable	16		10,446
Current income tax liabilities		16,639	13,488
Other tax liabilities		4,518	4,698
Other financial liabilities		4,024	3,937
Lease liabilities		6,127	6,354
Deferred revenue Dividends payable for distribution in specie	8(b)	97,145	82,216 147,965
		310,396	434,204
Total liabilities		675,833	795,271
Total equity and liabilities		1,517,206	1,578,131

# CONSOLIDATED STATEMENT OF CHANGES IN EQUITY FOR THE THREE MONTHS ENDED 31 MARCH 2023

Property state   Prop						Unaudited				
Same		Attributable to equity holders of the Company								
Part									Non	
Position for period		capital	premium	shares	award schemes	reserves	earnings		controlling interests	equity
Profile for period	Balance at 1 January 2023		62,418	(1,868)	(4,226)	(40,914)	705,981	721,391	61,469	782,860
-share of other comprehensive income of associates and paint ventures   6811   6810   6810   6810   -loss from changes in fair value of sasets   29791   202999   202999   202999   -transfer of share of other comprehensive income to profit or loss youn disposal and cheemed disposal of associates and joint ventures   2009   2009   2009   2009   -transfer of parties of share of other comprehensive income   2009   2009   2009   2009   2009   2009   -transfer of parties of save and point ventures   2009	Profit for the period	-	-	-	-	-	25,838	25,838	556	26,394
held for distribution	<ul> <li>share of other comprehensive income of associates and joint ventures</li> </ul>	_	-	_	_	(811)	-	(811)	(5)	(816)
profiter loss upon disposal and decened disposal of associates and joint ventures sees at a value of financial assets af air value through other comprehensive income  - margine profiter loss upon disposal of financial assets af air value through other comprehensive income  - currency translation differences  - """ 1 " "" 1 " "" 1 " "" 1 " "" 1 " "" 1 " "" 1 " "" 1 " 1 " 1 "" 1 " 1 " 1 "" 1 "	held for distribution	-	-	-	-	(29,991)	-	(29,991)	-	(29,991)
sests af fir value through other comprehensive income income	profit or loss upon disposal and deemed disposa of associates and joint ventures		-	_	_	14	_	14	_	14
	assets at fair value through other comprehensive		_	_	_	33 644	_	33 644	740	34 384
	<ul> <li>transfer to profit or loss upon disposal of financial assets at fair value through other comprehensive</li> </ul>					,		,		,
Transfer of loses on disposal and deemed disposal of financial instruments to retained earnings  19,561 (19,606) (45) - (45)  Transfer of Share of Other comprehensive income to retained earnings upon disposal and deemed disposal of associates and joint ventures  Share of other changes in net assets of sassociates and joint ventures or 1,301 cm 1,391 cm 1,391 cm 1,391 cm 1,391 running of associates and joint ventures to profit or loss upon disposal and deemed disposal of element of the changes in net assets of associates and joint ventures to ground to retain the comprehensive to profit or loss upon disposal and elemed disposal of the changes in net assets of associates and joint ventures to ground to retain the comprehensive to ground the comprehensive the compr	- currency translation differences	-	-	-	-		-		(91)	
Transfer of losses on disposal and deemed disposal of financial instruments to retained earnings  Transfer of share of other comprehensive income to retained earnings upon disposal and deemed disposal of associates and joint ventures  Share of other changes in net assets of associates and joint ventures or 1,391 — 1,	- other fair value losses, net					(1,128)		(1,128)	(23)	(1,151)
financial instruments to retained earnings Transfer of share of other comprehensive neome to retained earnings upon disposal and deemed disposal of associates and joint ventures  Abrac of other changes in eat assets of associates and joint ventures to profit or loss upon disposal and deemed disposal of associates and joint ventures to profit or loss upon disposal and deemed disposal of associates and joint ventures to profit or loss upon disposal and deemed disposal of associates and joint ventures to profit or loss upon disposal and deemed disposal of a contract to the changes in eat assets of associates and joint ventures to profit or loss upon disposal and deemed disposal of the changes in eat assets of associates and joint ventures to profit or loss upon disposal and deemed disposal of the changes in eat assets of associates and joint ventures to profit or loss upon disposal and deemed disposal of the changes in eat assets of associates and joint ventures to profit or loss upon disposal and deemed disposal of the changes to the changes	Total comprehensive income for the period					(2,226)	25,838	23,612	1,177	24,789
Transer of share of other comprehensive income to retained earnings upon disposal and deemed disposal of associates and joint ventures  Share of other changes in et assets of associates and joint ventures profit or loss upon disposal of associates and joint ventures to profit or loss upon disposal and deemed disposal or a laser of share of other changes in et assets of associates and joint ventures to profit or loss upon disposal and deemed disposal or a laser of share of other changes in et assets of associates and joint ventures to profit or loss upon disposal and deemed disposal or a laser of share of other changes in et assets of associates and joint ventures to profit or loss upon disposal and deemed disposal or a laser of the later of later						10.5(1	(10.000	(45)		(45)
Share of other changes in net assets of associates and joint ventures or profit or loss associates and joint ventures to profit or loss upon disposal and deemed disposal of the changes in net assets of associates and joint ventures to profit or loss upon disposal and deemed disposal of the changes in net assets of associates and joint ventures to profit or loss upon disposal and deemed disposal of the changes of the chan	Transfer of share of other comprehensive income to	-	-	-	-	19,501	(19,000)	(43)	-	(43)
and joint ventures of share of other changes in net assets of associates and joint ventures to profit or loss upon disposal and deemed disposal  Transactions with equity holders  Capital injection Capital injec		-	-	-	-	68	(68)	-	-	-
Transactions with equity holders	and joint ventures Transfer of share of other changes in net assets of	-	-	-	-	1,391	-	1,391	-	1,391
Capital injection         -         -         -         -         -         3         3           Employee share option schemes:         -         4472         -         -         22         -         494         19         513           - proceeds from shares issued         -         470         -         -         -         470         -         470           Employee share award schemes:         -         4209         -         -         357         -         4,566         81         4,647           - value of employee services         -         4,209         -         -         357         -         4,566         81         4,647           - shares withheld for share award schemes         -         -         -         (966)         -         -         (966)         -         (966)         -         (966)         -         -         (966)         -         -         (966)         -         -         (966)         -         -         (966)         -         -         (966)         -         -         (966)         -         -         -         -         -         -         -         -         -         -         -         - <td></td> <td></td> <td></td> <td></td> <td></td> <td>(3)</td> <td></td> <td>(3)</td> <td></td> <td>(3)</td>						(3)		(3)		(3)
- value of employee services	Capital injection	-	-	-	-	-	-	-	3	3
- proceeds from shares issued		_	472	_	_	22	_	494	19	513
- value of employee services - 4,209 357 - 4,566 81 4,647 - shares withheld for share award schemes (966) (966) (966) - (966	<ul> <li>proceeds from shares issued</li> </ul>	-		-	-	-	-		-	
- shares withheld for share award schemes - vesting of awarded shares - (780) - vesting of awarded shares - (780) - 780		_	4 209	_	_	357	_	4 566	81	4 647
Tax benefit from share-based payments Profit appropriations to statutory reserves Profit appropriations to statutory reserves Pepurchase and cancellation of shares Pepurchase and cancellation of shares Pepurchase of shares (to be cancelled) Profit appropriations to statutory reserves Pepurchase of shares (to be cancelled) Profit appropriations Pepurchase of shares (to be cancelled) Profit appropriations Pepurchase of shares (to be cancelled) Profit appropriations Profit appropria	<ul> <li>shares withheld for share award schemes</li> </ul>	-	´ <b>-</b>	-		-	-		-	
Profit appropriations to statutory reserves		-		-			-	- 1	-	- 1
Repurchase and cancellation of shares		_		_	_		(102)	-	_	1 -
Cash dividends	Repurchase and cancellation of shares	-	(4,364)		-					
Dividends under distribution in specie		-	-	(1,541)	-	-	-	(1,541)		
Acquisition of additional equity interests in non wholly-owned subsidiaries 33 - 33 (38) (5) Dilution of interests in subsidiaries (115) - (115) 101 (14) Changes in put option liabilities in respect of non-controlling interests (99) - (99) (14) (113) Recognition of put option liabilities arising from business combinations (121) - (121) - (121) Transfer of equity interests of subsidiaries to non-controlling interests (258) - (258) 258 -  Total transactions with equity holders at their capacity as equity holders for the period - 7 327 (186) (78) 32,067 32,137 244 32,381	Dividends under distribution in specie	-	-	-	-	-	32,169	32,169		
Non wholly-owned subsidiaries		-	-	-	-	-	-	-	91	91
Dilution of interests in subsidiaries (115) - (115) 101 (14)  Changes in put option liabilities in respect of non-controlling interests (99) - (99) (14) (113)  Recognition of put option liabilities arising from business combinations (121) - (121) - (121)  Transfer of equity interests of subsidiaries to non-controlling interests (258) - (258) 258 -  Total transactions with equity holders at their capacity as equity holders for the period - 7 327 (186) (78) 32,067 32,137 244 32,381		_	_	_	_	33	_	33	(38)	(5)
non-controlling interests         -         -         -         -         99         -         (99)         (14)         (113)           Recognition of put option liabilities arising from business combinations         -         -         -         -         -         (121)         -         (121)         -         (121)           Transfer of equity interests of subsidiaries to non-controlling interests         -         -         -         -         -         -         -         258)         -         (258)         258         -           Total transactions with equity holders at their capacity as equity holders for the period         -         7         327         (186)         (78)         32,067         32,137         244         32,381	Dilution of interests in subsidiaries	-	-	-	-	(115)	-	(115)	101	
from business combinations         -         -         -         -         -         (121)         -         (121)         -         (121)           Transfer of equity interests of subsidiaries to non-controlling interests         -         -         -         -         -         -         -         (258)         -         (258)         258         -           Total transactions with equity holders at their capacity as equity holders for the period         -         7         327         (186)         (78)         32,067         32,137         244         32,381	non-controlling interests	-	-	-	-	(99)	-	(99)	(14)	(113)
to non-controlling interests (258) - (258) 258 -  Total transactions with equity holders at their capacity as equity holders for the period - 7 327 (186) (78) 32,067 32,137 244 32,381	from business combinations	-	-	-	-	(121)	-	(121)	-	(121)
capacity as equity holders for the period 7						(258)		(258)	258	
Balance at 31 March 2023 - 62,425 (1,541) (4,412) (22,201) 744,212 778,483 62,890 841,373			7	327	(186)	(78)	32,067	32,137	244	32,381
	Balance at 31 March 2023		62,425	(1,541)	(4,412)	(22,201)	744,212	778,483	62,890	841,373

Unaudited

	Attributable to equity holders of the Company								
				Shares held for share				Non-	
	Share capital RMB'Million	Share premium RMB'Million	Treasury shares RMB'Million	award schemes RMB'Million	Other reserves RMB'Million	Retained earnings RMB'Million	Total RMB'Million	controlling interests RMB'Million	Total equity RMB'Million
Balance at 1 January 2022		67,330		(4,843)	73,901	669,911	806,299	70,394	876,693
Comprehensive income									
Profit for the period	-	-	-	-	-	23,413	23,413	320	23,733
Other comprehensive income, net of tax:  - share of other comprehensive income of									
associates and joint ventures	-	-	-	-	106	-	106	31	137
- loss from changes in fair value of assets					(17.120)		(17.120)		(17.120)
held for distribution  – net losses from changes in fair value of financial	-	-	-	-	(17,130)	-	(17,130)	-	(17,130)
assets at fair value through other comprehensive									
income	-	-	-	-	(57,681)	-	(57,681)		(58,866)
<ul> <li>currency translation differences</li> <li>other fair value gains, net</li> </ul>	-	-	-	-	(4,137) 3,152	-	(4,137) 3,152	(466) 65	(4,603) 3,217
- other ran value gams, net					3,132				
Total comprehensive income for the period					(75,690)	23,413	(52,277)	(1,235)	(53,512)
Transfer of losses on disposal and deemed disposal of									
financial instruments to retained earnings	_	-	-	-	8,264	(8,264)	-	-	-
Share of other changes in net assets of associates									
and joint ventures Transfer of share of other changes in net assets of	-	-	-	-	1,444	-	1,444	-	1,444
associates and joint ventures to profit or loss									
upon disposal and deemed disposal	-	-	-	-	(282)	-	(282)	-	(282)
Transactions with equity holders Capital injection								3	3
Employee share option schemes:	_	_	_	_	_	_	_	3	J
<ul> <li>value of employee services</li> </ul>	-	552	-	-	14	-	566	14	580
– proceeds from shares issued	-	167	-	-	-	-	167	-	167
Employee share award schemes:  – value of employee services		6,707	_	_	327	_	7,034	109	7,143
- shares withheld for share award schemes	_	- 0,707	_	(983)		_	(983)	-	(983)
- vesting of awarded shares	-	(1,140)	-	1,140	-	-	-	-	_
Tax benefit from share-based payments	-	-	-	-	4	- (12)	4	-	4
Profit appropriations to statutory reserves Repurchase and cancellation of shares	-	(1,799)	-	-	13	(13)	(1,799)	_	(1,799)
Repurchase of shares (to be cancelled)	_	(1,799)	(1,222)	_	_	_	(1,799)	_	(1,799)
Cash dividends	-	-	-	-	-	-	-	(208)	(208)
Dividends under distribution in specie	-	-	-	-	-	17,809	17,809	-	17,809
Non-controlling interests arising from business combinations	_	_	_	_	_	_	_	228	228
Acquisition of additional equity interests in								220	220
non wholly-owned subsidiaries	-	-	-	-	(129)	-	(129)		(517)
Dilution of interests in subsidiaries Changes in put option liabilities in respect of	-	-	-	-	(124)	-	(124)	50	(74)
non-controlling interests	_	_	_	_	(22)	_	(22)	_	(22)
Recognition of put option liabilities arising							(22)		()
from business combinations	-	-	-	-	(175)	-	(175)	-	(175)
Transfer of equity interests of subsidiaries to non-controlling interests					1,549		1,549	(1,549)	
Total transactions - 4th									
Total transactions with equity holders at their capacity as equity holders for the period		4,487	(1,222)	157	1,457	17,796	22,675	(1,741)	20,934
Balance at 31 March 2022		71,817	(1,222)	(4,686)	9,094	702,856	777,859	67,418	845,277

# CONDENSED CONSOLIDATED STATEMENT OF CASH FLOWS FOR THE THREE MONTHS ENDED 31 MARCH 2023

	Unaud	dited
	Three months en	nded 31 March
	2023	2022
	RMB'Million	RMB'Million
Net cash flows generated from operating activities	62,297	33,822
Net cash flows used in investing activities	(65,199)	(20,105)
Net cash flows generated from financing activities	359	7,597
Net (decrease)/increase in cash and cash equivalents	(2,543)	21,314
Cash and cash equivalents at beginning of the period	156,739	167,966
Exchange losses on cash and cash equivalents	(868)	(454)
Cash and cash equivalents at end of the period	153,328	188,826

#### Note:

## 1 General information, basis of preparation and presentation

The Company was incorporated in the Cayman Islands with limited liability. The shares of the Company have been listed on the Main Board of the Stock Exchange since 16 June 2004.

The Company is an investment holding company. The Group is principally engaged in the provision of VAS, Online Advertising services and FinTech and Business Services.

The condensed consolidated interim financial information comprises the consolidated statement of financial position as at 31 March 2023, the consolidated income statement, the consolidated statement of comprehensive income, the consolidated statement of changes in equity and the consolidated statement of cash flows for the three months then ended, and notes, comprising material accounting policy information and other explanatory information (the "Interim Financial Information"). The Interim Financial Information is presented in RMB, unless otherwise stated.

The Interim Financial Information has not been audited but has been reviewed by the external auditor of the Company.

The Interim Financial Information has been prepared in accordance with IAS 34 "Interim Financial Reporting" issued by the International Accounting Standards Board and should be read in conjunction with the annual consolidated financial statements of the Group for the year ended 31 December 2022, which have been prepared in accordance with IFRS, as set out in the 2022 annual report of the Company dated 22 March 2023 (the "2022 Financial Statements").

Except as described below, the accounting policies and method of computation used in the preparation of the Interim Financial Information are generally consistent with those used in the 2022 Financial Statements in all material aspects, which have been prepared in accordance with IFRS under the historical cost convention, as modified by the revaluation of FVPL, FVOCI, dividends payable for distribution in specie, certain other financial assets and liabilities, which are carried at fair values.

Taxes on income for the interim period are accrued using the estimated tax rates that would be applicable to expected total annual assessable profit.

The following new standard and amendments to standards have been adopted by the Group for the financial year beginning on 1 January 2023:

IFRS 17 Insurance Contracts

Amendments to IAS 1 and IFRS Disclosure of Accounting Policies

Practice Statement 2

Amendments to IAS 8 Definition of Accounting Estimates

Amendments to IAS 12 Deferred Tax related to Assets and Liabilities arising from

a Single Transaction

The Group has changed its accounting policies following the adoption of Amendments to IAS 12. From the effective date on 1 January 2023, the Group recognised deferred income tax assets and deferred income tax liabilities for the temporary differences arising on leases that gave rise to equal amounts of taxable and deductible temporary differences on initial recognition date.

The adoption of these new and amended standards does not have significant impact on the consolidated financial statements of the Group.

## 2 Segment information and revenues

The Group has the following reportable segments for the three months ended 31 March 2023 and 2022:

- VAS;
- Online Advertising;
- FinTech and Business Services; and
- Others.

The "Others" business segment consists of the financials of investment in, production of and distribution of, films and television programmes for third parties, copyrights licensing, merchandise sales and various other activities.

There were no material inter-segment sales during the three months ended 31 March 2023 and 2022. The revenues from external customers reported to the chief operating decision-makers are measured in a manner consistent with that applied in the consolidated income statement.

The segment information provided to the chief operating decision-makers for the reportable segments for the three months ended 31 March 2023 and 2022 is as follows:

			Unaudited		
		Three mo	nths ended 31 Ma	rch 2023	
			FinTech and		
		Online	Business		
	VAS	Advertising	Services	Others	Total
	RMB'Million	RMB'Million	RMB'Million	RMB'Million	RMB'Million
Segment revenues	79,337	20,964	48,701	984	149,986
Gross profit/(loss)	42,739	8,739	16,801	(97)	68,182
Cost of revenues					
Depreciation	1,403	1,444	2,319	16	5,182
Amortisation	5,812	2,849	41	194	8,896
			Unaudited		
		Three mo	onths ended 31 Mar	ch 2022	
			FinTech and		
		Online	Business		
	VAS	Advertising	Services	Others	Total
	RMB'Million	RMB'Million	RMB'Million	RMB'Million	RMB'Million
Segment revenues	72,738	17,988	42,768	1,977	135,471
Segment revenues	12,130	17,700	42,700	1,977	133,471
Segment revenues	12,730	17,500	42,700	1,977	133,471
Gross profit	36,683	6,594	13,499	298	57,074
Gross profit					
Gross profit  Cost of revenues	36,683	6,594	13,499	298	57,074
Gross profit					

## 3 Other gains/(losses), net

	Unaudi	ted		
	Three months end	Three months ended 31 March		
	2023	2022		
	RMB'Million	RMB'Million		
Net gains on disposals and deemed disposals of				
investee companies (a)	1,044	18,892		
Net fair value gains/(losses) on FVPL ((b) and Note 10)	76	(355)		
Impairment provisions for investments in associates (Note 9(c))	(271)	(7,000)		
Impairment reversals/(provisions) for investments				
in joint ventures	30	(3)		
Net fair value (losses)/gains on other financial instruments (c)	(208)	75		
Subsidies and tax rebates	2,740	2,920		
Donations (d)	(1,426)	(1,273)		
Dividend income	96	43		
Others	(1,137)	(166)		
	944	13,133		

## Note:

- (a) The disposal and deemed disposal gains of approximately RMB1,044 million recognised during the three months ended 31 March 2023 mainly comprised the following:
  - aggregate net gains of approximately RMB888 million (three months ended 31 March 2022: RMB19,196 million) on disposals, partial disposals or deemed disposals of investee companies of the Group; and
  - aggregate net gains of approximately RMB156 million (three months ended 31 March 2022: net losses of approximately RMB304 million) on dilution of the Group's equity interests in certain associates due to new equity interests being issued by these associates. These investee companies are principally engaged in entertainment, local services and Internet-related businesses.
- (b) During the three months ended 31 March 2023, the net fair value gains on FVPL comprised net gains of approximately RMB249 million associated with treasury investments (three months ended 31 March 2022: RMB53 million) and net losses of approximately RMB173 million as a result of changes in valuations of certain investee companies (three months ended 31 March 2022: RMB408 million).

- (c) During the three months ended 31 March 2023, the net fair value losses on other financial instruments mainly included net losses of approximately RMB213 million as a result of changes in valuations of investment-related financial instruments (three months ended 31 March 2022: net gains of approximately RMB75 million).
- (d) During the three months ended 31 March 2023, donations mainly included approximately RMB1,391 million for SSV & CPP of the Group (three months ended 31 March 2022; RMB1,253 million).

## 4 Expenses by nature

	Unaudi	ited
	Three months en	ded 31 March
	2023	2022
	RMB'Million	RMB'Million
Transaction costs (a)	33,271	30,899
Employee benefits expenses (b)	27,299	29,229
Content costs (excluding amortisation of intangible assets)	15,306	15,733
Amortisation of intangible assets (c)	9,442	8,597
Bandwidth and server custody fees (excluding depreciation		
of right-of-use assets)	6,266	7,476
Depreciation of property, plant and equipment, investment		
properties and right-of-use assets	6,672	7,322
Promotion and advertising expenses	4,264	5,339

## Note:

- (a) Transaction costs primarily consist of bank handling fees, channel and distribution costs.
- (b) During the three months ended 31 March 2023, the Group had incurred expenses for the purpose of R&D of approximately RMB15,181 million (three months ended 31 March 2022: RMB15,383 million), which mainly comprised employee benefits expenses of approximately RMB13,051 million (three months ended 31 March 2022: RMB13,067 million).

No significant development expenses had been capitalised for the three months ended 31 March 2023 and 2022.

During the three months ended 31 March 2023, employee benefits expenses included the share-based compensation expenses of approximately RMB5,844 million (three months ended 31 March 2022: RMB8,136 million), which contained those incurred for employees related to SSV & CPP of approximately RMB18 million (three months ended 31 March 2022: RMB16 million).

(c) Amortisation charges of intangible assets are mainly in respect of media content including video and music content, game licenses, and other content. During the three months ended 31 March 2023, amortisation of media content was approximately RMB8,804 million (three months ended 31 March 2022: RMB7,638 million).

During the three months ended 31 March 2023, amortisation of intangible assets included the amortisation of intangible assets arising from acquisitions of approximately RMB998 million (three months ended 31 March 2022: RMB1,388 million).

- (d) During the three months ended 31 March 2023, expenses incurred related to SSV & CPP (excluding share-based compensation expenses) were approximately RMB135 million (three months ended 31 March 2022: RMB95 million).
- (e) During the three months ended 31 March 2023, non-recurring compliance-related costs and expenses incurred for certain litigation settlements were approximately RMB9 million, which were included in "General and administrative expenses" (three months ended 31 March 2022: RMB5 million, which were included in "Other gains/(losses), net").

## 5 Share of profit/(loss) of associates and joint ventures, net

During the three months ended 31 March 2023, it represented the Group's share of its associates and joint ventures' post-acquisition profit or loss, including share of their impairment provisions for investee companies, goodwill and other intangible assets arising from acquisitions of approximately RMB1,621 million (three months ended 31 March 2022: RMB829 million), amortisation of intangible assets arising from acquisitions of approximately RMB1,273 million (three months ended 31 March 2022: RMB1,775 million), share-based compensation expenses of approximately RMB1,469 million (three months ended 31 March 2022: RMB1,499 million) and other net gains from investee companies of approximately RMB4,566 million (three months ended 31 March 2022: other net losses of approximately RMB7 million).

## 6 Income tax expense

Income tax expense is recognised based on management's best knowledge of the income tax rates expected for the financial year.

### (a) Cayman Islands and British Virgin Islands corporate income tax

The Group was not subject to any taxation in the Cayman Islands and the British Virgin Islands for the three months ended 31 March 2023 and 2022.

## (b) Hong Kong profits tax

Hong Kong profits tax has been provided for at the rate of 16.5% on the estimated assessable profits for the three months ended 31 March 2023 and 2022.

## (c) PRC CIT

PRC CIT has been provided for at applicable tax rates under the relevant regulations of the PRC after considering the available preferential tax benefits from refunds and allowances, and on the estimated assessable profit of entities within the Group established in the Mainland of China for the three months ended 31 March 2023 and 2022. The general PRC CIT rate was 25% for the three months ended 31 March 2023 and 2022.

Certain subsidiaries of the Company in the Mainland of China were approved as High and New Technology Enterprise, and they were subject to a preferential corporate income tax rate of 15% for the three months ended 31 March 2023 and 2022. Moreover, according to announcement and circular issued by relevant government authorities, a subsidiary which was qualified as a national key software enterprise was subject to a preferential corporate income tax rate of 10%.

In addition, certain subsidiaries of the Company were entitled to other tax concessions, mainly including the preferential tax rate of 15% applicable to some subsidiaries located in certain areas of the Mainland of China upon fulfillment of certain requirements of the respective local governments.

## (d) Corporate income tax in other jurisdictions

Income tax on profit arising from other jurisdictions, including the United States, Europe, Asia and South America, had been calculated on the estimated assessable profit for the three months ended 31 March 2023 and 2022 at the respective rates prevailing in the relevant jurisdictions, which were not higher than 35%.

## (e) Withholding tax

According to applicable tax regulations prevailing in the PRC, dividends distributed by a company established in the Mainland of China to a foreign investor with respect to profit derived after 1 January 2008 are generally subject to a 10% withholding tax. If a foreign investor is incorporated in Hong Kong, under the double taxation arrangement between the Mainland of China and Hong Kong, the relevant withholding tax rate applicable to such foreign investor will be reduced from 10% to 5% subject to the fulfillment of certain conditions.

Dividends distributed from certain jurisdictions that the Group's entities operate in are also subject to withholding tax at respective applicable tax rates.

The income tax expense of the Group for the three months ended 31 March 2023 and 2022 is analysed as follows:

	Unaudited			
	Three months end	Three months ended 31 March		
	2023	2022		
	RMB'Million	RMB'Million		
Current income tax	9,148	7,018		
Deferred income tax	2,317	(1,749)		
	11,465	5,269		

## 7 Earnings per share

## (a) Basic

Basic EPS is calculated by dividing the profit attributable to equity holders of the Company by the weighted average number of ordinary shares in issue during the period.

	Unaudited		
	Three months ended 31 March		
	2023	2022	
Profit attributable to equity holders of the Company			
(RMB'Million)	25,838	23,413	
Weighted average number of ordinary shares in issue			
(million shares)	9,483	9,538	
Basic EPS (RMB per share)	2.725	2.455	

### (b) Diluted

The share options and awarded shares granted by the Company have potential dilutive effect on the EPS. Diluted EPS is calculated by adjusting the weighted average number of ordinary shares outstanding by the assumption of the conversion of all potential dilutive ordinary shares arising from share options and awarded shares granted by the Company (collectively forming the denominator for computing the diluted EPS).

In addition, the profit attributable to equity holders of the Company (numerator) has been adjusted by the effect of the share options and restricted shares granted by the Company's non wholly-owned subsidiaries and associates, excluding those which have anti-dilutive effect on the Group's diluted EPS.

	Unaudited		
	Three months ended	31 March	
	2023	2022	
Profit attributable to equity holders of the Company (RMB'Million)  Dilution effect arising from share-based awards granted	25,838	23,413	
by non wholly-owned subsidiaries and associates (RMB'Million)	(351)	(121)	
Profit attributable to equity holders of the Company for the calculation of diluted EPS (RMB'Million)	25,487	23,292	
Weighted average number of ordinary shares in issue (million shares)  Adjustments for share options and awarded shares	9,483	9,538	
(million shares)	174	151	
Weighted average number of ordinary shares for the calculation of diluted EPS (million shares)	9,657	9,689	
Diluted EPS (RMB per share)	2.639	2.404	

## 8 Dividends

### (a) Final dividends

A final dividend in respect of the year ended 31 December 2022 of HKD2.40 per share (2021: HKD1.60 per share) was proposed pursuant to a resolution passed by the Board on 22 March 2023 and subject to the approval of the shareholders at the 2023 AGM. This proposed dividend is not reflected as dividend payable in the Interim Financial Information.

## (b) Interim dividend by way of distribution in specie

On 16 November 2022, the Board resolved to declare a distribution of a special interim dividend by the Company in the form of a distribution in specie of approximately 948 million Class B ordinary shares of Meituan to the shareholders. The share certificates of the relevant shares of Meituan in respect of the distribution to qualifying shareholders under the Distribution in Specie were dispatched to qualifying shareholders on 24 March 2023 (the "Share Certificate Dispatch Date").

Dividends payable for distribution in specie was approximately RMB115.8 billion right before the Share Certificate Dispatch Date, measured at fair value using the market price of the Meituan Shares to be distributed. Fair value changes on the dividends payable amounting to approximately RMB30.0 billion from 1 January 2023 to the Share Certificate Dispatch Date were recognised in equity as a result of the changes in the fair value of the Meituan Shares to be distributed. Upon the dispatch of the share certificates of the Meituan Shares to be distributed, the assets held for distribution and dividends payable for distribution in specie were derecognised and the cumulative fair value losses of assets held for distribution amounting to approximately RMB19.0 billion were transferred from other reserves to retained earnings.

The Board did not declare any interim dividend for the three months ended 31 March 2023 and 2022.

#### 9 Investments in associates

	Unaudited	Audited
	31 March	31 December
	2023	2022
	RMB'Million	RMB'Million
Investments in associates  – Listed entities (Note)	122,497	125,535
<ul> <li>Unlisted entities</li> </ul>	123,162	120,508
	245,659	246,043

Note:

As at 31 March 2023, the fair value of the investments in associates consisting of directly and indirectly held listed equity interests was approximately RMB259,990 million (31 December 2022: RMB264,090 million).

Movement of investments in associates is analysed as follows:

	Unaudited Three months ended 31 March		
	2023	2022	
	RMB'Million	RMB'Million	
At beginning of period	246,043	316,574	
Additions (a)	2,418	4,379	
Transfers (b)	(1,945)	2,205	
Dilution gains/(losses) on deemed disposals	156	(304)	
Share of profit/(loss) of associates, net	7	(6,246)	
Share of other comprehensive income of associates	(816)	141	
Share of other changes in net assets of associates	1,389	1,444	
Dividends	(195)	_	
Disposals	(631)	(870)	
Impairment provisions ((c) and Note 3)	(271)	(7,000)	
Currency translation differences	(496)	(693)	
At end of period	245,659	309,630	

### Note:

- (a) During the three months ended 31 March 2023, the Group's additions mainly comprised new investments and additional investments in certain investee companies which are engaged in games development.
- (b) During the three months ended 31 March 2023, the Group's transfers mainly comprised the following:
  - (i) investment in an associate of approximately RMB2,304 million transferred from FVPL due to conversion of the redeemable instruments into ordinary shares upon its IPO in January 2023; and this investment with a carrying amount of approximately RMB2,291 million was transferred from investment in an associate to FVOCI due to resignation of the board representative in March 2023; and
  - (ii) investments in associates with an aggregate amount of approximately RMB1,045 million transferred to FVPL due to resignation of board representatives.
- (c) During the three months ended 31 March 2023, an aggregate impairment loss of approximately RMB271 million (three months ended 31 March 2022: RMB7,000 million) had been recognised for associates with impairment indicators, and the majority of these associates' recoverable amounts were determined using fair value less costs of disposal.

## 10 Financial assets at fair value through profit or loss

FVPL include the following:

	Unaudited 31 March 2023 RMB'Million	Audited 31 December 2022 RMB'Million
Included in non-current assets:		
Investments in listed entities	13,596	12,443
Investments in unlisted entities	183,748	187,502
Treasury investments and others	5,326	6,140
	202,670	206,085
Included in current assets:		
Investments in listed entities	2	2
Treasury investments and others	33,939	27,961
	33,941	27,963
	236,611	234,048

Movement of FVPL is analysed as follows:

	Unaudited Three months ended 31 March		
	2023		
	RMB'Million	RMB'Million	
At beginning of period	234,048	202,757	
Additions and transfers (a)	12,002	12,151	
Changes in fair value (Note 3)	76	(355)	
Disposals and others	(6,591)	(4,422)	
Currency translation differences	(2,924)	(1,228)	
At end of period	236,611	208,903	

## Note:

(a) During the three months ended 31 March 2023, except as described in Note 9(b), the Group's additions and transfers mainly comprised new investments and additional investments with an aggregate amount of approximately RMB12,044 million in treasury investments, investee companies and others.

## 11 Financial assets at fair value through other comprehensive income

FVOCI include the following:

	Unaudited 31 March	Audited 31 December
	2023 RMB'Million	2022 RMB'Million
Equity investments in listed entities	198,581	159,861
Equity investments in unlisted entities	22,994	22,838
Treasury investments	2,612	2,548
	224,187	185,247

Movement of FVOCI is analysed as follows:

	Unaudited Three months ended 31 March		
	2023		
	RMB'Million	RMB'Million	
At beginning of period	185,247	250,257	
Additions and transfers (a)	6,027	3,848	
Changes in fair value	35,595	(59,350)	
Disposals	(1,050)	(3,450)	
Currency translation differences	(1,632)	(1,312)	
At end of period	224,187	189,993	

## Note:

(a) During the three months ended 31 March 2023, except as described in Note 9(b)(i), the Group's additions and transfers mainly comprised certain new investments and additional investments with an aggregate amount of approximately RMB2,983 million in investee companies which are principally engaged in business services, social media platform and other Internet-related businesses.

#### 12 Accounts receivable

Accounts receivable and their ageing analysis, based on recognition date, are as follows:

	Unaudited	Audited
	31 March	31 December
	2023	2022
	RMB'Million	RMB'Million
0 ~ 30 days	20,007	25,279
31 ~ 60 days	9,971	9,247
61 ~ 90 days	7,194	6,545
Over 90 days	8,238	4,396
	45,410	45,467

Receivable balances as at 31 March 2023 and 31 December 2022 mainly represented amounts due from online advertising customers and agents, FinTech and cloud customers, content production related customers, and third party platform providers.

Some online advertising customers and agents are usually granted with a credit period within 30 to 90 days immediately following the month-end in which the relevant obligations under the relevant contracted advertising orders are delivered. Third party platform providers usually settle the amounts due by them within 60 days. Other customers, mainly including content production related customers and FinTech and cloud customers, are usually granted with a credit period within 90 days.

## 13 Share-based payments

## (a) Share option schemes

The Company has adopted five share option schemes, namely, the Pre-IPO Option Scheme, the Post-IPO Option Scheme I, the Post-IPO Option Scheme II, the Post-IPO Option Scheme III and the Post-IPO Option Scheme IV.

The Pre-IPO Option Scheme, the Post-IPO Option Scheme I, the Post-IPO Option Scheme II and the Post-IPO Option Scheme III expired on 31 December 2011, 23 March 2014, 16 May 2017 and 13 May 2019, respectively. Upon the expiry of these schemes, no further options would be granted under these schemes, but the options granted prior to such expiry continued to be valid and exercisable in accordance with provisions of the schemes. As at 31 March 2023, there were no outstanding options exercisable of the Pre-IPO Option Scheme, the Post-IPO Option Scheme II and the Post-IPO Option Scheme III.

In respect of the Post-IPO Option Scheme IV which continues to be in force, the Board may, at its discretion, grant options to any qualifying participants to subscribe for shares in the Company, subject to the terms and conditions stipulated therein. The exercise price must be in compliance with the requirement under the Listing Rules. In addition, the option vesting period is determined by the Board provided that it is not later than the last day of a 7-year period for the Post-IPO Option Scheme IV after the date of grant of option.

The Company allowed certain of the grantees under the Post-IPO Option Scheme II and the Post-IPO Option Scheme IV to surrender their rights to receive a portion of the underlying shares (with equivalent fair value) to set off against the exercise price and/or individual income tax payable when they exercised their options.

Movements in the number of share options outstanding and their related weighted average exercise prices are as follows:

		Unaudited				
	Post-IPO Option		Post-IPO Option			
	Schem	e II	Scheme IV		Total	
	Average	Number of	Average Number of		Number of	
	exercise price	options	exercise price	options	options	
At 1 January 2023 (Note)	HKD177.28	29,261,866	HKD354.26	90,161,910	119,423,776	
Granted	-	-	HKD375.60	3,659,925	3,659,925	
Exercised	HKD131.00	(4,307,036)	HKD272.37	(263,538)	(4,570,574)	
Lapsed/forfeited	-		HKD462.71	(214,340)	(214,340)	
At 31 March 2023	HKD185.27	24,954,830	HKD355.08	93,343,957	118,298,787	
Exercisable as at 31 March 2023	HKD185.27	24,845,455	HKD352.92	48,377,555	73,223,010	
At 1 January 2022	HKD191.64	35,146,117	HKD402.75	81,689,281	116,835,398	
Granted	_	-	HKD384.08	7,261,887	7,261,887	
Exercised	HKD154.09	(323,224)	HKD298.65	(513,526)	(836,750)	
Lapsed/forfeited/waived	HKD135.50	(19,476)	HKD588.10	(969,296)	(988,772)	
At 31 March 2022	HKD192.02	34,803,417	HKD399.75	87,468,346	122,271,763	
Exercisable as at 31 March 2022	HKD191.97	34,691,342	HKD371.92	33,338,126	68,029,468	

## Note:

As a result of the distribution in specie of Meituan Shares, pursuant to the scheme rules of the Post-IPO Option Scheme II and the Post-IPO Option Scheme IV, adjustments had been made to the exercise prices of the outstanding share options thereunder as at 5 January 2023, and were reflected in the average exercise prices of related outstanding share options listed above.

During the three months ended 31 March 2023, no options were granted to any executive director of the Company (three months ended 31 March 2022: Nil).

#### (b) Share award schemes

The Company has adopted two share award schemes which were administered by an independent trustee appointed by the Group, and remained valid as of 31 March 2023. The vesting period of the awarded shares is determined by the Board.

Movements in the number of awarded shares for the three months ended 31 March 2023 and 2022 are as follows:

	Unaudited Number of awarded shares Three months ended 31 March		
	2023	2022	
At beginning of period	123,861,178	121,314,396	
Granted (Note)	16,267,451	20,363,266	
Lapsed/forfeited	(2,050,561)	(1,501,942)	
Vested and transferred	(13,831,033)	(15,828,970)	
At end of period	124,247,035	124,346,750	
Vested but not transferred as at the end of period	23,677	19,210	

#### Note:

As a result of the distribution in specie of Meituan Shares, pursuant to the scheme rules of the 2013 Share Award Scheme and the 2019 Share Award Scheme, adjustments had been made to the number of shares subject to share awards which remained unvested as at 5 January 2023. The number of awarded shares granted during the three months ended 31 March 2023 included a total of 6,186,967 additional awarded shares which were awarded pursuant to such adjustments.

During the three months ended 31 March 2023, 74,542 awarded shares were granted to five independent non-executive directors of the Company (excluding the additional 2,600 awarded shares awarded pursuant to adjustments as a result of the distribution in specie of Meituan Shares) (three months ended 31 March 2022: 52,000 awarded shares were granted to four independent non-executive directors of the Company (excluding the additional 3,182 awarded shares awarded pursuant to adjustments as a result of the distribution in specie of Class A ordinary shares of JD.com, Inc.)).

## 14 Accounts payable

Accounts payable and their ageing analysis, based on invoice date, are as follows:

	Unaudited	Audited
	31 March	31 December
	2023	2022
	RMB'Million	RMB'Million
0 ~ 30 days	98,076	87,612
31 ~ 60 days	1,370	1,512
61 ~ 90 days	269	180
Over 90 days	2,602	3,077
	102,317	92,381

## 15 Borrowings

	Unaudited	Audited
	31 March	31 December
	2023	2022
	RMB'Million	RMB'Million
Included in non-current liabilities:		
Non-current portion of long-term USD bank borrowings,		
unsecured (a)	126,838	141,090
Non-current portion of long-term RMB bank borrowings,		
unsecured (a)	39,515	22,514
Non-current portion of long-term JPY bank borrowings,		
unsecured (a)	38	45
Non-current portion of long-term JPY bank borrowings,		
secured (a)	3	3
Non-current portion of long-term EUR bank borrowings,		
unsecured (a)	6	7
Non-current portion of long-term EUR bank borrowings,	0	0
secured (a)	8	9
	166,408	163,668
Included in current liabilities:		
RMB bank borrowings, unsecured (b)	8,441	5,981
Current portion of long-term USD bank borrowings,		
unsecured (a)	17,454	5,572
Current portion of long-term JPY bank borrowings,		
unsecured (a)	18	19
Current portion of long-term JPY bank borrowings,		
secured (a)	1	1
Current portion of long-term EUR bank borrowings,		
unsecured (a)	4	4
Current portion of long-term EUR bank borrowings,		
secured (a)	3	3
	25,921	11,580
	192,329	175,248

## Note:

(a) The aggregate principal amounts of long-term bank borrowings and applicable interest rates are as follows:

Unaudited		Audited	
31 M	31 March 2023		cember 2022
Amount	Interest rate	Amount	Interest rate
(Million)	(per annum)	(Million)	(per annum)
USD20,998	LIBOR + 0.80%	USD20,998	LIBOR + 0.80%
	~ 0.95%		~ 0.95%
-	_	USD60	1.41%
RMB39,515	2.45% ~ 4.80%	RMB22,514	$2.80\% \sim 4.80\%$
JPY1,118	$0.00\% \sim 1.86\%$	JPY1,250	$0.00\% \sim 1.86\%$
JPY33	TIBOR + 1.70%	JPY36	TIBOR + 1.70%
EUR3	$1.00\% \sim 2.54\%$	EUR3	$1.00\% \sim 2.54\%$
	31 M Amount (Million) USD20,998 - RMB39,515 JPY1,118 JPY33	31 March 2023 Amount Interest rate (Million) (per annum)  USD20,998 LIBOR + 0.80% ~ 0.95% ~  RMB39,515 2.45% ~ 4.80% JPY1,118 0.00% ~ 1.86% JPY33 TIBOR + 1.70%	31 March 2023 31 De  Amount Interest rate Amount (Million) (per annum) (Million)  USD20,998 LIBOR + 0.80% - 0.95% - USD60  RMB39,515 2.45% ~ 4.80%  JPY1,118 0.00% ~ 1.86% JPY33 TIBOR + 1.70% JPY36

The zero interest rate of JPY borrowings was due to the special interest exemption for COVID-19 by Tokyo Metropolitan Government.

(b) The aggregate principal amounts of short-term bank borrowings and applicable interest rates are as follows:

	Unaudited		A	Audited
	31 M	31 March 2023		cember 2022
	Amount (Million)	Interest rate (per annum)	Amount (Million)	Interest rate (per annum)
RMB bank borrowings	RMB8,457	1.50% ~ 4.80%	RMB6,007	1.50% ~ 4.80%

## 16 Notes payable

	Unaudited	Audited
	31 March	31 December
	2023	2022
	RMB'Million	RMB'Million
Included in non-current liabilities:		
Non-current portion of long-term USD notes payable	146,704	148,669
Included in current liabilities:		
Current portion of long-term USD notes payable		10,446
	146,704	159,115

Note:

The aggregate principal amounts of notes payable and applicable interest rates are as follows:

	Ţ	J <b>naudited</b>		Audited
	31 March 2023		31 December 2022	
	Amount	Interest rate	Amount	Interest rate
	(Million)	(per annum)	(Million)	(per annum)
USD notes payable	USD750	LIBOR + 0.910%	USD1,250	LIBOR + 0.605%
				~ 0.910%
USD notes payable	USD20,700	1.375% ~ 4.700%	USD21,700	1.375% ~ 4.700%

All of these notes payable issued by the Group were unsecured.

## 17 Subsequent events

There were no material subsequent events during the period from 1 April 2023 to the approval date of the Interim Financial Information.

## OTHER INFORMATION

## Purchase, Sale or Redemption of the Company's Listed Securities

During the three months ended 31 March 2023, the Company repurchased 12,473,100 shares on the Stock Exchange for an aggregate consideration of approximately HKD4,629 million before expenses. The repurchased shares were subsequently cancelled. The repurchase was effected by the Board for the enhancement of shareholder value in the long term. Details of the shares repurchased are as follows:

		Purchase of	consideration	
		per	share	
Month of purchase in	No. of			Aggregate
the three months ended	shares	Highest	Lowest	consideration
31 March 2023	purchased	price paid	price paid	paid
		HKD	HKD	HKD
January	7,853,100	384.80	329.00	2,873,963,975
March	4,620,000	393.80	362.80	1,755,093,825
Total	12,473,100		=	4,629,057,800

Save as disclosed above and in the "Financial Information" section, neither the Company nor any of its subsidiaries has purchased, sold or redeemed any of the Company's listed securities during the three months ended 31 March 2023.

## **Employee and Remuneration Policies**

As at 31 March 2023, the Group had 106,221 employees (31 March 2022: 116,213). The number of employees employed by the Group varies from time to time depending on needs and employees are remunerated based on industry practice.

The remuneration policy and package of the Group's employees are periodically reviewed. Apart from pension funds and in-house training programmes, discretionary bonuses, share awards and share options may be awarded to employees according to the assessment of individual performance.

The total remuneration cost incurred by the Group for the three months ended 31 March 2023 was RMB27,299 million (for the three months ended 31 March 2022: RMB29,229 million).

## **Audit Committee**

The Audit Committee, together with the Auditor, has reviewed the Group's unaudited Interim Financial Information for the three months ended 31 March 2023. The Audit Committee has also reviewed the accounting principles and practices adopted by the Group and discussed auditing, risk management, internal control and financial reporting matters.

## **Compliance with the Corporate Governance Code**

Save as disclosed in the corporate governance report in the 2022 annual report of the Company, none of the directors of the Company is aware of any information which would reasonably indicate that the Company has not complied with the code provisions as set out in the CG Code during the period from 1 January 2023 to 31 March 2023.

As to the deviation from code provisions B.2.2 (regarding the retirement and re-election of directors) and C.2.1 (regarding the segregation of the roles of chairman and chief executive) of the CG Code, the Board will continue to review the current structure from time to time and shall make necessary changes when appropriate and inform the shareholders accordingly.

## **APPRECIATION**

On behalf of the Board, I would like to express our sincere appreciation to all our staff and management team for their incredible dedication, integrity and commitment to the Group which enable us to strive through the ongoing challenges and deliver strong and sustainable performance. I would also like to express our heartfelt gratitude to all our shareholders and stakeholders for their unwavering support and trust.

We are confident that our solid commitment to innovation and excellence will ensure that we can continue to adhere to our belief in "Value for Users, Tech for Good" to create more value for our users, foster sustainable innovations and promote common prosperity initiatives.

By Order of the Board

Ma Huateng

Chairman

Hong Kong, 17 May 2023

As at the date of this announcement, the directors of the Company are:

Executive Directors:

Ma Huateng and Lau Chi Ping Martin;

Non-Executive Directors:

Jacobus Petrus (Koos) Bekker and Charles St Leger Searle; and

*Independent Non-Executive Directors:* 

Li Dong Sheng, Ian Charles Stone, Yang Siu Shun, Ke Yang and Zhang Xiulan.

This announcement contains forward-looking statements relating to the business outlook, estimates of financial performance, forecast business plans and growth strategies of the Group. These forward-looking statements are based on information currently available to the Group and are stated herein on the basis of the outlook at the time of this announcement. They are based on certain expectations, assumptions and premises, some of which are subjective or beyond our control. These forward-looking statements may prove to be incorrect and may not be realised in the future. Underlying these forward-looking statements are a lot of risks and uncertainties. In light of the risks and uncertainties, the inclusion of forward-looking statements in this announcement should not be regarded as representations by the Board or the Company that the plans and objectives will be achieved, and investors should not place undue reliance on such statements.

## **DEFINITION**

In this announcement, unless the context otherwise requires, the following expressions shall have the following meanings:

Term	Definition
"2013 Share Award Scheme"	the share award scheme adopted by the Company on 13 November 2013, as amended from time to time
"2019 Share Award Scheme"	the share award scheme adopted by the Company on 25 November 2019, as amended from time to time
"2023 AGM"	the annual general meeting of the Company to be held on 17 May 2023 or any adjournment thereof
"AI"	artificial intelligence
"Audit Committee"	the audit committee of the Company
"Auditor"	PricewaterhouseCoopers, the auditor of the Company
"Board"	the board of directors of the Company
"CG Code"	the corporate governance code as set out in Appendix 14 to the Listing Rules
"Company"	Tencent Holdings Limited, a limited liability company organised and existing under the laws of the Cayman Islands and the shares of which are listed on the Stock Exchange
"DAU"	daily active user accounts
"Distribution in Specie"	the distribution of a special interim dividend by the Company in the form of a distribution in specie of the Meituan Shares held by the Group to the qualifying shareholders in proportion to their respective shareholdings in the Company on the basis of an entitlement to 1 Class B ordinary share of Meituan for every 10 shares of the Company held by each qualifying shareholder as at the record date

"DnF" Dungeon and Fighter

"Domestic Games" for the purpose of preparing financial and operating

information, Domestic Games refers to our games business in the PRC, excluding Hong Kong, the Macao Special

Administrative Region and Taiwan, China

"EBITDA" earnings before interest, tax, depreciation and amortisation

"eCPM" effective cost per mille

"EPS" earnings per share

"EUR" the lawful currency of the European Union

"FinTech" financial technology

"FVOCI" financial assets at fair value through other comprehensive

income

"FVPL" financial assets at fair value through profit or loss

"Group" the Company and its subsidiaries

"HKD" the lawful currency of Hong Kong

"Hong Kong" the Hong Kong Special Administrative Region, the PRC

"IAS" International Accounting Standards

"IFRS" International Financial Reporting Standards

"Interim Financial the condensed consolidated interim financial information, comprising the consolidated statement of financial position

comprising the consolidated statement of financial position as at 31 March 2023, the consolidated income statement, the consolidated statement of comprehensive income, the consolidated statement of changes in equity and the consolidated statement of cash flows for the three months then ended, and notes, comprising material accounting

policy information and other explanatory information

"International Games" for the purpose of preparing financial and operating information,

International Games refers to our games business other than our

Domestic Games business

"IPO" initial public offering

"JPY" the lawful currency of Japan

"LIBOR" London InterBank Offered Rate

"Listing Rules" the Rules Governing the Listing of Securities on the Stock

Exchange

"MAU" monthly active user accounts

"Meituan" Meituan, a company controlled through weighted voting rights

and incorporated in the Cayman Islands with limited liability, whose Class B ordinary shares are listed on the Stock Exchange

"Meituan Shares" the Class B ordinary shares in the share capital of Meituan with

a par value of USD0.00001 each, held by the Group which are

to be distributed pursuant to the Distribution in Specie

"Miniclip" Miniclip Group SA, a limited liability company incorporated

in Switzerland

"Minor(s)" players who are aged under 18

"PC" personal computer

"Post-IPO Option the Post-IPO Share Option Scheme adopted by the Company

Scheme I" on 24 March 2004

"Post-IPO Option the Post-IPO Share Option Scheme adopted by the Company

Scheme II" on 16 May 2007

"Post-IPO Option the Post-IPO Share Option Scheme adopted by the Company

Scheme III" on 13 May 2009

"Post-IPO Option the Post-IPO Share Option Scheme adopted by the Company

Scheme IV" on 17 May 2017

"PRC" or "China" the People's Republic of China

"PRC CIT" PRC corporate income tax as defined in the "Corporate

Income Tax Law of the People's Republic of China"

"Pre-IPO Option the Pre-IPO Share Option Scheme adopted by the Company

Scheme" on 27 July 2001

"PUBG" PlayerUnknown's Battlegrounds

"R&D" research and development

"RMB" the lawful currency of the PRC

"ROI" return of investments for ad spend

"SSV & CPP" Sustainable Social Value and Common Prosperity Programme

"Stock Exchange" The Stock Exchange of Hong Kong Limited

"TIBOR" Tokyo InterBank Offered Rate

"United States" the United States of America

"USD" the lawful currency of the United States

"VAS" value-added services

## REGISTERED OFFICE OF THE ISSUER

## REGISTERED OFFICE OF THE GUARANTOR

## SG Issuer

16, Boulevard Royal L-2449 Luxembourg Luxembourg

## Société Générale

29, boulevard Haussmann 75009 Paris France

## **ISSUER'S AUDITORS**

## **GUARANTOR'S AUDITORS**

## Ernst & Young Société Anonyme

35E, avenue John F. Kennedy L-1855 Luxembourg Luxembourg

## Ernst & Young et Autres

Tour First TSA 14444 92037 Paris-La Défense Cedex France

## **Deloitte & Associés**

6, place de la Pyramide 92908 Paris-La Défense Cedex France

## **WARRANT AGENT**

## THE CENTRAL DEPOSITORY (PTE) LIMITED

11 North Buona Vista Drive #06-07 The Metropolis Tower 2 Singapore 138589

## **LEGAL ADVISERS TO THE ISSUER**

(as to Singapore law)

## **ALLEN & GLEDHILL LLP**

One Marina Boulevard #28-00 Singapore 018989